Data Center Bridging

IEEE 802 Tutorial 12<sup>th</sup> November 2007



### **Contributors and Supporters**

Hugh Barrass

Jan Bialkowski

- Bob Brunner
- Craig Carlson
- Mukund Chavan
- Rao Cherukuri
- Uri Cummings
- Norman Finn
- Anoop Ghanwani
- Mitchell Gusat
- Asif Hazarika

(Cisco) (Infinera) (Ericsson) (Qlogic) (Emulex) (Juniper Networks) (Fulcrum Micro) (Cisco) (Brocade) (IBM) (Fujitsu Microelectronics)

- Zhi Hern-Loh
- Mike Ko
- Menu Menuchehry
- Joe Pelissier
- Renato Recio
- Guenter Roeck
- Ravi Shenoy
- John Terry
- Pat Thaler
- Manoj Wadekar
- Fred Worley

(Fulcrum Micro) (IBM) (Marvell) (Cisco) (IBM) (Teak Technologies) (Emulex) (Brocade) (Broadcom) (Intel) (HP)

- Introduction: Pat Thaler
- Background: Manoj Wadekar
- Gap Analysis: Anoop Ghanwani
- Solution Framework: Hugh Barrass
- Potential Challenges and Solutions: Joe Pelissier
- 802.1 Architecture for DCB: Norm Finn
- Q&A

### Data Center Bridging Related Projects

### 802.1Qau Congestion Notification

In draft development

# 802.1Qaz Enhanced Transmission Selection

➢PAR submitted for IEEE 802 approval at this meeting

### Priority-Based Flow Control

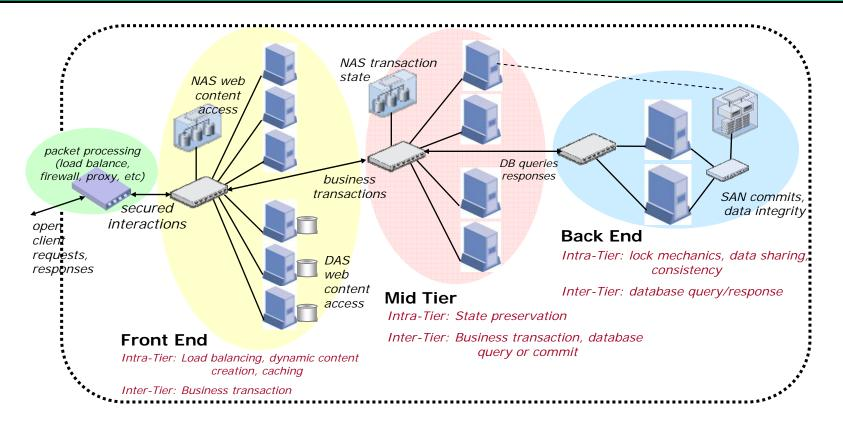
Congestion Management task group is developing a PAR

# Background: Data Center I/O Consolidation

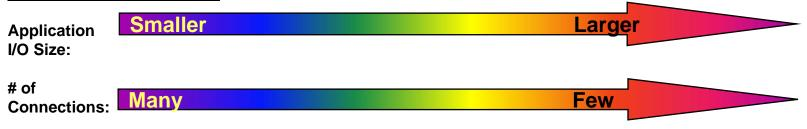
Manoj Wadekar



### Data Center Topology



#### **Networking Characteristics:**



**DCB Tutorial Nov 2007** 

### **Characteristics of Data Center Market Segments**

#### Internet Portal Data Centers

- Internet based services to consumers and businesses
- Concentrated industry, with small number of high growth customers

#### Enterprise Servers Data Centers

- Business workflow, Database, Web 2.0/SOA
- Large enterprise to medium Business

#### HPC and Analytics Data Centers

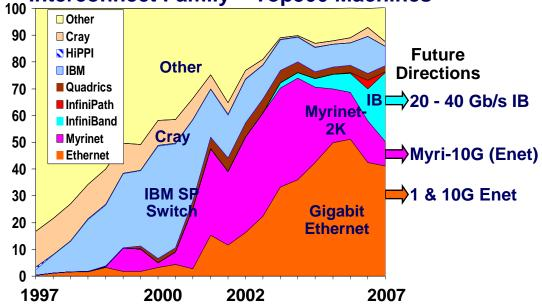
- Large 1000s node clusters for HPC (DOD, Seismic,...)
- Medium 100s node clusters for Analytics (e.g. FSIs ...)
- Complex scientific and technical

# Data Centers Today

Туре	Internet Portal Data Center	Enterprise Data Center	HPCC Data Center	
Character istics	<ul> <li>SW based enterprises, Non mission critical HW base</li> <li>10K to 100K servers</li> <li>Primary Needs:</li> <li>Low capital cost</li> <li>Reduced power and cooling</li> <li>Configuration solution flexibility</li> </ul>	<ul> <li>Large desktop client base</li> <li>100 to 10K servers</li> <li>Primary Needs:         <ul> <li>Robust RAS</li> <li>Security and QOS control</li> <li>Simplified management</li> </ul> </li> </ul>	<ul> <li>Non mission critical HW architecture</li> <li>100 to 10K servers</li> <li>Primary Needs:</li> <li>Low Latency</li> <li>High throughput</li> </ul>	
Topology examples	Presentation	n Logic Business Logic	Database	
<ul> <li>Fabric preference is</li> <li>Low Cost</li> <li>Standard high volume</li> </ul>		<ul> <li>Looks nice on the surface, but</li> <li>Lots of cables (cost and power) underneath</li> </ul>		
	DCR Tutorial New 2007			

**DCB Tutorial Nov 2007** 

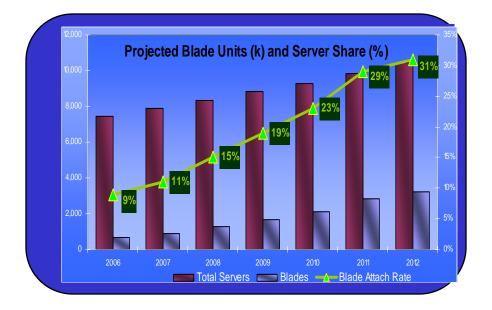
#### HPC Cluster Network Market Overview - Interconnects in Top 500

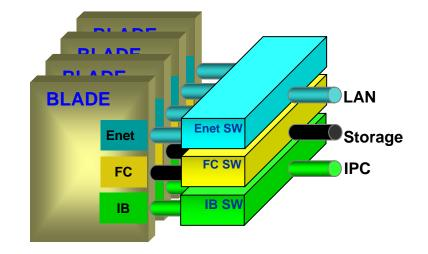


#### Interconnect Family – Top500 Machines

- Standard networks Ethernet & Infiniband (IB) replacing proprietary networks:
  - IB leading in aggregate performance
  - Ethernet dominates in volume
- Adoption of 10 Gbps Ethernet in the HPC market will likely be fueled by:
  - 10 Gbps NICs on the motherboard, 10 GBASE-T/10GBASE-KR
  - Storage convergence over Ethernet (iSCSI, FCoE)
- There will always be need for special solution for high end (E.g. IB, Myrinet)
   But 10 GigE will also play a role in the HPC market in the future
- Challenges: Need Ethernet enhancements IB claims better technology
  - > Low Latency, traffic differentiation, "no-drop" fabric, multi-path, bi-sectional bandwidth

### Data Center: Blade Servers





- Blade Servers are gaining momentum in market
- Second Generation Blade Servers in market
- Provides server, cable consolidation
- Ethernet default fabric
- Optional fabrics for SAN and HPC

- <u>Challenges</u>: IO Consolidation is strong requirement for Blade Servers:
  - > Multiple fabrics, mezzanine cards,
  - Power/thermal envelope,
  - Management complexity
  - Backplane complexity

REF: Total Servers: Worldwide and Regional Server 2007-2012 Forecast, April, 2007, IDC Blade Servers: Worldwide and US Blade Server 2006-2010 Forecast, Oct'06, IDC

### Data Center: Storage Trends

#### Lot of people using SAN:

- Networked Storage growing 60% year
- FC is incumbent and growing: Entrenched enterprise customers
- iSCSI is taking off...: SMB and Greenfield deployment - choice driven by targets

#### Storage convergence over Ethernet:

- ISCSI for new SAN installations
- FC tunneled over Ethernet (FCoE) for expanding FC SAN installation



IDC Storage and FC HBA analyst reports, 2006

#### **Challenges:**

- Too many ports, fabrics, cables, power/thermal
- Need to address FC as well as iSCSI

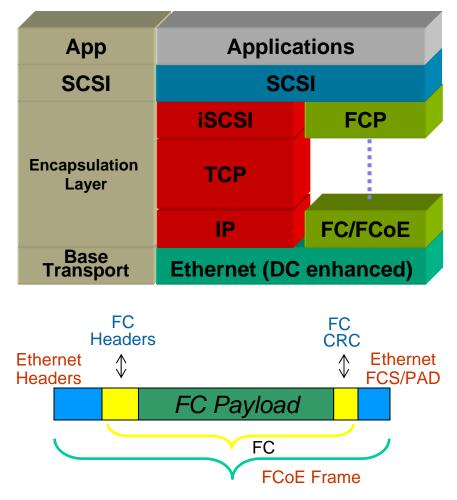
### **SAN Protocols**

#### FCoE:

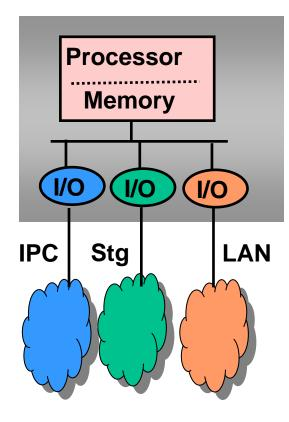
- FC Tunneled through Ethernet
- Addresses customer investment in legacy FC storage
- Expects FC equivalent no-drop behavior in underlying Ethernet interconnect
- Needs Ethernet enhancements for link convergence and "no-drop" performance

### • <u>iSCSI</u>:

- SCSI over TCP/IP that provides reliability
- High speed protocol acceleration solutions benefit from reduced packet drops



#### Fabric convergence needs:



### Traffic Differentiation:

LAN, SAN, IPC traffic needs differentiation in converged fabric

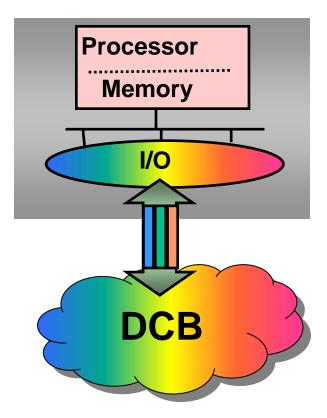
### Lossless Fabric:

- FC does not have transport layer retransmissions are at SCSI!
- iSCSI acceleration may benefit from lossless fabric too

### Seamless deployment:

- Backward compatibilityPlug and play
- Ethernet needs these enhancements to be true converged fabric for Data Center

### **Data Center Bridging**



### What is DCB?

- Data Center Bridging provides Ethernet enhancements for Data Center needs (Storage, IPC, Blade Servers etc.)
- Enhancements apply to bridges as well as end stations

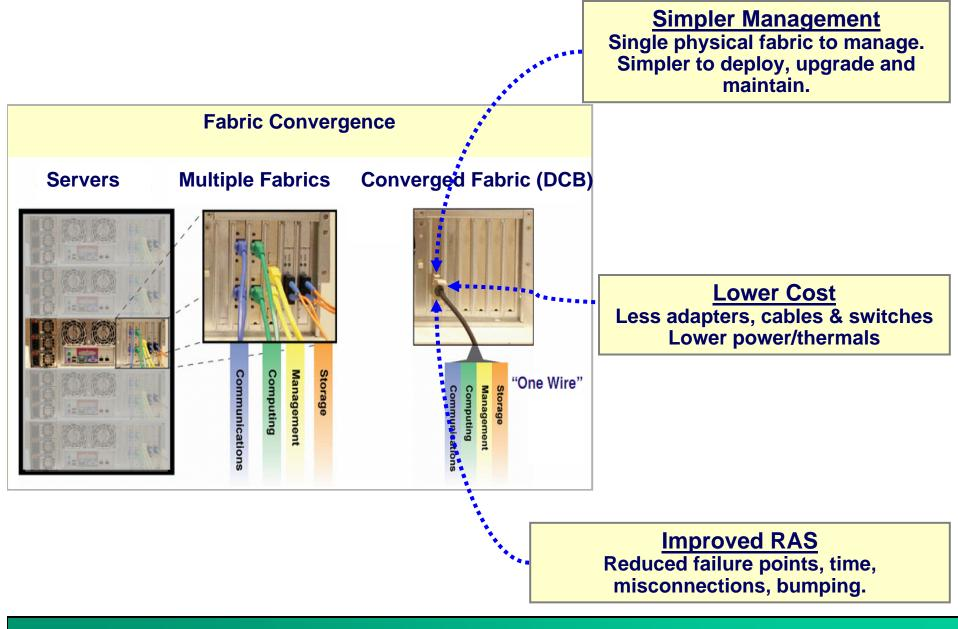
### Why DCB?

- DC market demands converged fabric
- Ethernet needs enhancements to be successful converged fabric of choice

### Scope of DCB:

Should provide convergence capabilities for Data Center – short range networks

### Data Center Bridging $\rightarrow$ Value Proposition



**DCB Tutorial Nov 2007** 

### Comparison of convergence levels

	No convergence (dedicated)	Converged Fabric Management	DCB
	Cluster Network Chip PCle System	Cluster Network Chip PCle System	Memory uP Chip PCle Link
Number of Fabric Types	2-3	1	1
IO interference	Νο	No	Yes
Technologies Managed	3	1 to 2	1 to 2
HW cost	3x adapters	3x adapters	1x adapter
RAS	More HW	More HW	Least HW
Cable mess	3-4x	3-4x	1x

# **DCB provides IO Consolidation:**


Lower CapEx, Lower OpEx, Unified management

# **Needs standards-based Ethernet enhancements:**

- Need to support multiple traffic types and provide traffic differentiation
- "No-drop" option for DC applications
- Deterministic network behavior for IPC
- Does not disrupt existing infrastructure
  - Should allow "plug-and-play" for enhanced devices
  - Maintain backward compatibility for legacy devices

# Gap Analysis: Data Center Current Infrastructure

Anoop Ghanwani



Data Center Bridging (DCB) requirements

• What do 802.1 and 802.3 already provide?

What can be done to make bridges more suited for the data center?

#### **Recap of DCB Requirements**

#### Single physical infrastructure for different traffic types

#### Traffic in existing bridged LANs

Tolerant to loss – apps that care about loss use TCP
 QoS achieved by using traffic classes; e.g. voice vs data traffic

#### Data center traffic has different needs

Some apps expect lossless transport; e.g. FCoE
 This requirement cannot be satisfactorily met by existing standards

#### Building a converged network

> Multiple apps with different requirements; e.g.

- Voice (loss- & delay-sensitive)
- Storage (lossless, delay-sensitive)
- Email (loss-tolerant)

>Assign each app type to a traffic class

Satisfy the loss/delay/BW requirements for each traffic class

### Relevant 802.1/802.3 Standards

### For traffic isolation and bandwidth sharing

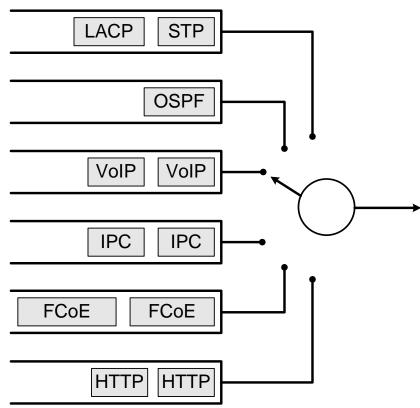
- Expedited traffic forwarding 802.1p/Q
  - 8 traffic classes
  - Default transmission selection mechanism is strict priority
     Others are permitted but not specified
  - Works well in for traffic in existing LANs
     Control > Voice > Data

### For achieving lossless behavior

Congestion Notification - P802.1Qau [in progress]
 Goal is to reduce loss due to congestion in the data center
 Works end to end – both ends must be within the L2 network

- Needed for apps that run directly over L2 with no native congestion control
- ► PAUSE 802.3x
  - On/off flow control
  - •Operates at the link level

# Can we build a converged data center network using existing standards?

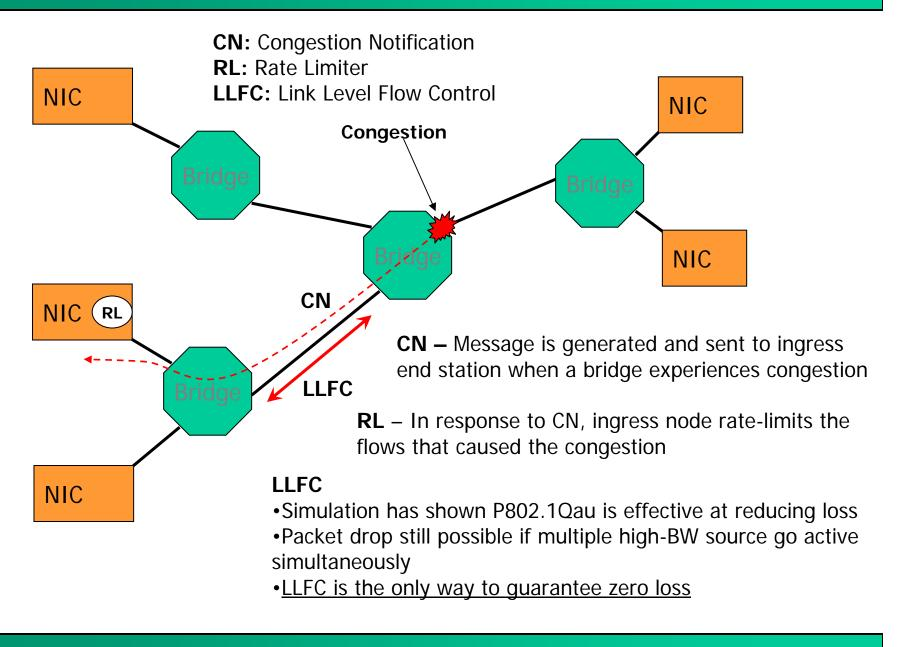


- 802.1p/Q's strict priority is inadequate
  - Potential starvation of lower priorities
     No min BW guarantee or max BW limit
  - Operator cannot manage bandwidth
    - 1/3 for storage, 1/10 for voice, etc.

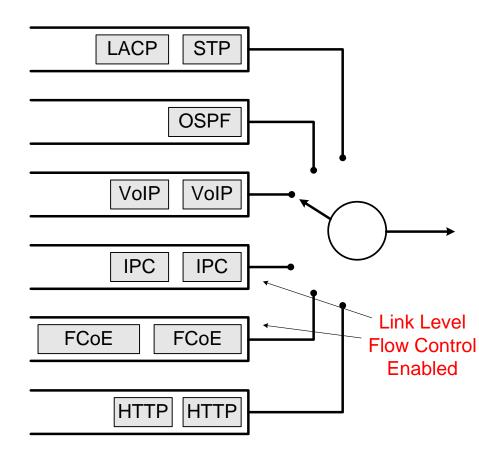
#### Transmission selection requirements

- Allow for minimal interference between traffic classes
  - Congestion-managed traffic will back off during congestion
  - Should not result in non-congestionmanaged traffic grabbing all the BW
- Ideally, a "virtual pipe" for each class
- Benefits regular LAN traffic as well
   Many proprietary implementations exist
- Need a standardized behavior with a common management framework

### Achieving Lossless Transport Using P802.1Qau and 802.3x



### More on Link Level Flow Control Using 802.3x



- 802.3x is an on/off mechanism
   All traffic stops during the "off" phase
- 802.3x does not benefit some traffic
   Tolerant to loss; e.g. data over TCP
   Low BW, high priority ensure loss is relatively rare; e.g. voice
- 802.3x may be detrimental in some cases
  - Control traffic; e.g. LACP & STP BPDUs
  - Increases latency for interactive traffic
- As a result most folks turn 802.3x off
- Need priority-based link level flow control
  - Should only affect traffic that needs it
  - Ability to enable it per priority
  - Not simply 8 x 802.3x PAUSE!
  - Provides a complete solution when used together with P802.1Qau

The goal of DCB is to facilitate convergence in the data center
 Apps with differing requirements on a single infrastructure

Need improvements to existing standards to be successful


- Flexible, standards-based transmission selection
- End to end congestion management
- Enhanced link level flow control

Networks may contain DCB- and non-DCB-capable devices
 Discovery/management framework for DCB-specific features

The technology exists in many implementations today
 Standardization will promote interoperability and lower costs

# Solution Framework: Data Center Bridging

Hugh Barrass



### Data Center Bridging Framework

- Solution must be bounded
  - No "leakage" to legacy or non-DCB systems
  - Can optimize behavior at "edges"
- Aim for "no drop" ideal
  - Using reasonable architectures
  - No congestion spreading, or latency inflation

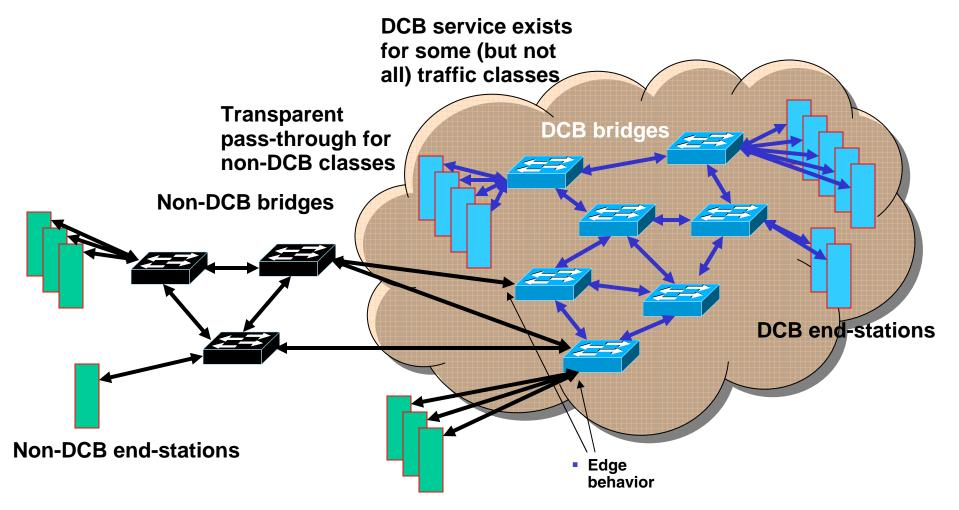
(Covered in 802.1Qau)

(in discussion)

- Relies on congestion notification with flow control backup
  - Two pronged attack required for corner cases
- Support for multiple service architectures (PAR under consideration)
  - Priority queuing with transmission selection
    - (Covered in 802.1Qau and extensions)
- Discovery & capability exchange
  - Forms & defines the cloud; services supported
  - Management views & control

### DCB cloud

### DCB devices in cloud, edge behavior



# Introduction of DCB devices in key parts of network offers significant advantages

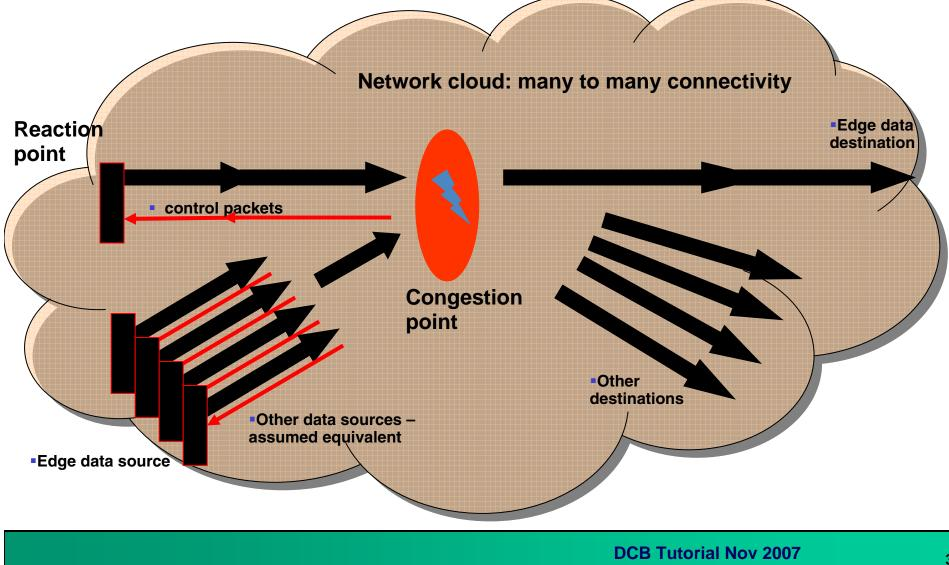
DCB cloud is formed, only DCB devices allowed inside
 Function using LLDP defines cloud and operating parameters

If source, destination & path all use DCB then optimal behavior

At edge of cloud, edge devices restrict access to CM classes
 DCB specific packets do not "leak out"

Optimal performance for small, high b/w networks
 E.g. datacenter core

# 1 congestion point, 1 reaction point considered

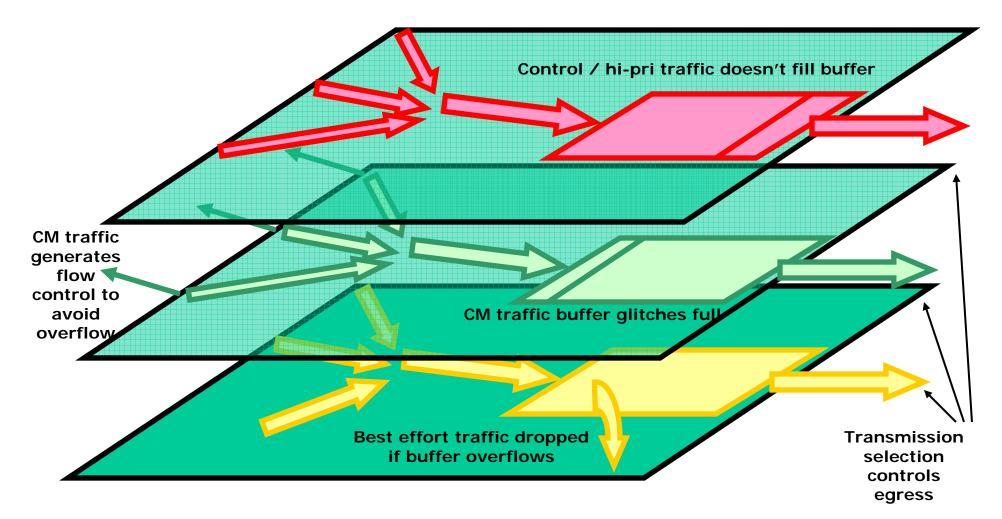


# **Operation of congestion management**

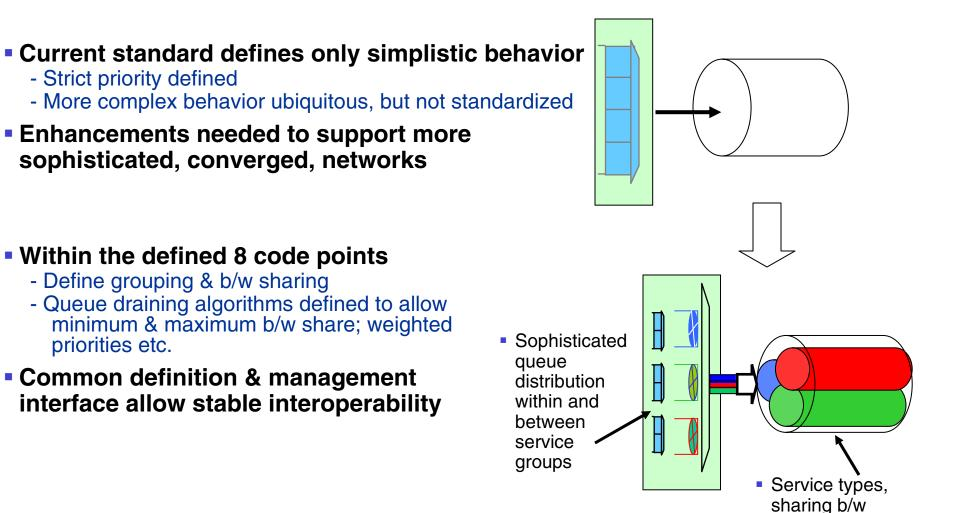
- CM is an end-to-end function
  - Data from multiple sources hits a choke point
  - Congestion is detected, ingress rate is slowed
  - Control loop matches net ingress rate to choke point
- Simple cases 2 or more similar ingress devices; 1 choke point
  - Each end device gets 1/N b/w
  - Minimal buffer use at choke point
- More complex cases with asymmetric sources, multi-choke etc.
   CM is always better than no CM!
- Corner cases still cause problems particularly for buffering
  - b/w spikes overfill buffers before CM can take control
  - Requires secondary mechanism for safety net

### Priority based flow control

In corner cases, and edge conditions, CM cannot react quickly enough to prevent queue overflow.
 For certain traffic types the packet loss is unacceptable.



### Multiple service architectures using 802.1p



### Congestion Management

- Persistent Congestion: 802.1Qau (approved TF)
- Transient Congestion: Priority based Flow Control (under discussion)

# Traffic Differentiation

Enhanced Transmission Selection: 802.1Qaz (proposed PAR)

# Discovery and Capability Exchange


- Covered for 802.1Qau
- Additional enhancements may be needed for other DCB projects

#### In summary

- Complete datacenter solution needs whole framework
  - Components rely on each other
  - Utility is maximized only when all are available
- Fully functional Data Center Bridging solves the problem
  - Allows convergence of datacenter network
  - Currently discrete networks per function
  - Eliminates niche application networks
- High bandwidth, low latency, "no drop" network...
- alongside scalability & simplicity of 802.1 bridging
  - Supports rapid growth to meet datacenter demands
  - Net benefits for users and producers

# Challenges and Solutions: DCB

Joe Pelissier



# Congestion Spreading:

Priority based Flow Control causes congestion spreading, throughput melt-down

# Deadlocks:

Link level Flow Control can lead to deadlocks

# DCB not required for all applications/products

DCB functionality applicable to DC networks, but..

May become unnecessary burden for some products

# Compatibility with existing devices

Data Centers contain applications that tolerate "drop"

Legacy devices and DCB devices interoperability challenges

#### Requirements of a "Lossless" Fabric

- Many IPC and storage protocols do not provide for low-level recovery of lost frames
  - > Done by higher level protocol (e.g. class driver or application)
  - Recovery in certain cases requires 100's to 1000's of ms
- Excessive loss (e.g. loss due to congestion vs. bit errors) may result in link resets, redundant fabric failovers, and severe application disruption
- These protocols therefore require (and currently operate over) a flow control method to be enabled
  - With 802.3x PAUSE, this implies a separate fabric for these protocols
    - Since traditional LAN/WAN traffic is best served without PAUSE
  - These protocols are not "broken"
    - They are optimized for layer 2 data center environments
      - Such as those envisioned for DCB
    - Maintaining this optimization is critical for broad market adoption

#### Frame Loss Rate is not the Issue

#### •Many IPC and storage protocols are not "congestion aware"

#### Do not expect frame loss due to congestion

- Potential for congestion caused frame loss highly application sensitive
- Traffic may be very bursty very real potential for fame loss
- Do not respond appropriately
  - Huge retransmission attempts
  - Congestion collapse

### Storage and IPC applications can tolerate low frame loss rates

Bit errors do occur

Frame loss due to congestion requires different behavior compared to frame loss due to bit errors

Back-off, slow restart, etc. to avoid congestion collapse

### **Congestion Notification and Frame Loss**

- Tremendous effort has been expended in developing a congestion notification scheme for Bridged LANs
  - Simulation efforts indicate that these schemes are likely to dramatically reduce frame loss
  - >However, frame loss not sufficiently eliminated
    - Especially under transitory congestion events and in topologies that one would reasonably expect for storage and IPC traffic

 Congestion Notification does reduce the congestion spreading side effect of flow control

- Therefore a supplemental flow control mechanism that prevents frame loss is viewed as a requirement for successful deployment of storage and IPC protocols over Bridged LANs
  - These protocols operate over a small portion of the network
  - (i.e. the portion to be supported by DCB).
  - A simple method is sufficient

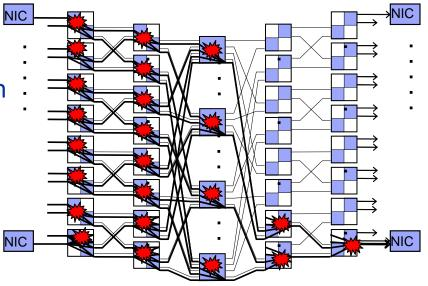
### **Congestion Spreading**

 Multiple hops in a flow controlled network can cause congestion that spreads throughout the network

► Major issue with 802.3x PAUSE

#### Effects mitigated by:

- Limited to flow controlled DCB region of network
- Limited to traffic that traditionally operates over flow controlled networks
  - E.g. IPC and storage
- Isolated from and independent of traffic that is prone to negative impacts of congestion spreading
  - Priority Based Flow Control
    - (and selective transmission) create "virtual pipes" on the link
      - •Flow control is enabled (or not) on each "pipe" as appropriate for the traffic type



### Deadlock (1)

 Flow control in conjunction with MSTP or SPB can cause deadlock

See "Requirements Discussion of Link Level-Flow Control for Next Generation Ethernet" by Gusat et al, January '07 (au-ZRL-Ethernet-LL-FCrequirements-r03)

#### To create deadlock, all of the following conditions must occur:

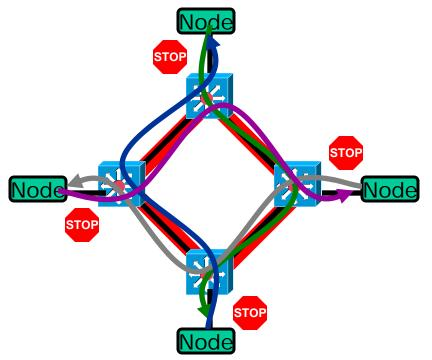
- > A cyclic flow control dependency exists
- Traffic flows across all corners of the cycle
- Sufficient congestion occurs on all links in the cycle simultaneously such that each bridge is unable to permit more frames to flow
- At this point, all traffic on the affected links halts

until frames age out

Generally after one second

 Feeder links also experience severe congestion and probable halt to traffic flow

A form of congestion spreading



#### Deadlock (2)

#### However:

- > The probability of an actual deadlock is very small
- Deadlock recovers due to frame discard mandated by existing Maximum Bridge Transit Delay (clause 7.7.3 in IEEE Std 802.1D™-2004)

### Low Deadlock Probability:

- Congestion Notification renders sufficient congestion at all necessary points in the network highly unlikely
- Many Data Center topologies (e.g. Córe / Edge or fat tree) do not contain cyclic flow control dependencies
- >MSTP or SPB routing may be configured to eliminate deadlock
  - Edges would not be routed as an intermediate hop between core bridges
- Traffic flow frequently is such that deadlock cannot occur
  - E.g. storage traffic generally travels between storage arrays and servers
  - Insufficient traffic passes through certain "corners" of the loop to create deadlock

#### Deadlock (3)

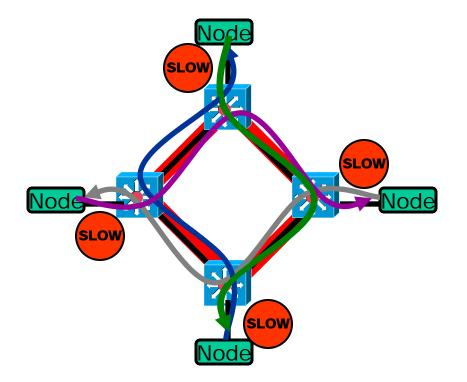
#### The previous assumptions are not without demonstration

IPC and storage networks are widely deployed in mission critical environments:

> Most of these networks are flow controlled

# What happens if a deadlock does occur?

- Traffic not associated with the class (i.e. different priority level) is unaffected
- Normal bridge fame lifetime enforcement frees the deadlock
  - Congestion Notification kicks in to prevent reoccurrence



#### Summary

#### Congestion Spreading:

Two-pronged solution: End-to-end congestion management using 802.1Qau and Priority based Flow Control

802.1Qau reduces both congestion spreading and packet drop
Priority based Flow Control provides "no-drop" where required

#### Deadlocks:

- Deadlock had been shown to be a rare event in existing flow controlled networks
- Addition of Congestion Notification further reduces occurrence

Normal Ethernet mechanisms resolve the deadlock

Non flow controlled traffic classes unaffected

#### CM not required for all applications/products


- Work related to Data Center should be identified as Data Center Bridging (following "Provider Bridging", "AV Bridging")
- Provides clear message about usage model

#### Compatibility with existing devices

Capability Exchange protocol and MIBs will be provided for backward compatibility

# 802.1 Architecture for DCB

Norm Finn



# **Subclause 8.6 The Forwarding Process**

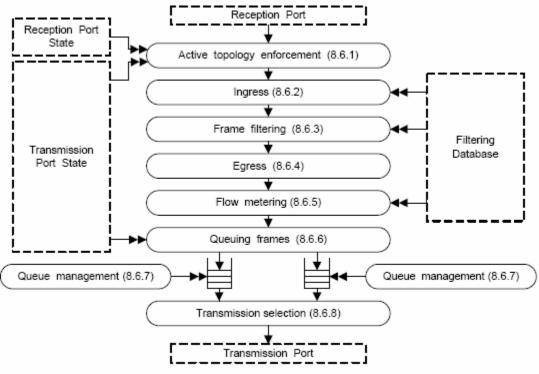
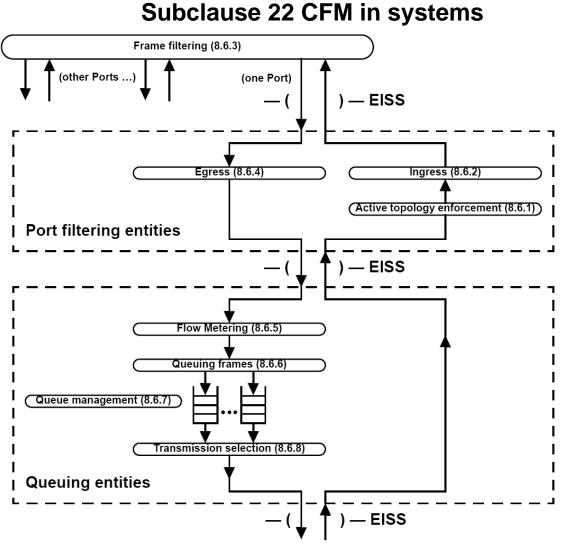


Figure 8-9—Forwarding Process functions

#### IEEE Std. 802.1ag-2007



#### Figure 22-2—Alternate view of Forwarding process

#### IEEE Std. 802.1ag-2007

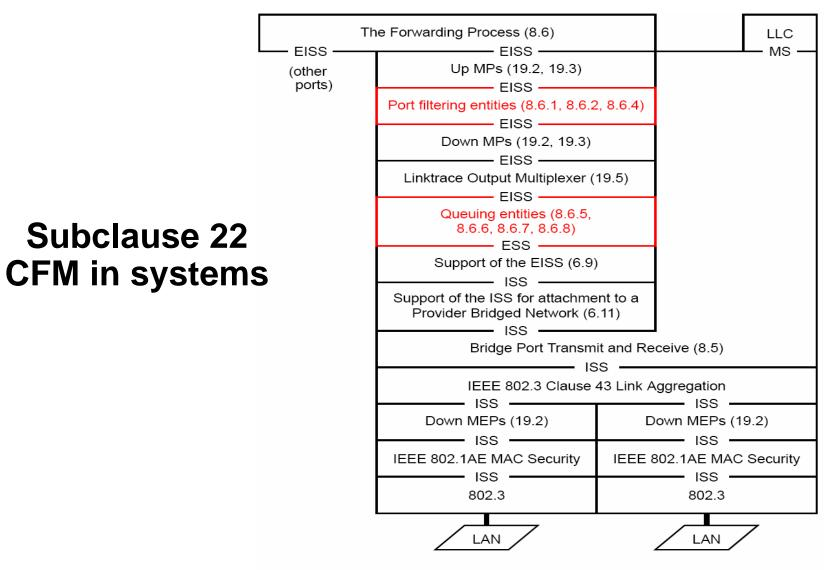


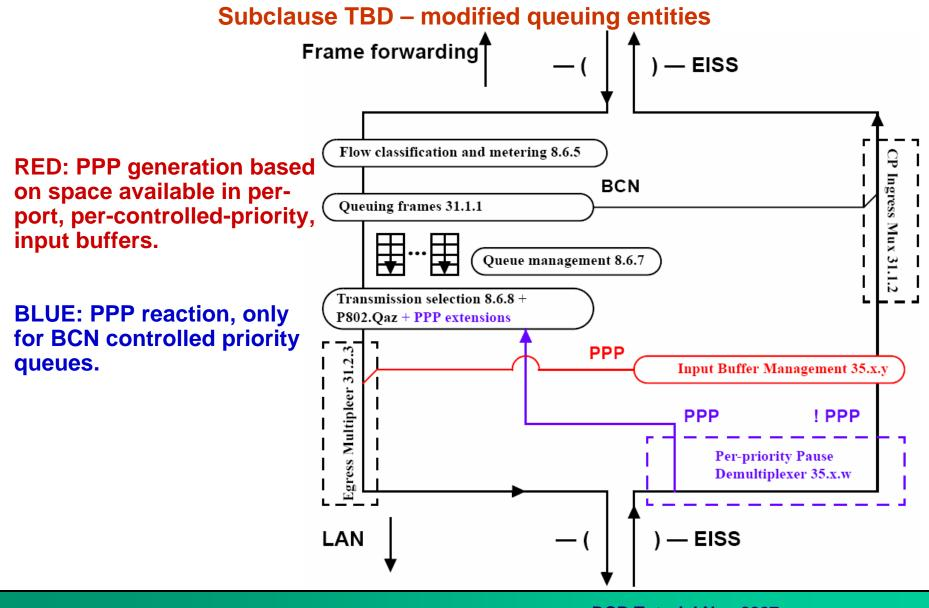
Figure 22-8—Maintenance Point placement relative to other standards

#### IEEE P802.1au/Draft 0.4: Bridges

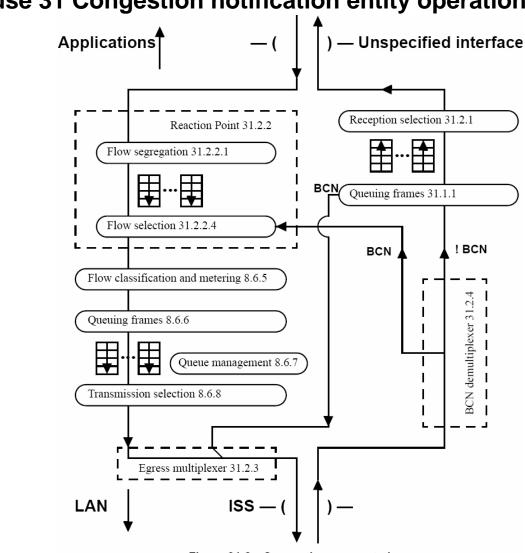
# Subclause 31 Congestion notification entity operation Frame forwarding - EISS Flow classification and metering 8.6.5 CP Ingress Multiplexer, 31.1 BCN Queuing frames 31.1.1 Queue management 8.6.7 Transmission selection 8.6.8 - EISS LAN

Figure 31-1—A Congestion Point in a Bridge Port

#### Proposed extension for PPP in Bridges



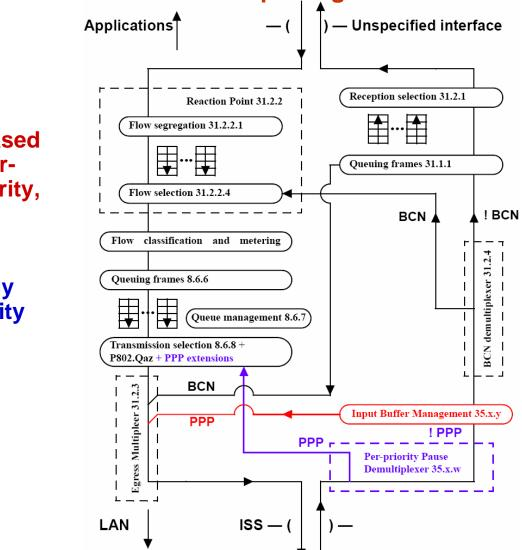
#### IEEE P802.1au/Draft 0.4: Stations



#### Subclause 31 Congestion notification entity operation




#### Proposed extension for PPP in Stations



#### Subclause TBD – modified queuing entities

RED: PPP generation based on space available in perport, per-controlled-priority, input buffers.

**BLUE: PPP reaction, only for BCN controlled priority queues.** 



# Thank You!



# 802.1Qau Congestion Notification

In draft development

# 802.1Qaz Enhanced Transmission Selection

➢PAR submitted for IEEE 802 approval at this meeting

# Priority-Based Flow Control

Congestion Management task group is developing a PAR