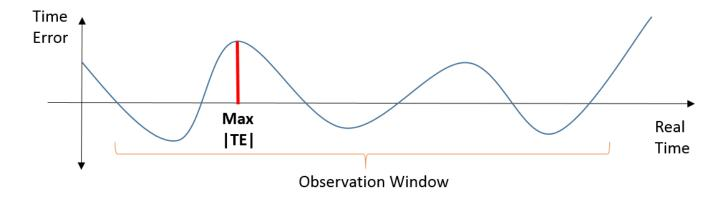
## Measuring recovered clock quality



Bogdan Tenea, 7/18/2016



**Objective** – measure the maximum absolute error from a reference, within an observation window

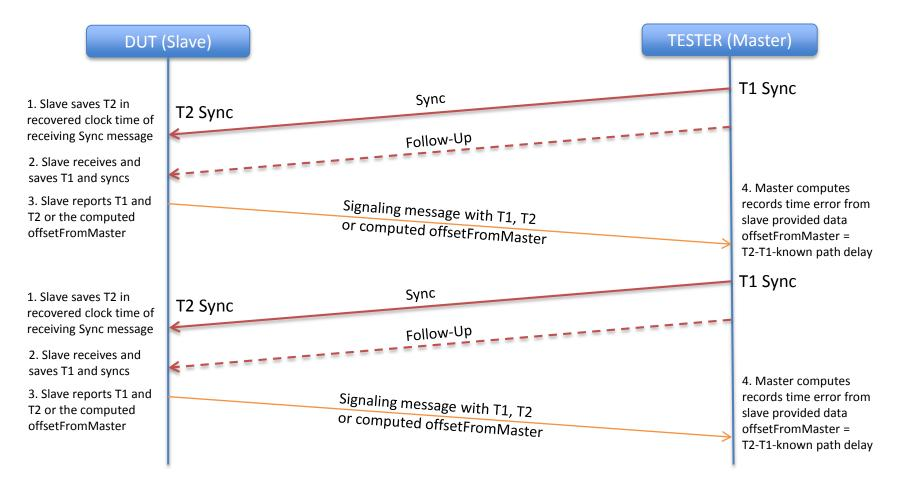
# Problem definition – some gPTP devices don't have a 1PPS output (traditional way to measure time error), but the requirement to validate clock phase & frequency accuracy remains

Discussion on how to solve this started in AVnu, moved to 802.1AS group, and then to 1588 Based on this, 1588-rev is defining two methods of measuring the time error:

- 1) Ingress method relies on Slave clock to report the time error it is experiencing
- 2) Egress method a Tester directly connected evaluates the time error of the Slave



#### Ingress method



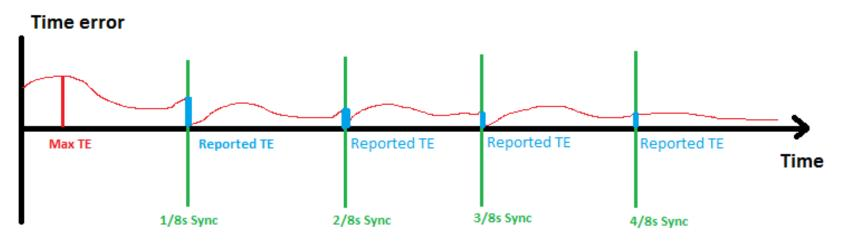
**Ingress method relies on Slave to declare it's error at the moment of receiving a Sync message** (Example: *"When you sent me the last Sync message, my recovered clock when receiving it was X"*) Two flavors defined in 1588, one that reports error, and one that reports T1 and T2 – **same principle!**  Advantages of Ingress method:

- Reporting of can be done in-band with 1588 proposed TLVs attached on signaling message or simply locally logged/stored to be accessed remotely through YANG (ideal for live deployments)
- Does not require any extra capability on the Slave except sending TLV/storing the data

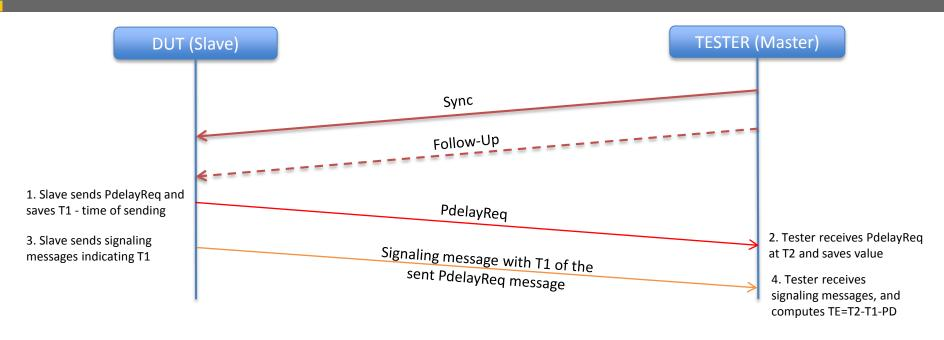
Shortcomings of Ingress method:

- Sampling of time error is dependent on the timing of incoming Sync messages It might not reflect the actual maximum time error between two incoming Sync messages
- The Slave can report a value that is not the actual one This could be due to a fixed phase offset, coding error, or due to intentionally returning values that make the device seem better (very hard to detect, example in backup slides)

=> the Ingress method is not adequate for certification testing



#### Egress method



#### Egress method - Slave reports it's recovered time at moment when an event message is sent

(Example: "Slave: the last PdelayReq I sent was at global gPTP time X as per my recovered clock")

Advantages of Egress method:

- Tester evaluates the error, it does not rely on the Slave to report it
- Reporting of can be done in-band with 1588 proposed TLVs attached on signaling message
- Time of reporting is decoupled from the receive time of the incoming Sync messages

Shortcomings of Egress method:

Complicated to use in deployed networks – needs support from directly connected Master of DUT

1588 defined both because they are both needed

- Egress provides the right amount of visibility to be used for certification testing purposes
- Ingress can be used for post-deployment testing, if the ingress measurement method has been verified during certification against the Egress method

If we try to use only one of the methods then either:

- We may lower interoperability (as some devices may not actually sync the clock correctly)
- We may make it hard/impossible to do post-deployment testing

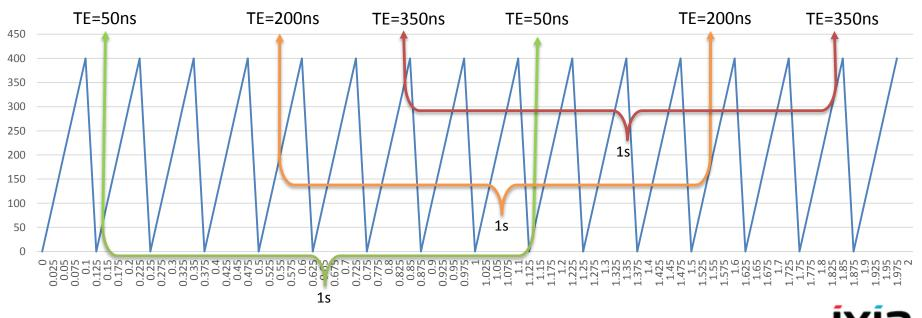
We have received requirements for both lab testing / certification and post-deployment validation from different industry groups industry groups (automotive, ProAV and industrial)

#### We believe that achieving both is important

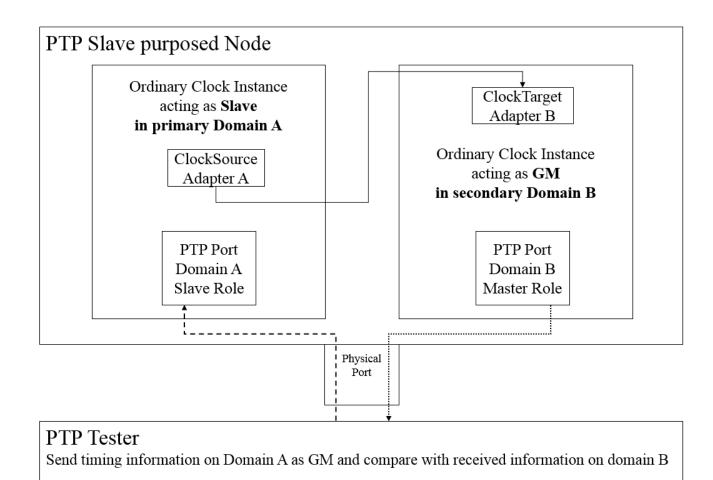
For gPTP common sense is that reporting would be based on the sent PdelayReq event messages. If PdelayReq messages are timed immediately or close to receiving a Sync message (when correction of the clock is made), they might not reveal the actual time error the device is experiencing.

- 1. Consider a Slave clock drifting 400ns between each 2 Sync messages (125ms interval)
- 2. AND not properly implementing syntonization (algorithm or rate ratio calculus)
- 3. The time error function looks similar to a saw (resets to ~0 at each Sync received)
- 4. If event PdelayReq is sent close after Sync is received measured error is lower than one
- 5. Because PdelayReq interval is a multiple of the Sync interval, this would happen at every time

#### Not just theory, this was experienced with real devices in lab testing !

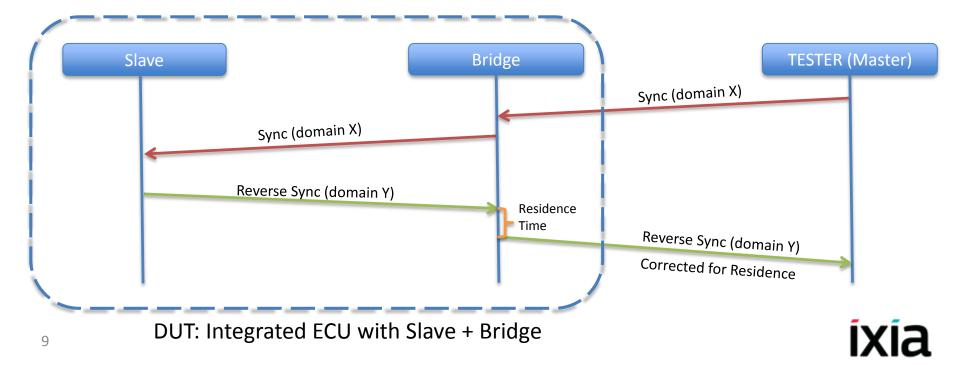


Use other DUT generated egress message that can be timed totally independent from the gPTP instance we are trying characterize => use a second gPTP instance within the same PTP node that outputs the recovered clock of the first instance, with flexible message timing (does not need the full instance, may skip BMCA and just send Sync/FollowUp)



ixia

- On integrated devices such as automotive ECUs that have an integrated Slave + Bridge, there is no observability of the Slave Pdelay mechanism (use-cases of this seen also in ProAV)
- Using Sync messages as Egress, the Bridge can correct for the "residence time" of the Reverse Sync the same way as they would normally do for the standard gPTP instance
  - <sup>-</sup> Bridge would just forward the Reverse Sync on it's Master port where the Tester is
  - This is effectively running a subset of gPTP-rev, and using one domain for Synchronization, and a different domain to do the recovered clock measurement
  - Uses the same principle that will probably be used in gPTP-rev for cases in which the Relay would be the one doing the merging of timing information for resource constrained Salves
- If proper time is set in Reverse Sync preciseOriginTimestamp there is no need for additional egress TLV
- Implementation is straight forward can be done from existing "Send Sync" code



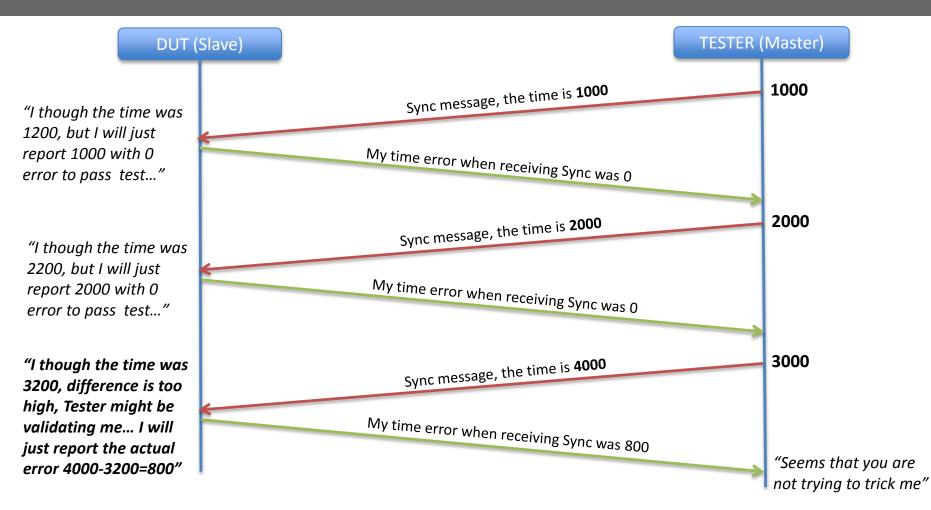
# Add the following example Section 7.2

"A PTP node that has two Ordinary Clock gPTP Instances, in a design that has timing information coming from the ClockSource of one domain to the ClockTarget of another domain, the later will output the recovered clock quality. If the PTP Node is connected to a tester device that can compare timing information sent by itself on primary domain A to the timing information received back on secondary domain B, the same tester can sample the time error of the recovered clock of the Slave Instance in domain A. The GM Instance used for regenerating that recovered clock need not have a full Instance implementation – for example BMCA could be disabled and the role could be set static. If the GM Instance always outputs the PTP Clock of the domain A, even when not locked, holdover behavior could be tested. The timing and rate of Sync messages of the GM instance can be adjusted to improve the sampling as per application dependent needs. The GM Instance can be disabled when not used in a test bench environment."

Detailed specification will be defined by interested industry alliances.

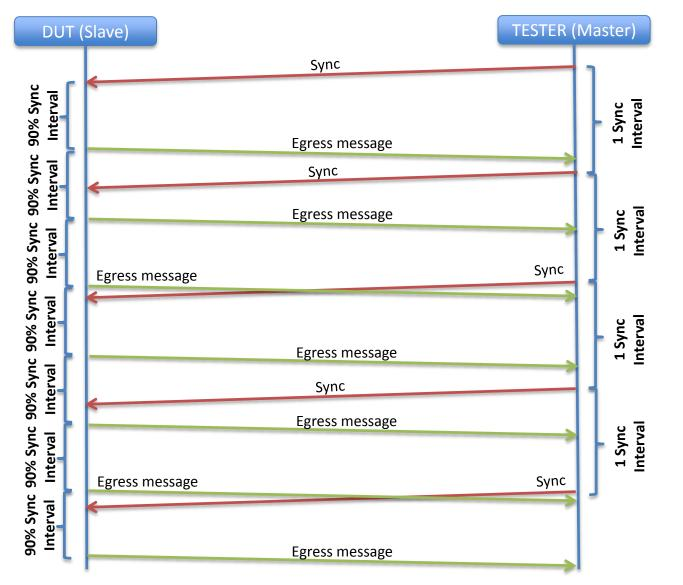


### Example of Slave reporting an invalid time error with Ingress method



An ill intended Slave can report a smaller than actual time error (potentially even 0 just by echoing back T1) when it detects it is off by not too much, and report a big time error when the Tester tries to check it reporting correctly. Example – slave is synchronizing with 200ns time error, higher than the 80ns required for gPTP certification (perhaps due to timestamping granularity). It can report to have an error of 80ns for usual cases, and detect when a tester is trying to validate it is reporting correctly report the actual one – hard to detect if tricking tester!

Need a method to vary the timing of the message that generates the measurement, without affecting when the PdelayReq message is sent (that would modify gPTP internal behavior)



13