## 60802 Time Sync – Sync Message Clashes Potential & Implications

David McCall – Intel Corporation

Version 1

March 2024

#### References

1 – David McCall "<u>60802 Time Sync – RR & NRR Drift Tracking and</u> <u>Compensation – Implications Version 2</u>", IEC/IEEE 60802 contribution, June 2023

[2] – Geoff Garner, "<u>Further 60802 Error Generation Time Series</u> <u>Simulation Results Version 2</u>", contribution to IEC/IEEE 60802 13<sup>th</sup> March 2024

## Background

- [1] raised the possibility that Sync messages could "clash", i.e. variable Residence Times means that, over long chains of devices, some Sync intervals could shrink to the point where their processing overlaps.
- It was said at the time that some simulations to investigation into whether this is a real risk or only a theoretical one (for 60802's goal of 100 network hops). Also some analysis of what effect this might have on performance (e.g. calculation of NRR, because 60802 uses Sync messages – with the Drift Tracking TLV – to calculate NRR).
- This was low-priority as a cursory analysis indicated that the risk of any bad effects was low, but it remained an open item.
- This presentation is intended to close the topic.

#### Contents

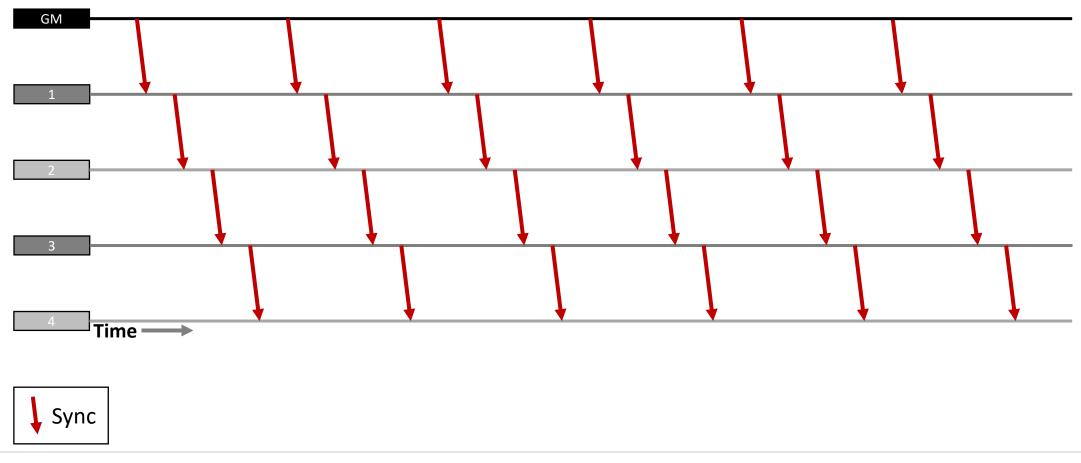
- Potential for decreasing Sync Interval (from [1])
- Sync Message Clashes What Actually Happens?
- Simulation Description
- Simulation Results
- Conclusions

# Potential for Decreased Sync Interval



#### Sync Message Intervals – Idealised\*

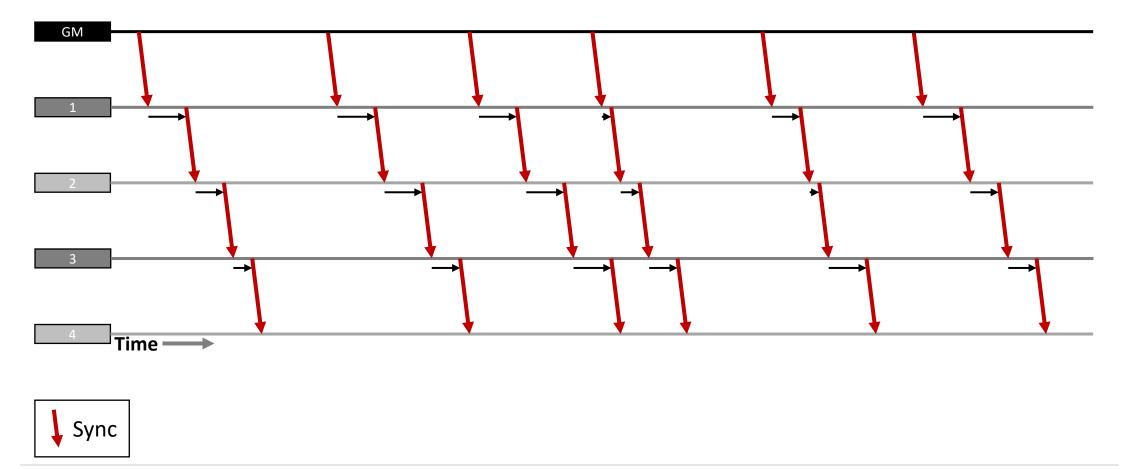
Consistent Sync Interval at GM; same Residence Time, every time (but...\*Not to Scale)





## Sync Message Intervals – "Realistic"\*

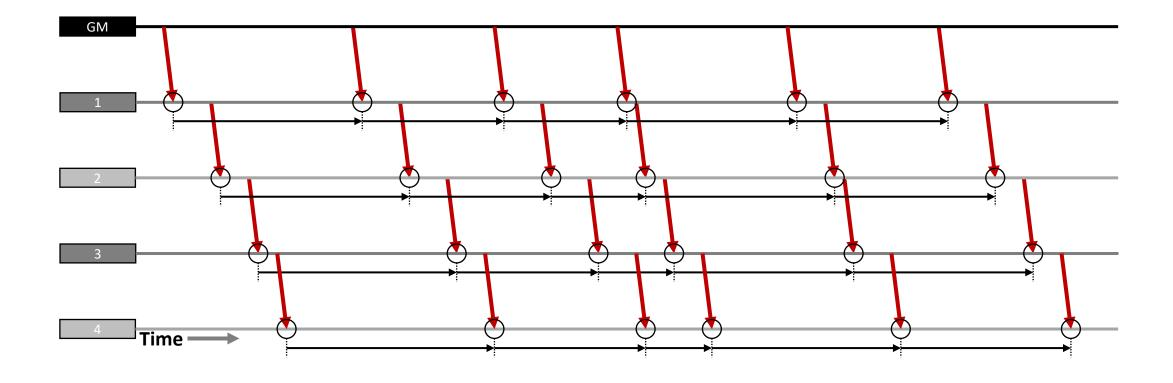
Variable Sync Interval at GM; variable Residence Times (but still...\*Not to Scale)





## Sync Message Intervals – "Realistic"\*

Variable Sync Interval at GM; variable Residence Times (but still...\*Not to Scale)



Some of the Sync intervals are getting rather small. What happens if they get close to zero?

Sync



#### Simulations

- Sync Intervals can decrease and then become negative.
- Which also means that Sync Intervals can be zero...at least in the Monte Carlo simulation!
  - This breaks things.
- Time Series may not suffer from this problem.
- Thanks to Geoff Garner for working through some of the implications on this and following slides.



#### Real World

- State Machine will reset if a new Sync message is received before previous Sync message is fully processed.
- Even if implementation is bad and the state machine doesn't reset, timestamps will mean the next node won't be affected.
- But...



#### Real World – Small Sync Intervals

- Small Sync Intervals mean increased Timestamp Error
- Better to have a minimum time between Sync messages
- Should this be a normative requirement?

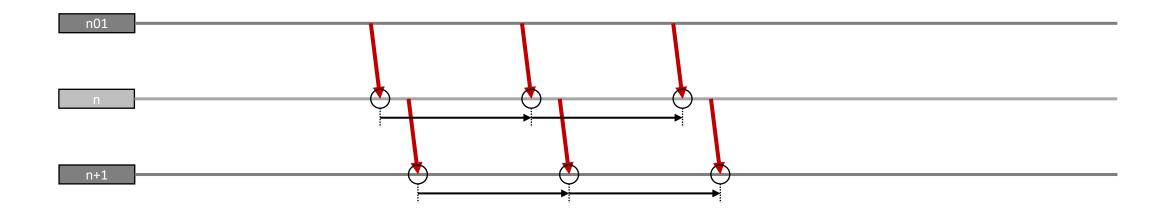
Further analysis → risks are substantially mitigated by NRR drift tracking and smoothing algorithms (see D.5.2 & D.5.3) using data from past 2 x 16 (tracking) or 8 (smoothing) messages.

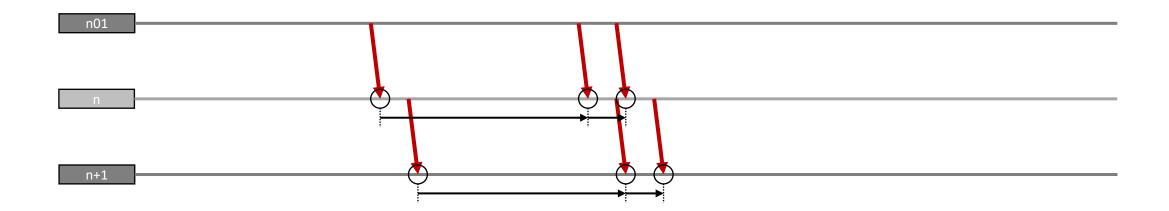


#### Simulations – Minimum Sync Interval

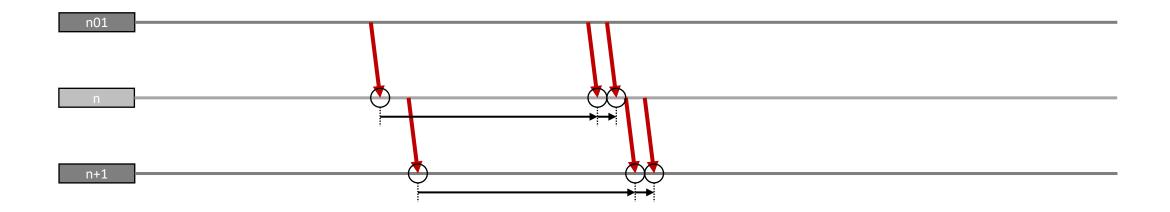
• Monte Carlo is currently configured to have a minimum of 1ms between Sync messages.

# Sync Message Clashes – What Actually Happens?

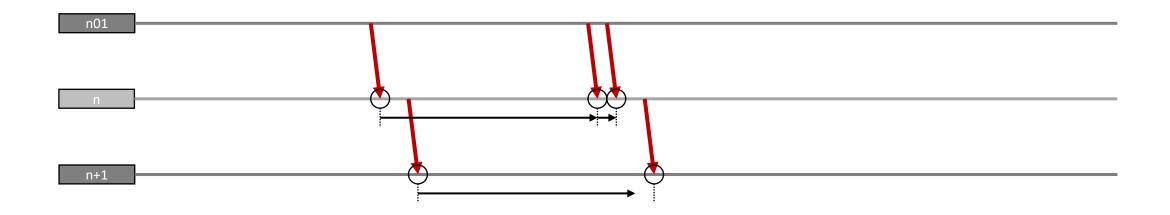




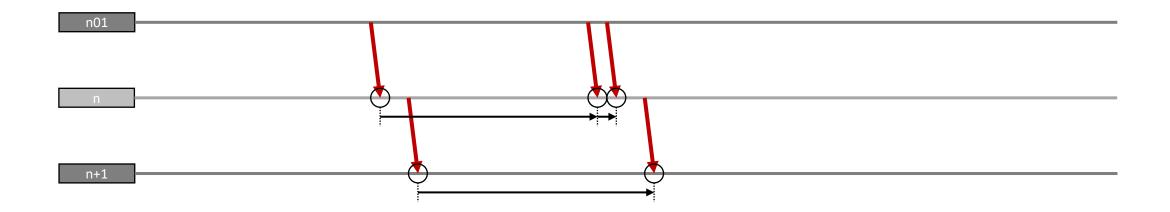
This is OK.



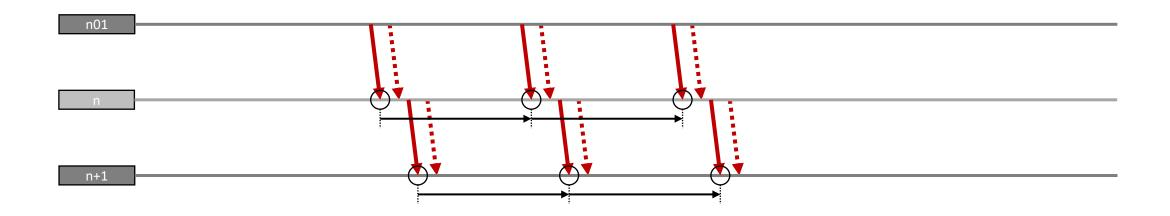
This is not OK. Node n receives a Sync message (C) before it has processed the previous Sync message (B).



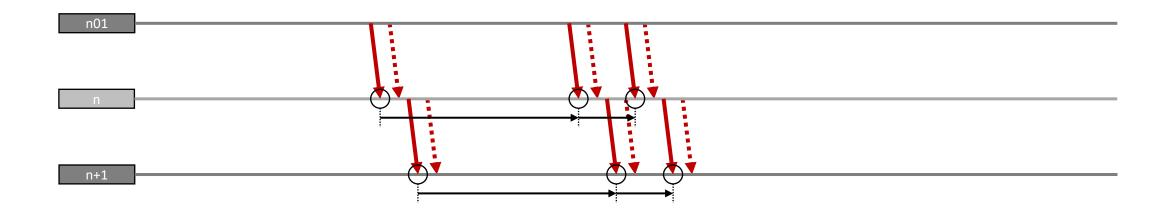
Sync message (B) is never sent, i.e. if Residence Time is greater than relevant Sync Interval.



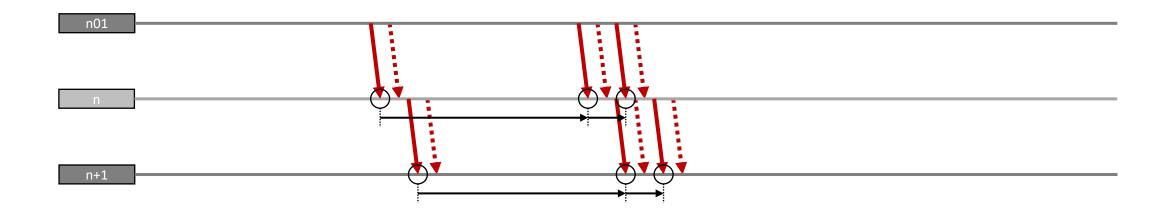
#### Sync message (B) effectively disappears and the Sync Intervals (A $\rightarrow$ B) and (B $\rightarrow$ C) combine into a single interval (A $\rightarrow$ C).



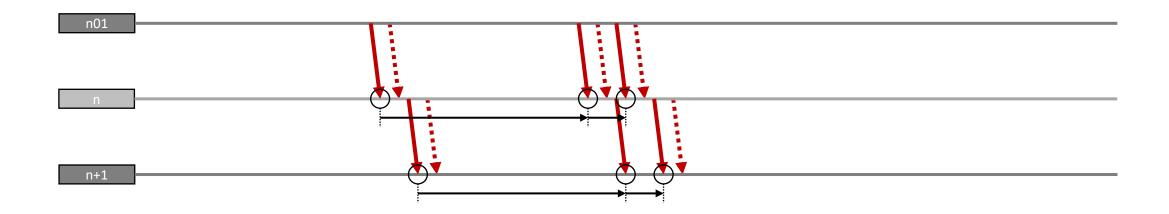
Very similar to 1-step, but Sync message processing at a node isn't complete until Follow\_Up message is sent.



This is OK.

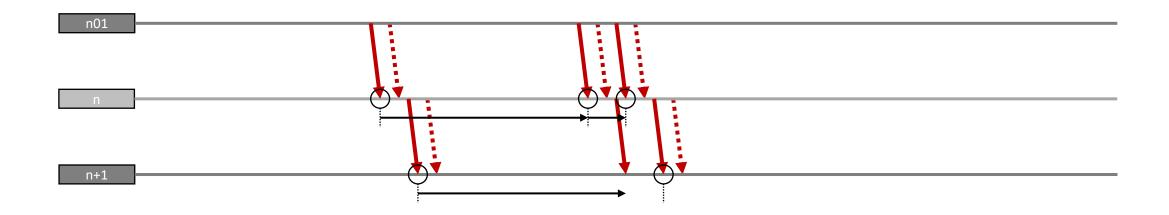


This is not OK. Node n receives a Sync message (C) before it has processed the previous Sync message (B).



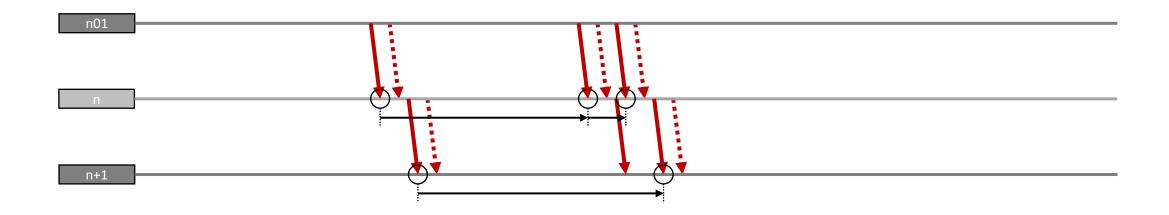
The Follow\_Up message for Sync message (B) is not sent by Node n.

Time Sync – Sync Message Clashes – Potential and Implications



So, Node n+1 can not complete processing Sync message (B).

Time Sync – Sync Message Clashes – Potential and Implications



#### Again, Sync message (B) effectively disappears and the Sync Intervals ( $A \rightarrow B$ ) and ( $B \rightarrow C$ ) combine into a single interval ( $A \rightarrow C$ ).

#### Summary

- If there is a Sync message clash, a Sync message effectively disappears
  - 1-step: if Residence Time is greater than Sync Interval
  - 2-step: if Residence Time + Follow\_Up Interval is greater than Sync Interval
- When a Sync message disappears the two Sync Intervals either side of it effectively merge.

# Simulation Description

#### Simulation Description – 1

- RStudio Script for R
- Constructed only for this purpose
  - Only simulates a series of Sync messages (Sync Intervals, Residence Times, Follow Up Intervals)
  - Does not simulate time sync or Pdelay messages
  - Does not simulate timestamp errors or clock drift...or anything other than the simulationtime clock (the platonic ideal)
- Constructed to simulate very long timespans, as clashes are assumed to be relatively rare.
  - Simulates blocks of time in series
  - A single Replication contains multiple Runs over a number of Hops
    - Each Run is a single Sync Interval,
    - Typically 1,000,000 runs per replication, approximately 1.4 days of simulated time.
  - 1,000,000 runs over 100 hops takes a few minutes.
  - Multiple replications can deliver a year of simulated time in 2 to 3 hours.

#### Simulation Description – 2

- For each replication...
  - Generates Sync Intervals (Runs)
  - For each Hop...
    - Generates Residence Times (and, for 2-step, Follow Up Intervals)
    - Checks to see if there is a clash
    - If there is a clash, register it (for that hop) and merge the Sync Intervals to either side
    - Adjust the Sync intervals for the next hop (based on Residence Times to either side)
  - At the last hop, find the min and max... (for this and prior replications)
    - Sync Interval
    - 4 x Sync Interval series
    - 8 x Sync Interval series (used for NA smoothing)
- When all replications are complete, plot results

# Simulation Results

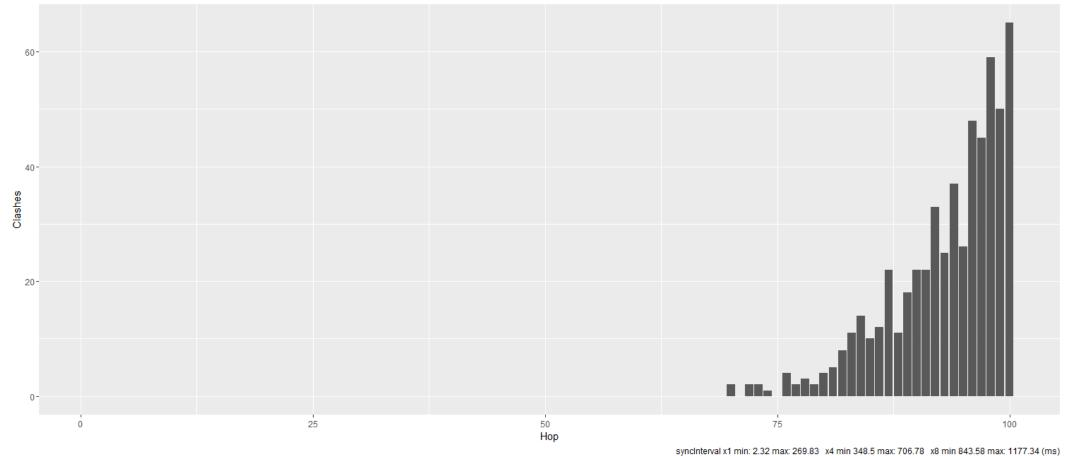
#### Simulation Parameters

- Same configuration and parameters as [2]
  - Sync Interval: Uniform distribution, 119 to 131 ms.
  - Residence Time: Normal Distribution,  $\mu$ =5,  $\sigma$ =1.8, truncated 1 to 15 ms
  - Follow Up Interval: 2.5 ms (maximum to increase chance of Clash)
- 2-step is more likely to generate Sync message clashes (due to Follow Up message processing time), so only simulated that.
- One year of simulated time.

#### Simulation Results

#### Sync Message Clashes

Simulated Time: 366 d 11 h 2 m 24 s Total Clashes: 565



IEEE 802.1 TSN / 60802

#### Summary

- One year of simulated time: 565 Sync message Clashes
  - First clash after 70 hops
- Sync Interval min and max results...

Across X Sync Intervals	Nominal (ms)	Min (ms)	Max (ms)
1	125	2.32 (2%)	269.83 (216%)
4	500	348.5 (70%)	706.78 (141%)
8	1,000	843.58 (84%)	1,177.34 (118%)

• Note that NRR smoothing actually uses 1 second of data (i.e. across 8 Sync intervals)

#### Conculsion

- We're fine
- But only because we use NRR smoothing.
  - Would not recommend using an NA value of less than 4
  - Might want to add a note about this to the Informative Annex D

# Thank you!