Project: IEEE P802.15 Study Group for Wireless Personal Area Networks (WPANs)

Submission Title: PSSS proposal – Parallel reuse of 2.4 GHz PHY for the sub-1-GHz bands

Date Submitted: 7th April 2005

Source: Andreas Wolf, DWA Wireless GmbH

DWA Wireless GmbH, Germany

Tel.: +49 (0)700 965 32 637 aw@dw-a.com

Integration, USA

Tel: +1 858 344 5120 hvl@highstream.net

Re: PSSS mode for more even chiprates, simpler filter, and 250 kbit/s in 868 MHz

Abstract: Ballot comments received indicated interest in the TG4b task group to modify the PSSS mode

for 868 MHz to have the same 250 kbit/s bitrate as the 2.4 GHz and the PSSS 915 Mhz modes.

Purpose: Response to ballot comments to discuss potential modifiation of PSSS draft specification

Notice: This document has been prepared to assist the IEEE P802.15. It is offered as a basis for

discussion and is not binding on the contributing individual(s) or organization(s). The material in this document is subject to change in form and content after further study. The contributor(s)

reserve(s) the right to add, amend or withdraw material contained herein.

Release: The contributor acknowledges and accepts that this contribution becomes the property of IEEE

and may be made publicly available by P802.15.

Discussion: 250 kbit/s PSSS for 868 MHz

Key Considerations

- Comments indicated interest in the TG4b task group to provide 250 kbit/s for bot 868 and 915 MHz
 - Marketing benefit of having homogenous bit rate in all bands
- Discussion of implementation complexity due to uneven chip rates
 - Clarifications from chip vendors have shown that 440 kcps is not truly a concern – will not increase implementation size
 - Simply changing to 400 kcps rate in current PSSS specification is not attractive due to bitrate < 200 kbit/s (OEM concern)
 - Modifiation of PSSS mode to 400 kcps rate at 250 kbit/s possible
- Modified PSSS mode for 250 kbit/s in 868 MHz will even decrease filter complexity
 - Implementation complexity on Tx side¹ (of both COBI and PSSS) is clearly driven by compliance to ETSI PSD mask in 868 MHz
- 1: Key driver for implementation complexity on Rx side is need to withstand interference (dynamic range, linearity of Rx frontend)

The PSSS mode for 868 MHz could be modified to 250 kbit/s while even *decreasing* implementation complexity

	PSSS 206-440 ¹ 868 Mhz	PSSS 250-400 ¹ 868 Mhz	PSSS 250-1600 915 MHz
Bandwidth	600 kHz	600 kHz	2,400 kHz ²
Chiprate	440 cps	400 cps	1,6000 cps ²
Bitrate	206 kit/s	250 kit/s	250 kbit/s
Spectral efficiency ³	15/32 bit/s/Hz	20/32 bit/s/Hz	5/32 bit/s/Hz
Spreading	15x 32-chip seq.	20x 32-chip seq.	5x 32-chip seq.
RF backward compatibility	Single BPSK / ASK radio	Single BPSK / ASK radio	Single BPSK/ASK radio
Comments	Original PSSS mode	Enhanced original PSSS mode	

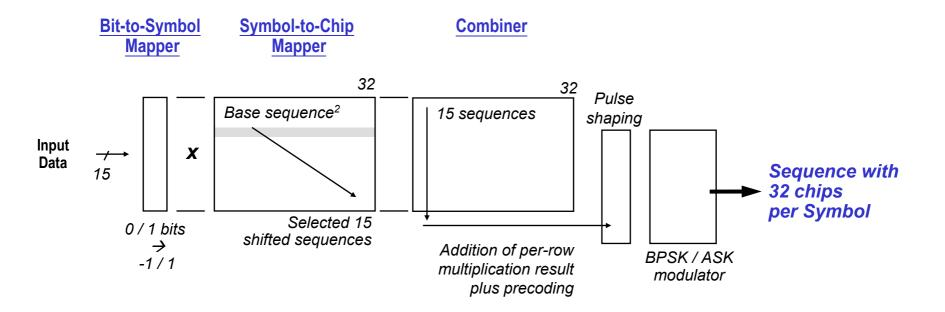
^{1:} Changed names of modes to be consistent

bit rate>"-"<chip rate>

^{2:} Complies to 915 MHz PSD mask specified in IEEE802.15.4-2003 $|f-f_c| > 1.2$ Mhz: Relative limit -20 dB; Absolute limit -20 dBm

^{2:} Coding level

IEEE802.15.4b-D1 Specification Draft: PSSS 206-440 868 MHz – BPSK/ASK (15/32 bit/s/Hz)¹



...addition of multiple parallel sequences instead of selection of single sequence

- 1: Overview, please see TG4b PHY draft specification text and earlier versions of this document for details
- 2: Use of single base sequence simplifies implementation in Rx

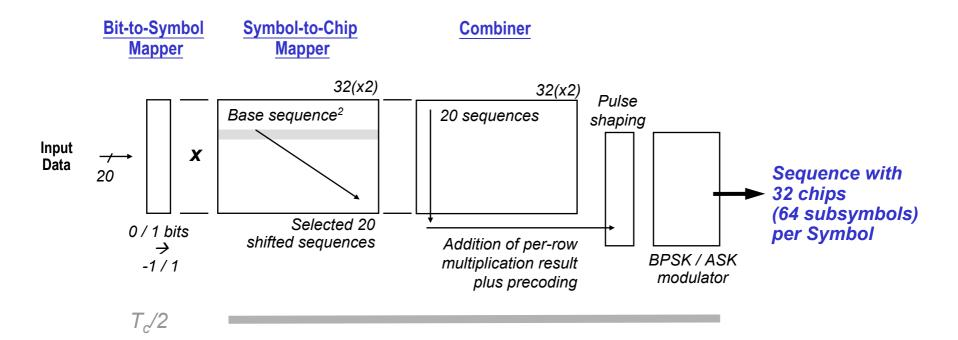
PSSS 250-400 868 MHz Coding Table:

Shifting of sequences by 3 instead of 4 subchips enables addition of sequences to achieve 250 kbit/s and 400 kcps

Sequence	Ch	ip ı	ıun	nbe	r																											П			П				П										
number	П	Ì	2		3	4		5		6	7	7	8		9	1	0	11		12	1	3	14		15	1	6	17	1	8	19	2	0	21	2	2	23	2	4	25	26	2	7	28	29	30	0	31	32
0	H	П	-1	-	1	-1		1	Τ.	-1	-	1	1	Ţ.	-1	•	1	1		-1	Γ-	1	1		1	1		1	<i>'</i>	1	-1	T -	1	-1	1	1	1	-	1	1	1	1		-1	1	-1	П	1	-1
1	-1	1		-1	-1	1	-1		-1		1	-1	1	-1		1	-	1	1		1	-	1	-1	7	1	1		1	1		1	-1	-	-1	-1		1	1	-	1	1	1		1	-1	1	-	1 1
2	П	T	-1		1	-1	Π	-1	-	-1	<u>-</u>	1	1	1	-1	-	1	1		-1	Ι.	1	1	1	-1	-'	1	1		1	1	T		1	T -	1	-1	<u> </u>	1	1	1	T -	1	1	1	1		-1	1
3	1	-1		1	-1	1	1		-1	-	1	-1	1	-1		1	-	1	-1		1	- [']	1	1	Τ,	1	-1	Τ.	-1	1		1	1		1	1		1	-1	-	1	1	1	-	1	1	1	T	-1
4	П	T	1	-	1	1		-1		1	<u>-</u>	1	-1	Ι.	-1	-	1	1		-1	T -	1	1	Ι.	-1	1		1	T -	1	-1	T		1	T 1	1	1	Γ	1	-1	-1	T -	1	1	1	T -1	П	1	1
5	-1	1		1	1		-1		1	Ι-	1	1		-1	T-	1	-	1	-1		1	- [']	1	-1	Τ,	1	-1		1	1		-1	-1		1	1		1	1		1	-1	-1	-	1	1	1	T -	1 1
6	П	Т	-1	Ι.	1	1		1	Τ.	-1	1	П	-1		1	-	1	-1		-1	T -	1	1	Ι.	-1	-	1	1	T -	1	1	T		-1	T -	1	1	Γ	1	1	1	T 1		-1	-1	T -1	П	1	1
7	-1	1		1	-1	1	1		1		1	-1	1	1	T-	1	1		-1	T	-1	-	1	-1	Τ,	1	-1	Τ.	-1	1		-1	1		1	-1	Ι .	1	1		1	1	1		1	-1	-1	T-	1 1
8	-	П	-1	·	1	1		-1		1	1	П	1	Ι.	-1	T -	1	-1		1	Τ-	1	-1	Τ.	-1	<u>-</u>	1	1	T -	1	-1	T 1	П	-1	T 1	1	1	T-	1	-1	1	T 1	П	1	1	1		-1	-1
9	1	-1		1	-1	1	1		1	-	1	1		1		1	-	1	1	Τ.	-1	1		-1	T -	1	-1	Τ.	-1	1		-1	-1		1	-1		1	1	1-	1	-1	1		1	1	1	T	-1
10	П	Т	1	-	1	-1	П	-1		1	1	П	-1		1	T -	1	1		-1	Γ	1	-1		1	-	1	-1	T -	1	-1	T 1		-1	T -	1	1	T -	1	1	1	<u> </u>	1	-1	1	1		1	1
11	1	1		1	1		-1	1	-1	Ι-	1	1		1	T-	1	1		1		1	-	1	1	T -	1	1	Τ.	-1	-1		-1	-1		1	-1	Ι [-	1	1	Ι-	1	1	1	-	1	-1	1	T	1
12	П	Т	1	Γ.	1	1		1	Ţ.	-1	-	1	-1		1	T -	1	-1		1	Г	1	1	Τ.	-1	1		-1	Γ.	1	-1	T -	1	-1	T -	1	1	T -	1	-1	1	<u> </u>	1	1	1	-1	П	-1	1
13	-1	-1		1	1		1		1		1	-1	1	-1	Ι-	1		П	1	Τ.	-1	1		1	•	1	-1		1	-1		1	-1	-	-1	-1	Ι [-	-1	1	-	1	-1	1	-	1	1	1	-	1 -1
14	П	Т	-1	-	1	1		1		1	1	П	1	Τ.	-1	-	1	-1		1	Г	1	-1		1	1		1	T -	1	1	T -	1	1	T -	1	-1	T -	1	-1	1	<u> </u>	1	-1	1	-1	П	1	1
15	-1	1		1	-1	1	-1		1		1	1		1		1	-	1	-1	Τ.	-1	1		1	-	1	1		1	1		-1	1	-	-1	1		-1	-1	-	1	-1	1	-	1	-1	1	-	1 1
16	П		-1	•	1	1		-1	Ι.	-1	1		1		1	·	1	1		-1	-	1	-1		1	1		-1		1	1	1	П	-1		1	-1	Γ.	1	-1	-1	-	1	-1	1	-1	1	-1	1
17	-1	-1		1	-1	1	1		1	Ι-	1	-1	1	1		1	1		1		1	-'	1	-1	T -	1	1		1	-1		1	1		1	-1		1	-1		1	-1	-1	-	1	-1	1	T -	1 -1
18	П	Т	-1	-	1	1		-1		1	1	П	-1	Τ.	-1	1	1	1		1	Г	1	1	Τ.	-1	-	1	-1	T -	1	1	T -	1	1	T 1	1	1	T -	1	1	-1	T 1		-1	-1	-1	П	-1	1
19	-1	-1		1	-1	1	-1		1	Ι-	1	1		1	Τ-	1	-	1	1		1	1		1	7	1	-1	Τ.	-1	-1		1	1	Τ.	-1	1		1	1	-	1	1	-1		1	-1	-1	T -	1 -1
	٦	2	3 4	5	6	7	8	9 1	0 1	1 12	13	14	15	16 17	7 18	19	20	21	22 2	3 2	4 25	26	27 2	8 29	9 30	31	32	33 34	35	36	37 3	8 39	40	41 42	2 43	44	45 46	47	48	49 50	51 5	2 53	54	55 56	57 5	8 59	60 6	61 62	63 64
	Su	bc	hip	n	um	ıbe	er																																										

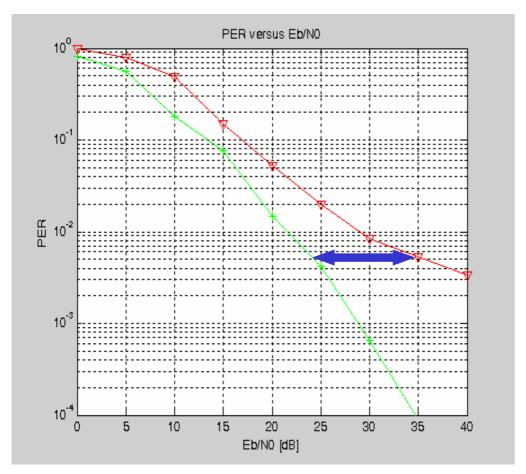
- 2 sub-chips per chip basic chip rate of coding scheme is unchanged
- Addition per sub-chip for multivalue encoding no other changes of PSSS model

No modification of the basic PSSS model: PSSS 250-400 868 MHz – BPSK/ASK (20/32 bit/s/Hz)



- No increase of Tx complexity in real-world implementation
 - Oversampling used for baseband filtering to achieve PSD compliance anyhow
 - No change in number of chips per symbol no increase in coding table sizes
- · Simpler baseband filter sufficient due to lower chiprate
- No change in Rx processing required

PER Performance PSSS 206-440 868 MHz (BPSK/ASK) – Discrete Exponential Channel, 250ns RMS Delay Spread

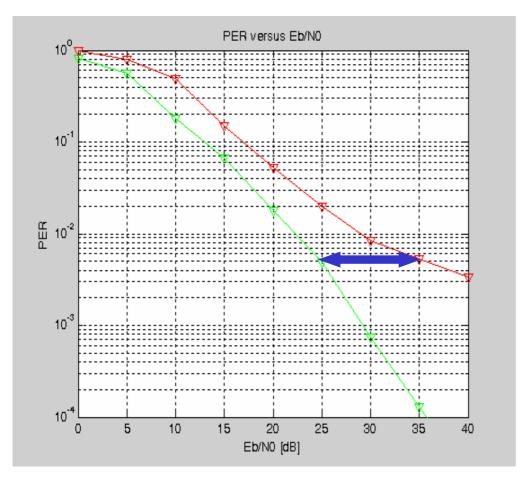


Comparison to COBI:

- Over 11 dB performance benefit over COBI16+1
 - Expected even higher performance benefit against COBI16
- Estimated 15-18 dB performance benefit over COBI8
 - Little if any performance benefit over 868MHz FSK chips for COBI8

- PSSS 206 kbit/s
- COBI16+1 235 kbit/s
- > 10000 Channel, no Rake receivers

PER Performance PSSS 250-400 868 MHz (BPSK/ASK) – Discrete Exponential Channel, 250ns RMS Delay Spread



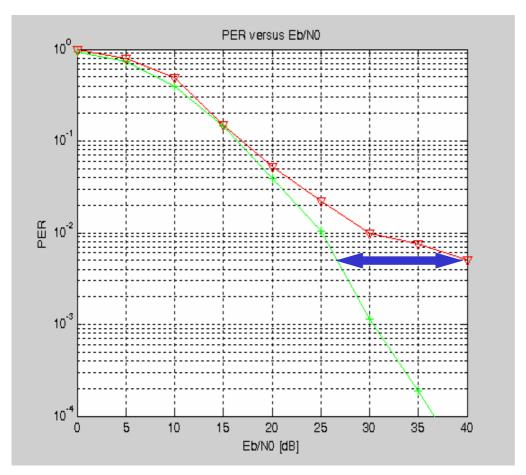
Comparison to PSSS 206-440 868 MHz

 No visible degradation of performance

- PSSS 250 kbit/s

COBI16+1 235 kbit/s

PER Performance PSSS 206-440 868 MHz (BPSK/ASK) – Discrete Exponential Channel, 370ns RMS Delay Spread



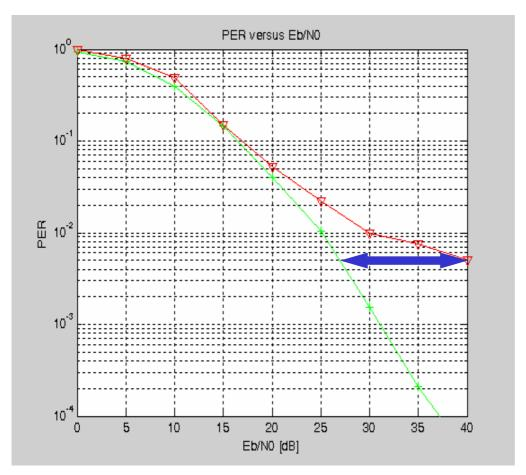
Comparison to COBI:

- Over 14 dB performance benefit over COBI16+1
 - Expected even higher performance benefit against COBI16
- Estimated 18-21 dB performance benefit over COBI8

- PSSS 206 kbit/s

- COBI16+1 235 kbit/s

PER Performance PSSS 250-400 868 MHz (BPSK/ASK) – Discrete Exponential Channel, 370ns RMS Delay Spread



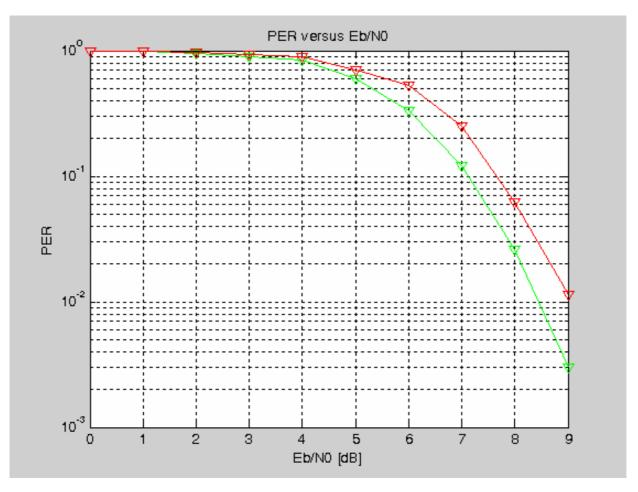
Comparison to PSSS 206-440 868 MHz

No visible degradation of performance

- PSSS 250 kbit/s

- COBI16+1 235 kbit/s

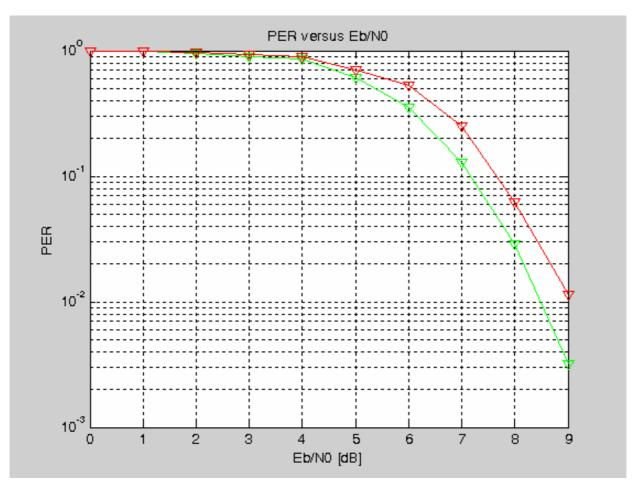
AWGN Performance PSSS 206-440 868 MHz



PSSS206-440 868Mhz 206 kbit/s

- COBI8 200 kbit/s

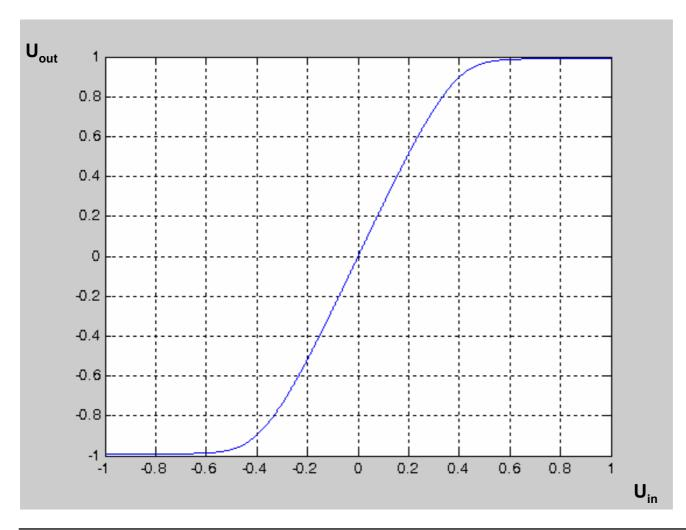
AWGN Performance PSSS 250-400 868 MHz



PSSS250-400 868 MHz 250 kbit/s

- COBI8 200 kbit/s

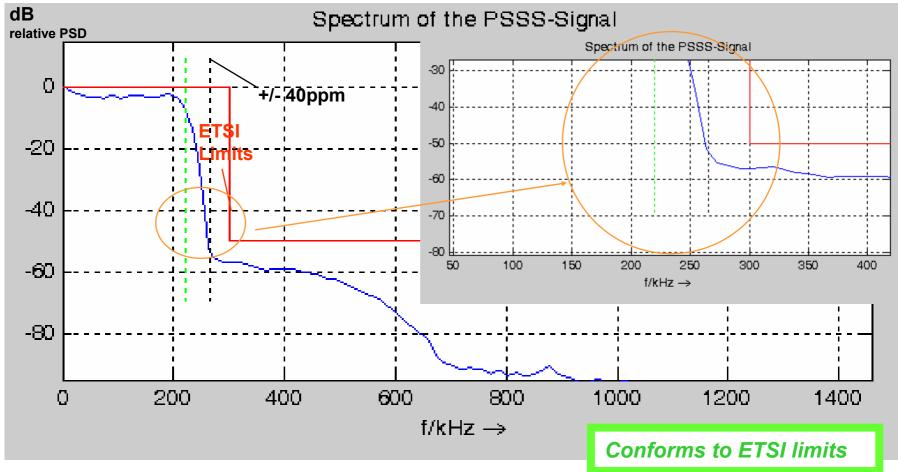
Non Linear Transfer Function of a "Real World PA"



Notes:

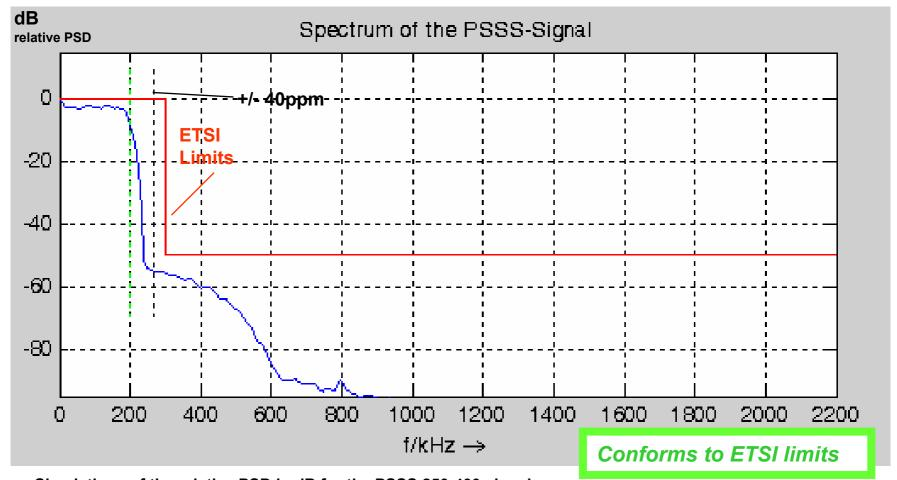
- PA is used in 868/915 MHz high volume, low cost chips today
- Scales are normalized to 1

PSD for PSSS 206-440 868 MHz (in 600 KHz channel) Baseband pulse shaping non-linear "Real World PA"



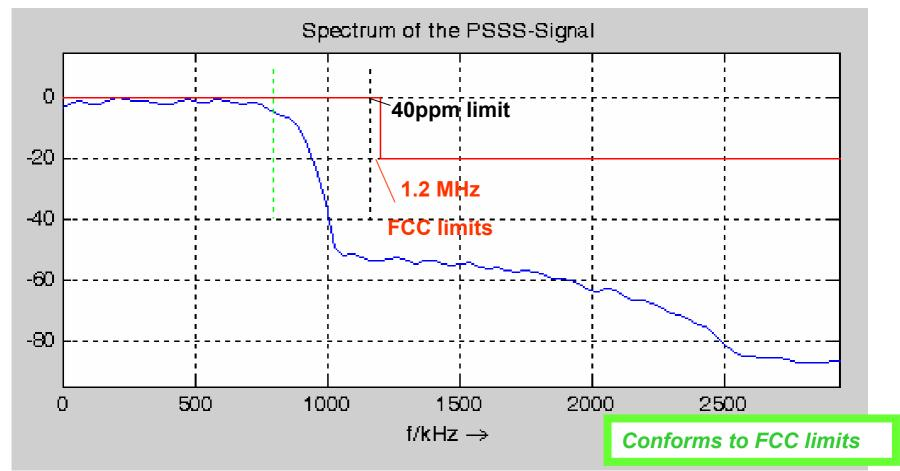
Simulations of the relative PSD in dB for the PSSS 206-440 signal: With precoding, at 440 kchip/s, 206 kbit/s, +/- 40ppm, 50% PA drive, as specified in draft TG4b PHY text

PSD for PSSS 250-400 868 MHz (in 600 KHz channel) Baseband pulse shaping non-linear "Real World PA"



Simulations of the relative PSD in dB for the PSSS 250-400 signal: With precoding, at 400 kchip/s, 250 kbit/s, +/- 40ppm, 50% PA drive, as specified in draft TG4b PHY text

PSD for PSSS 250-1600 915 MHz (2 MHz channel) Baseband pulse shaping non-linear "Real World PA"



Simulations of the relative PSD in dB for the PSSS 250-1600 signal: With precoding, at 1,600 kchip/s, 250 kbit/s, +/- 40ppm, 50% PA drive, as specified in draft TG4b PHY text

Comparison of TG4b PHY modes

	PSSS 206-440 868 MHz	PSSS 250-400 868 MHz	PSSS 250-1600 915 MHz	COBI16 915 Mhz	COBI8 868 MHz	E16 868 MHz
Chiprate	440 kcps	400 kcps	1,600 kcps	1,000 kcps	500 kcps	400 kcps
Bitrate	206 kbit/s	250 kbit/s	250 kbit/s	250 kbit/s	250 kbit/s	100 kbit/s
Spreading	15x 32-chip seq.	20x 32-chip seq.	5x 32-chip seq.	1x 16-chip seq.	1x 8-chip seq.	1x 8-chip seq.
Pulse shaping	Square root raised cosine, r = 0.1	Square root raised cosine, r = 0.1	Square root raised cosine, r = 0.15	Halfsine	Raised cosine, r = 0.2	Raised cosine, r = 0.6
No. of base sequence	1	1	1	Unclear ⁴	2	Unclear ⁴
Relative MP performance (PER 1e-2) - 250 ns RMS - 370 ns RMS	- 1518 dB - 1821 dB	- 14.517.5 dB - 17.5 20.5 dB	- 17 19 dB - >> 20 dB	(COBI16+1) - 47 dB	(Used as reference) - 0dB - 0dB	Weaker then COBI8
Rake	Not required	Not required	Not required	Required ¹	Required ¹	Required
Modulation ³	BPSK / ASK	BPSK / ASK	BPSK / ASK	OQPSK + BPSK	OQPSK + BPSK	OQPSK + BPSK
Fully simulated in TG4b	Yes	Yes	Yes	No ⁶	No ⁶	No ⁶
Intellectual property	RAND-Z	RAND-Z	RAND-Z	Unclear 4, 5	Unclear 4, 5	Unclear 4, 5
FCC / ETSI compliance	Yes	Yes	Yes	Yes	No ²	No ²
Conclusion	Highly Attractive	Highly Attractive	Highly Attractive	Less Attractive	Not Attractive	Not Attractive

Advantage Disadvantage

- 1: Proposed by IIR, but not yet fully simulated (current simulation assumes ideal channel estimation)
- 2: No COBI variant presented in TG4b for 868MHz is ETSI compliant

- 3: TG4b PHY + IEEE802.15.4-2003 backward compatibility
- 4: IP for new coding table / correlator unclear
- 5: Unclear if IP in/from China for 100 kbit/s mode
- 6: E.g. idealized sync, no FD, change in coding

Attachments

January 2005 doc.: IEEE 15-05-0205-01-004b

Key requirements for sub-1-GHz band PHY

Bitrate over 200 kBit/s

- Number of permitted transactions/hr is insuffcient in IEEE802.15.4-2003 868 Mhz
 - 1% duty cycle at 20 kbit/s translates into typically only 600-800 transactions/hr
 - With > 200 kbit/s sufficient number of transactions/hr for our targeted applications
 - Disadvantage of 1% duty cycle limit turns into protection against interference
- Extension from 20/40 kbit/s extends total battery lifetime by 15-40%

Visibly improved multipath fading robustness over IEEE802.15.4-2003 2.4 GHz

- Improve coverage in "challenging" RF environments Especially commercial, industrial
- Achieve PER $< 10^{-3}$ at channels with at least 1 µs delay spread (non-exponential channel models)

• Support of current RF regulatory regimes plus enable the use of extended bands

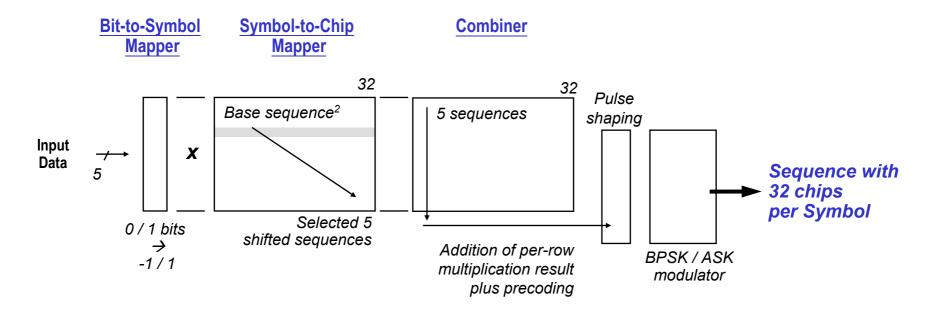
- Support 2 MHz wide channels in the USA and other countries were they are permitted
- Support of current 600 kHz band available at 1% duty cycle in Europe today
- Allow use of extended European bands and bands in other countries once they become available
 - Allow addition of additional 600 kHz channels as per current ETSI / ECC report (4/6 channels?)
 - Do not expect US-like wide, unrestricted bands or all egulatory domains
- Support of more flexible channel selection method to flexibly add support for more countries

• Backward compatibility to IEEE802.15.4-2003 (915/868 MHz)

- Interoperability when switched to 15.4-2003 mode
- No fully transparent backward compatibility as in 802.11b vs. 802.11 or 802.11g vs. 802.11b
- Low cost and low power consumption (!)

Source: Danfoss IEEE 15-04-327-01-004b; TG4b discussion in September 2004 meeting

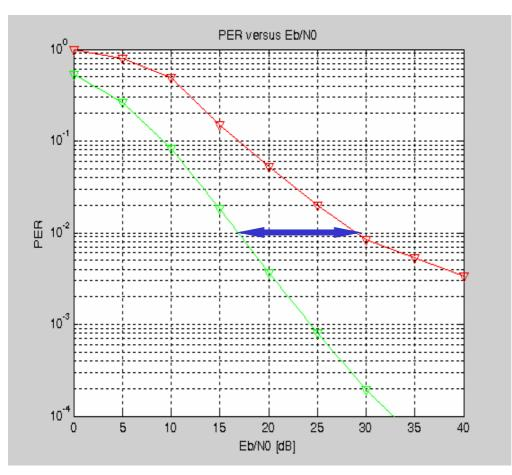
PSSS 250-1600 915 MHz BPSK/ASK (5/32 bit/s/Hz)¹



...addition of multiple parallel sequences instead of selection of single sequence

- 1: Overview, please see TG4b PHY draft specification text and earlier versions of this document for details
- 2: Use of single base sequence simplifies implementation in Rx

PER Performance PSSS 250-1600 915 MHz (BPSK) – Discrete Exponential Channel, 250ns RMS Delay Spread



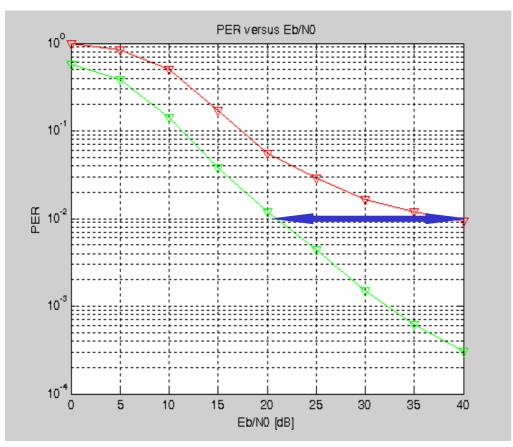
Comparison to COBI:

- Over 13 dB performance benefit over COBI16+1
 - Expected even higher performance benefit against COBI16
- Estimated 17 19 dB performance benefit over COBI8

- PSSS 250 kbit/s

- COBI16+1 235 kbit/s

PER Performance PSSS 250-1600 915 MHz (BPSK) – Discrete Exponential Channel, 370ns RMS Delay Spread



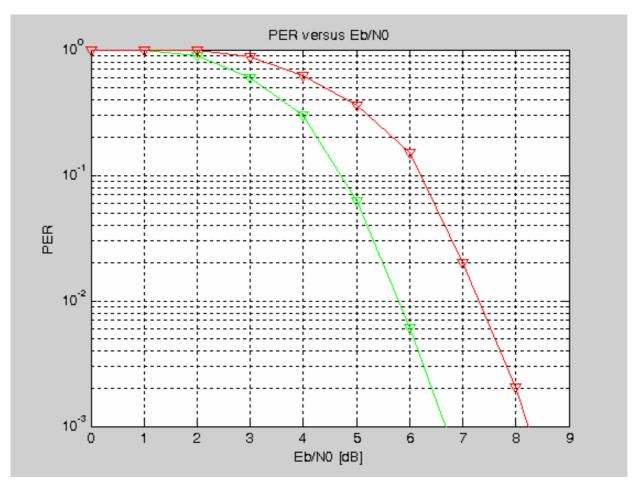
Comparison to COBI:

- Over 18 dB performance benefit over COBI16+1
 - Expected even higher performance benefit against COBI16
- >> 20 dB performance benefit over COBI8

- PSSS 250 kbit/s

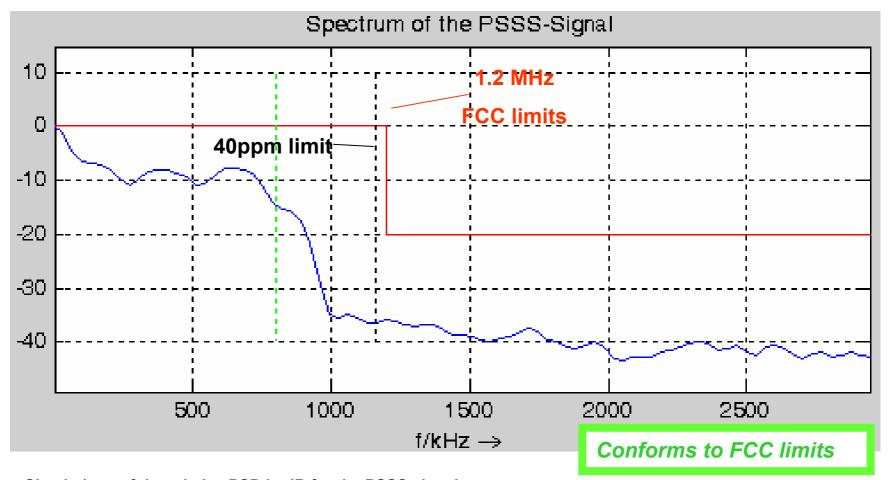
- COBI16+1 235 kbit/s

AWGN Performance PSSS 250-1600 915 MHz



- PSSS 250-1600 250 kbit/s - COBI8 200 kbit/s

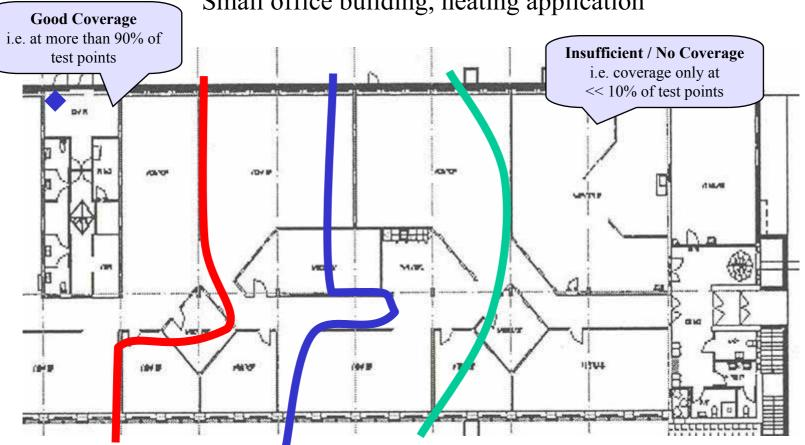
PSD for PSSS 250-1600 915 MHz with Precoding in 2 MHz channel Baseband pulse shaping non-linear RAPP model



Simulations of the relative PSD in dB for the PSSS signal: With precoding, at 1,600 kchip/s, 250 kbit/s, +/- 40ppm, 100% PA drive, as specified in draft TG4b PHY text

Results of first field measurements with PSSS and COBI16:

Residential / light commercial environments – Small office building, heating application



Test site:

Office building (brick, sheetrock walls), rms delay spreads typ. 200 ... 400 ns

- Tested RF technology:
- IEEE802.15.4-2003 (2.4 GHz), 0dBm Tx
- PSSS 225-600, 225 kbit/s, 600 kHz (2.4 GHz), 0dBm Tx
- COBI16+1, 235 kbit/s, 600 kHz (2.4 GHz), 0 dBm Tx