| Project | IEEE 802.16 Broadband Wireless Access Working Group http://ieee802.org/16 > | |
|------------------------------------|--|--|
| Title | Some Modification on the Procedure of New sub-frame Creation | |
| Date Submitted | 2006-11-10 | |
| Source(s) | Shulan Feng Voice: +86-10-82829151 Hisilicon Tech. Co., LTD Fax: Bld.17, No.8, Dongbeiwang West Road, Hai-Dian District, Beijing, P. R. China Voice: +86-10-82829151 Fax: e-mail to: fengsl@hisilicon.com | |
| Re: | IEEE 802.16 Letter Ballot #24 (on P802.16h/D1) is now open | |
| Abstract | This contribution gives some analysis about the new sub-frame creation and suggests modifying the procedure of new sub-frame creation. | |
| Purpose | Modify the procedure of new sub-frame creation. | |
| Notice | This document has been prepared to assist IEEE 802.16. It is offered as a basis for discussion and is not binding on the contributing individual(s) or organization(s). The material in this document is subject to change in form and content after further study. The contributor(s) reserve(s) the right to add, amend or withdraw material contained herein. | |
| Release | The contributor grants a free, irrevocable license to the IEEE to incorporate material contained in this contribution, and any modifications thereof, in the creation of an IEEE Standards publication; to copyright in the IEEE's name any IEEE Standards publication even though it may include portions of this contribution; and at the IEEE's sole discretion to permit others to reproduce in whole or in part the resulting IEEE Standards publication. The contributor also acknowledges and accepts that this contribution may be made public by IEEE 802.16. | |
| Patent Policy and Procedures | The contributor is familiar with the IEEE 802.16 Patent Policy and Procedures http://ieee802.org/16/ipr/patents/policy.html , including the statement "IEEE standards may include the known use of patent(s), including patent applications, provided the IEEE receives assurance from the patent holder or applicant with | |

respect to patents essential for compliance with both mandatory and optional portions of the standard." Early disclosure to the Working Group of patent information that might be relevant to the standard is essential to reduce the possibility for delays in the development process and increase the likelihood that the draft publication will be approved for publication. Please notify the Chair <mailto:chair@wirelessman.org> as early as possible, in written or electronic form, if patented technology (or technology under patent application) might be incorporated into a draft standard being developed within the IEEE 802.16 Working Group. The Chair will disclose this notification via the IEEE 802.16 web site http://ieee802.org/16/ipr/patents/notices.

Some Modification on the Procedure of New Sub-frame Creation

Shulan Feng

Hisilicon Technologies Co., LTD

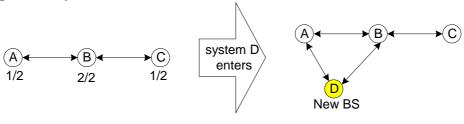
Introduction

In the current 16h draft, when WirelessMAN-CX system has to share one channel with its neighbor system, it will first find a free sub-frame using sub-frame distribution optimization. If the optimization procedure fails and none of the existing sub-frame can be used, the IBS will request its neighbors to create new sub-frame. The current 16h draft specifies the procedure of the new sub-frame creation. And we prefer some modifications including:

- Which BSs does the new BS send request to?
 - o Send request to some neighbor BS, not all member BSs in community
- How to select master sub-frame?
 - o New BS is responsible for the sub-frame optimization
- Cancellation of sub-frame creation.
- Consist the procedure in 15.4.2.5 with and the message defined in 15.5.2.25/26.

Which BSs does the new BS send request to?

In the current 16h draft, new BS will send the request of new sub-frame creation to all member BSs of the community. Because the new BS only knows its neighbor BS, to implement this function may need some additional message. For the interference relationship shown in figure 1, when system D enters interference community, it will know system A and system B are its interference neighbors and not know the existence of system C in the same community unless the system B informs it. If the system D is requested to send requests to all member BSs in the community, system B must inform system D of the existence of system C or system B must forward the request to system C.



interference relationship

Figure 1

Furthermore, adding new sub-frame to all member BSs in the community may decrease the resource efficiency as shown in figure 2. In this case, and as the definition of sub-frame (15.4.2.1.2), system C may select sub-frame 1 or sub-frame 3 as its master. This is not an efficient way.

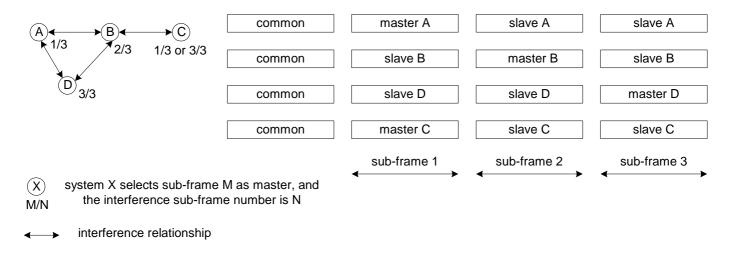


Figure 2

If system C selects both sub-frame 1 and sub-frame 3 as its mater, then efficiency can improve but we must do some modifications to the current protocol, such as the information database. Furthermore if the interference community is more complex, then every system in the community must change its frame structure. The request message must forward to every system in the community and the coordination between systems may be intolerable. The signaling overhead is increase and the resource efficiency may decrease.

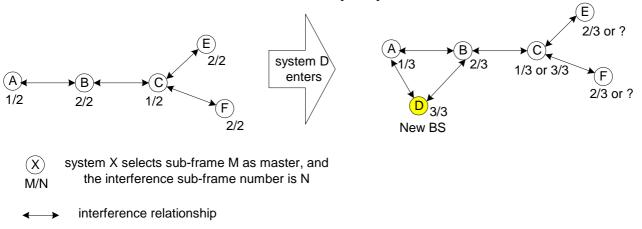
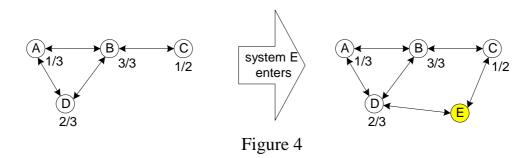


Figure 3

For some cases, such as the sub-frame number of interference of neighbor is not same, it need

IEEE C802.16h-06/106r0

not to request all neighbor BSs increase the sub-frame number of their own. For example, when system E enters community, it need not to request system D increases its sub-frame number as shown in below figure.



So if none of the existing sub-frames can be used, the new BS may request some of its neighbor BSs to increase their sub-frame number only. If all neighbor BSs have same sub-frame number, then the new BS may request all its neighbors to add a new sub-frame. And the BSs which have not direct interference with new BS main remain their frame structure unchanged. If the sub-frame number is not same, then the new BS may request the neighbors which have lower sub-frame number to add new sub-frame so that all neighbors use same sub-frame number. And the BSs which have maximum sub-frame number or the BSs which have not direct interference with new BS may remain their frame structure unchanged. Figure 5, 6 and 7 give some example.

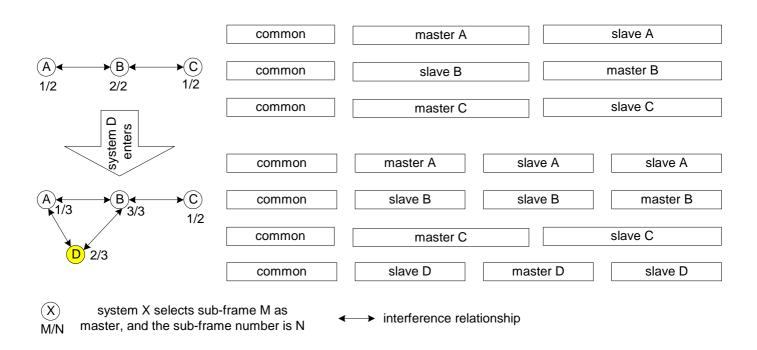
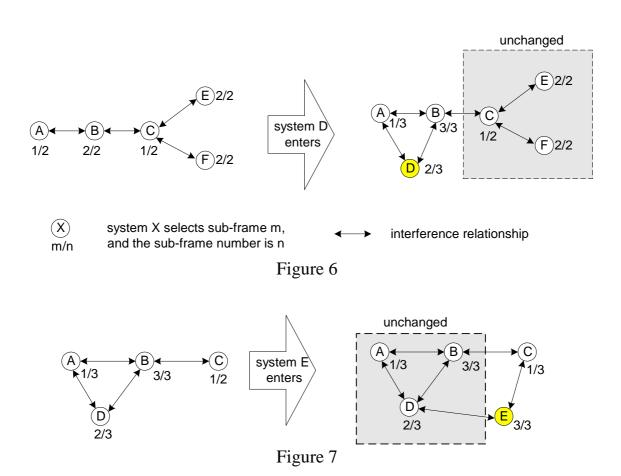


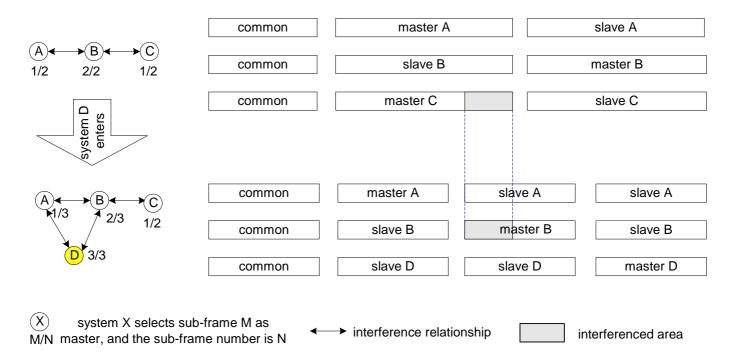
Figure 5



How to select master sub-frame?

When creating new sub-frame, thee master sub-frame index distribution need to be optimized in involved BSs to avoid interference. For example, if system B selects sub-frame number 2 as its master sub-frame, then system B and system C will interference each other, as shown in below figure.

IEEE C802.16h-06/106r0



Considering that before the new BS enters network, the community is interference free and all information is accumulated by the new BS, new BS is responsible for the optimizing of master sub-frame. Considering the maximum sub-frame number is limited to 3, the optimization mentioned above may be easier to implement. Text below gives the master sub-frame optimization for maximum sub-frame number 3.

First, the new BS will determine which BS in the community is the requested neighbor BSs. If all neighbor BSs have same sub-frame number, then all neighbor BSs will be requested to add a new sub-frame, and the sub-frame number after creation is the old sub-frame number add to 1, i.e., N=N+1. If neighbor BSs have different sub-frame number, then only the neighbor BSs with lower sub-frame number need to add new sub-frame. The new sub-frame number is the maximum sub-frame number of all neighbor BSs in this case.

Second, the new BS will allocate new master sub-frame index for each neighbor BSs which need to add new sub-frame according to its interference neighbor relationship. Considering the maximum sub-frame number is limited to 3, the selecting procedure may be follow,

- ☐ If all neighbor BSs need to add a new sub-frame, there are two cases, the sub-frame number changes from 1 to 2 and the sub-frame number changes from 2 to 3.
 - O For the first case,

all requested BSs will select sub-frame index 1 as their master sub-frame the new BS will select sub-frame index 2 as its master sub-frame.

O - For second case.

the requested BSs which the old master sub-frame index is 1 will select index 1 as new master sub-frame index,

the requested BSs which the old master sub-frame index is 2 will select index 3 as the new master sub-frame index.

the new BS will select sub-frame index 2 as its master sub-frame

- ☐ If only neighbor BSs with low sub-frame number need to add new sub-frame,
 - O The neighbor BSs with largest sub-frame number will remain their master sub-frame index unchanged first.
 - O For the neighbors which sub-frame number increase from 2 to 3,
 - O the requested BSs which the old master sub-frame index is 1 will select index 1 as new master sub-frame index,
 - O the requested BSs which the old master sub-frame index is 2 will select index 3 as the new master sub-frame index.

New BS selects a free sub-frame as its master.

The neighbors which old sub-frame number is 1 will be allocated master sub-frame finally.

Cancellation of sub-frame creation

During the creation of new sub-frame, the new BS may cancel the creation of sub-frame for the reasons such as some neighbor BSs rejecting its request or finding more suitable channel. It is necessary to define the cancellation procedure and message.

Consist the procedure in 15.4.2.5 with and the message defined in 15.5.2.25/26.

In the current 16h draft, the new sub-frame creation procedure described in 15.4.2.5 is not consistent with the message defined in section 15.5.2.25 and 15.5.2.26. It is necessary to consist them.

Proposed Text

15.4.2.3 Creation of a new sub-frame

If none of the existing sub-frames can be used, a *new Base Station may request the addition of another sub-frame*. The effect of such a request will be the reduction of operating time for those Base Stations that interfere with the new system. However, all the others, which do not interfere with it, may work in parallel and use the same operating time as before the introduction of the new BS.

First, the new BS will determine which BS in the community is the requested neighbor BSs. If all neighbor BSs have same sub-frame number, then all neighbor BSs will be requested to add a

IEEE C802.16h-06/106r0

new sub-frame, and the sub-frame number after creation is the old sub-frame number add to 1, i.e., N=N+1. If neighbor BSs have different sub-frame number, then only the neighbor BSs with lower sub-frame number need to add new sub-frame. The new sub-frame number is the maximum sub-frame number of all neighbor BSs in this case.

Second, the new BS will allocate new master sub-frame index for each neighbor BSs which need to add new sub-frame according to its interference neighbor relationship. Considering the maximum sub-frame number is limited to 3, the selecting procedure may be follow,

- ☐ If all neighbor BSs need to add a new sub-frame, there are two cases, the sub-frame number changes from 1 to 2 and the sub-frame number changes from 2 to 3.
 - O For the first case,

all requested BSs will select sub-frame index 1 as their master sub-frame the new BS will select sub-frame index 2 as its master sub-frame.

O - For second case,

the requested BSs which the old master sub-frame index is 1 will select index 1 as new master sub-frame index,

the requested BSs which the old master sub-frame index is 2 will select index 3 as the new master sub-frame index.

the new BS will select sub-frame index 2 as its master sub-frame

- ☐ If only neighbor BSs with low sub-frame number need to add new sub-frame,
 - O The neighbor BSs with largest sub-frame number will remain their master sub-frame index unchanged first.
 - O For the neighbors which sub-frame number increase from 2 to 3,
 - O the requested BSs which the old master sub-frame index is 1 will select index 1 as new master sub-frame index,
 - O the requested BSs which the old master sub-frame index is 2 will select index 3 as the new master sub-frame index.

New BS selects a free sub-frame as its master.

The neighbors which old sub-frame number is 1 will be allocated master sub-frame finally.

After a new Base Station determines the new sub-frame number and allocate new master sub-frame index for each neighbor BSs which need to add new sub-frame number according to its interference neighbor relationship, it will request the creation of a new sub-frame by:

- Sending IP messages to all the member BSs of the community all its interference neighbors that need to create a new sub-frame, indicating:
 - o The interfering operator ID and BS ID
 - o The MAC frame-number in which the addition of a new sub-frame will take place.
 - o The master sub-frame index of requested BS

o The new sub-frame number

- <u>After receiving the request,</u> all the requested BSs will acknowledge reply the request, by acceptance indication
 - o Sending back a message having as parameters:
 - o Frame-number for the change (must be the same as the requested one)
 - o Master sub-frame number for the new BS (SF = old SF + 1).
- <u>— o If a neighbor BS fails to response acknowledge</u>, it will be asked again, for additional M attempts, that other means (such as cognitive radio signaling) should be applied, or it will be considered as a non WirelessMAN-CX compliant;
- <u>- If the requested BS rejected the request or for some other reason, the new BS will send request to the requested BSs to cancel the procedure of new sub-frame request so that the requested BSs remain their frame structure unchanged.</u>
- <u>—</u> o-At the above specified MAC frame number, a new sub-frame partition will take place, by inserting in the sub-frame calculation relation N=N+1
 - The BSs up-date their own SSs about the change
 - Start to use the created Master sub-frame.

15.5.2.25 Create_New_Sub_Frame_Request message

A message sent by a BSs to all the member BSs of the community all its interference neighbors that need to create a new sub-frame, to request the creation of a new Master sub-frame; the message will include the intended operating channel and the frame-number in which the change will take place.

Code:25

The attributes are indicated in the *Table h 30*.

Table h30—Create New Sub Frame Request Parameter set

| Attribute | Contents |
|---------------------------------|--|
| Base Channel Reference | Intended Base Channel Reference of the requesting BS |
| (BaseChRef) | |
| Extended Channel Number | Intended Extended Channel Number (ExChNr) of the requesting BS |
| (ExChNr) | |
| Type of sub-frame allocation | The type of requested sub-frame scheduling (15.4.2.1.2) |
| Sub-frame number | The number of Master sub-frames per MAC Frame |
| Repetition interval between two | The repetition interval between two Master sub-frames |
| Master sub-frames, measured in | |
| MAC-frames | |
| MAC Frame number | The first MAC Frame number which contains the change |

IEEE C802.16h-06/106r0

| Master sub-frame index | The master sub-frame index of requested BS |
|------------------------|--|
| Operator ID | The operator identifier of requesting BS |

15.5.2.25 Create_New_Sub_Frame_Reply message

A message sent in response to the Create_New_Sub_Frame_Request message. In case of reject

Code:26

The attributes are indicated in the *Table h 31*.

Table h31—Create New Sub Frame Reply Parameter set

| Attribute | Contents | | |
|-----------------------|--|--|--|
| Acceptance indication | Acceptance code: | | |
| | 1, if the request is fully accepted | | |
| | 3, rejected due to unacceptable type of Frame allocation | | |
| | 4, rejected due to un-acceptable repetition interval | | |
| | 5, rejected due to other causes | | |

15.5.2.59 Create New Sub Frame Cancel Request message

A message sent by a BSs to cancel the creation of new sub-frame..

<u>Code: 59</u>

The attributes are indicated in the *Table h 60*.

Table h60 —Create New Sub Frame Cancel Request Parameter set

| Attribute | <u>Contents</u> |
|-------------------------|--|
| Base Channel Reference | Intended Base Channel Reference of the requesting BS |
| (BaseChRef) | |
| Extended Channel Number | Intended Extended Channel Number (ExChNr) of the requesting BS |
| (ExChNr) | |

15.5.2.60 Create New Sub Frame Cancel Reply message

A message sent in response to the Create_New_Sub_Frame_Cancel_Request message.

Code: 60

No Attributes.

Reference

[1] IEEE P80216h-D1: Air Interface for Fixed Broadband Wireless Access Systems: Amendment for Improved Coexistence Mechanisms for License-Exempt Operation,