Project	IEEE 802.16 Broadband Wireless Access Working Group http://ieee802.org/16 >	
Title	Primitives concerning interference control and network-based DFS	
Date Submitted	2008-05-05	
Source(s)	Mariana Goldhamer E-mail: mariana.goldhamer@alvarion.com Alvarion Ltd. 21A, Ha Barzel Street, Tel Aviv, Israel	
Re:	LB 29	
Abstract	The document is a proposal for profiles based on the poll taken in November 2007 meeting, in relation with comment 092 in database IEEE 802.16/07-53r2	
Purpose	[Description of what <i>specific</i> action is requested of the 802.16 Working Group or subgroup.]	
Notice	This document does not represent the agreed views of the IEEE 802.16 Working Group or any of its subgroups. It represents only the views of the participants listed in the "Source(s)" field above. It is offered as a basis for discussion. It is not binding on the contributor(s), who reserve(s) the right to add, amend or withdraw material contained herein.	
Release	The contributor grants a free, irrevocable license to the IEEE to incorporate material contained in this contribution, and any modifications thereof, in the creation of an IEEE Standards publication; to copyright in the IEEE's name any IEEE Standards publication even though it may include portions of this contribution; and at the IEEE's sole discretion to permit others to reproduce in whole or in part the resulting IEEE Standards publication. The contributor also acknowledges and accepts that this contribution may be made public by IEEE 802.16.	
Patent Policy	The contributor is familiar with the IEEE-SA Patent Policy and Procedures: http://standards.ieee.org/guides/bylaws/sect6-7.html#6 and http://standards.ieee.org/guides/opman/sect6.html#6.3 . Further information is located at http://standards.ieee.org/board/pat/material.html and http://standards.ieee.org/board/pat/ .	

Primitives concerning interference control and network-based DFS

Mariana Goldhamer

Alvarion Ltd.

Introduction

This contribution provides primitives instead of the CXP messages 11-18 and 35-38 (33-36 according to the messages in-text numbering).

Table h8—CX message primitives codes

Code	CXP Message Primitive Name	CXP-	Protoc	Direction	Conne	SAP type	Precedence	Reliability
		Message Type	ol type		ction			
		Type over the						
		backhau						
		1						
0	Reserved	_		_				
1	Search Neighbors Request (M-CX-SRC-REQ)	CX-REQ	TCP	BS IS ->BSIS	Basic	M-SAP	Low	<u>High</u>
2	Search Neighbors Response (M-CX-SRC-RSP)	CX-RSP	TCP	BSIS->BS IS	Basic	M-SAP	Low	<u>High</u>
3	BSD	CX-REQ	n/a	BS > SS	Broade			
<u> </u>					ast			
4	SSURF	CX-REQ	n/a	SS -> BS	Basic			
5	Leaving Neighborhood Indication (M-CX-LV-NBR-IND)	CX-REQ	TCP	BS-> BSIS	Basic	M-SAP	Low	<u>High</u>
6	Leaving Neighborhood ReplyResponse (M-CX-LV-NBR-RSP)	CX RSP	TCP	BSIS->BS	Basic	M-SAP	<u>Low</u>	<u>High</u>
7	Add Coexistence Neighbor Request (M-CX-ADD-NBR-REQ)	CX-REQ	TCP	BS->BS	Basic	M-SAP	Low	<u>High</u>
8	Add Coexistence Neighbor Responseply (M-CX-ADD-NBR-RSP)	CX-RSP	TCP	BS->BS	Basic	M-SAP	<u>Low</u>	<u>High</u>
9	Delete Coexistence Neighbor Request (M-CX-DEL-NBR-REQ)	CX-REQ	TCP	BS->BS	Basic	<u>M-SAP</u>	<u>Low</u>	<u>High</u>
10	Delete Coexistence Neighbor ReplyResponse (M-CX-DEL-NBR-RSP)	CX-RSP	TCP	BS->BS	Basic	<u>M-SAP</u>	<u>Low</u>	<u>High</u>
11	Get_Param_For_Radio_Signature_Request_(C-CX-R-SIG-REQ)	CX REQ	UDP	BS->BS	Basic	<u>C-SAP</u>	<u>High</u>	<u>Low</u>
12	Get_Param_For_Radio_Signature_ReplyResponse (C-CX-R-SIG-RSP)	CX-RSP	UDP	BS->BS	Basic	<u>C-SAP</u>	<u>High</u>	<u>Low</u>
13	Evaluate_Interference_Request_(C-CX-EV-INTRF-REQ)	CX-REQ	UDP	BS->BS	Basic	<u>C-SAP</u>	<u>High</u>	<u>Low</u>
14	Evaluate_Interference_ReplyResponse (C-CX-EV-INTRF-RSP)	CX-RSP	UDP	BS->BS	Basic	C-SAP	<u>High</u>	Low

IEEE C802.16h-08/027r1

						IEEE C	2802.16h-08	3/02/ <u>r1</u>
15	Work_In_Parallelas Slave_Request_(C-CX-SLAVE-REQ)	CX-REQ	UDP	BS->BS	Basic	<u>C-SAP</u>	<u>High</u>	<u>Low</u>
16	Work_In_Parallelas_Slave_ReplyResponse (C-CX-SLAVE-RSP)	CX-RSP	UDP	BS->BS	Basic	C-SAP	<u>High</u>	Low
17	Reduce_Power_or_Quit_Sub_Frame_Request <u>(C-CX-RED-PWR-REQ)</u>	CX-REQ	UDP	BS->BS	Basic	<u>C-SAP</u>	<u>High</u>	Low
18	Reduce_Power_or_Quit_Sub_Frame_ReplyResponse (C-CX-RED-PWR-RSP)	CX RSP	UDP	BS->BS	Basic	<u>C-SAP</u>	<u>High</u>	Low
19	CMI_Interference_Resolution_Indication_(C-CX-INTRF—RES-IND)	CX-REQ	UDP	BS->BS	Basic	<u>C-SAP</u>	<u>High</u>	Low
20	CMI_Interference_Resolution_Response (C-CX-INTRF-RES-RSP)	CX-RSP	UDP	BS->BS	Basic	<u>C-SAP</u>	<u>High</u>	Low
21								
22								
23	Channel Switch Request (C-CX-CH-SWTCH-REQ)	CX-REQ	TCP	BS->BS	Basic	<u>C-SAP</u>	<u>Low</u>	<u>High</u>
24	Channel Switch ReplyResponse (C-CX-CH-SWTCH-RSP)	CX-RSP	TCP	BS->BS	Basic	<u>C-SAP</u>	Low	<u>High</u>
25	Token Advertise Request (C-CX-CT-CX-ADV-REQ)	CX-REQ	TCP	BS->BS	Broade ast	<u>C-SAP</u>	<u>Low</u>	<u>High</u>
26	Token Advertise Response (C-CX-CT-CX-ADV-RSP)	CX-RSP	TCP	BS->BS	Basic	C-SAP	Low	<u>High</u>
27	Token Negotiation Request (C-CX-CT-CX-NEG-REQ)	CX-REQ	TCP	BS->BS	Basic	<u>C-SAP</u>	<u>Low</u>	<u>High</u>
28	Token Negotiation Response (C-CX-CT-CX-NEG-RSP)	CX-RSP	TCP	BS->BS	Basic	<u>C-SAP</u>	<u>Low</u>	<u>High</u>
29	Token Resource Allocation Request (C-CX-CT-CX-RA-REQ)	CX-REQ	TCP	BS->BS	Basic	C-SAP	Low	<u>High</u>
30	Token Resource Allocation Response (C-CX-CT-CX-RA-RSP)	CX-RSP	TCP	BS->BS	Basic	<u>C-SAP</u>	Low	<u>High</u>
31	CT-CX-ADPD	CX-RSP	TCP	BS >BS	Multica st			
32	CT-CX-ACK	CX-RSP	TCP	BS->BS	Basic			
33	CT CX NTF	CX RSP	TCP	BS->BS	Basic			
34	<u>Token Frame Status Update Indication (M-CX-CT-CX-FRSU-IND)</u>	CX-RSP	TCP	BS->BS	Broade ast	M-SAP	<u>Low</u>	<u>High</u>
35	Regulatory Authority Request (M-CX-REG-AUTH-REQ)	CX-REQ	TCP	RAIS ->BS IS	Basic	M-SAP	<u>Low</u>	<u>High</u>
36	Regulatory Authority Response (M-CX-REG-AUTH-RSP)	CX-RSP	TCP	BS IS ->RAIS	Basic	M-SAP	Low	<u>High</u>
37	FREQ_AVOIDANCE Request (C-CX-FRQ-AV-REQ)	CX-REQ	TCP	BSIS-BS	Basic	<u>C-SAP</u>	Low	<u>High</u>
38	FREQ_AVOIDANCE Response (C-CX-FRQ-AV-RSP)	CX-RSP	TCP	BS-BSIS	Basic	<u>C-SAP</u>	Low	<u>High</u>
39	Master sub-frame Switch Request (C-CX-M-SWTCH-REQ)	CX-REQ	TCP	BS->BS	Basic	<u>C-SAP</u>	<u>Low</u>	<u>High</u>
40	Master sub-frame Switch ReplyResponse (C-CX-M-SWTCH-RSP)	CX-RSP	TCP	BS->BS	Basic	<u>C-SAP</u>	<u>Low</u>	<u>High</u>
41	OCSI back_off request message (C-CX-OCSI-BOFF-REQ)	CX-REQ	TCP	BS->BS	Basic	<u>C-SAP</u>	<u>Low</u>	<u>High</u>
42	OCSI back_off response message (C-CX-OCSI-BOFF-RSP)	CX-RSP	TCP	BS->BS	Basic	<u>C-SAP</u>	<u>Low</u>	<u>High</u>
43-255	reserved							
		Table		-		-		

Table h8—

Text changes

1. Introduce the following parameters in Table h9:

Master sub-frame ID

The ID on the Master sub-frame in the CX-Frame: 0,1,2.

2. Modify the text between the pages 155, L33 and 159, L26 according to the changes below

15.6.1.11 Get_Param_For_Radio_Signature_Request (C-CX-R-SIG-REQ)message

Messages between BSs, used to request the up-dated list of parameters

Parameter: none

Function:

This primitive is used by a Base Station or by a BS to request another BS to clarify the parameters used for the transmission of its Radio Signatures.

Semantics:

C-CX-R-SIG-REQ

```
Destination: BS

Attribute List:

(
Null
)
```

When generated:

• It should be generated before the interpretation of the measured Radio Signatures

Effect of Receipt

• BS should transmit the message based on the C-CX-R-SIG-RSP primitive.

15.6.1.12 Get_Param_For_Radio_Signature_ResponseReply_message_(C-CX-R-SIG-RSP)

Function:

This primitive is used by a BS to indicate which are powers, antenna gains, etc used for the transmission of its Radio Signatures.

Semantics:

```
M-CX-SRC-RSP

(
Destination: BS

Attribute List:
(
GPS coordinates
Channel Center Frequency(ChannelCenterFrequency)
Channel Width (ChW)
Maximum Power to be used
Transmit antenna type (1 – omni, 2 – directional)
Transmit antenna gain (dBi)
Number of distinct BS configurations
Number of SSs
MAC Frame number
)
```

The attribute list significance for this primitive is presented in Table h27.

Messages between BSs, reply to the Get_Param_Request

Table h27—Get Param Reply Parameter set

Attribute	Contents
GPS coordinates	The GPS coordinates of the IBSBS
Channel Center Frequency(ChannelCenterFrequency)	in 10kHz
Channel Width (<i>ChW</i>)	in 10kHz
Maximum Power to be used	Electrical transmitted power in dBm
Transmit antenna type (1 – omni, 2 – directional)	
Transmit antenna gain (dBi)	
MAC Frame number	Requested MAC Frame number to place the Radio- signature (see the MAC Frame numbering starting from- the absolute time)
Number of distinct BS configurations	Number of distinct BS configurations, for different combinations of powers and beam directions, to be used for radio signatures (<20)
Number of SSs	Total number of SSs to-which will be used for radio signatures (<200)
Type of sub-frame allocation	The type of sub-frame scheduling (-15.4.1.2)
MAC Frame number	The first MAC Frame number which contains the Master sub-frame

Table h27—

When generated:

• It should be generated as response to the message based on the **C-CX-R-SIG-RSP** primitive.

Effect of Receipt

• BS can use the information for parametric calculations of the interference from the BS.

15.6.1.13 Evaluate_Interference_Request <u>(C-CX-EV-INTRF-REQ)message</u>

Function:

A message sent by This primitive is used by a BS for requesting other BSs in the community to either transmit their Radio Signatures or to be silent, in order to coordinate their operation during this measurement. This measurement allows to evaluate the maximum aggregated co-channel and adjancent channel interference. The message is sent to every Base Station in the Community, indicating either the request to send the Radio Signature or to insert Gap DIUC/UIUC interval for the duration of the Radio Signature. Alternatively, a BSIS-can broadcast the message to an IP-multicast group including all the BSs in the community. The Radio signature may be transmitted by the BS or by the associated SSs. In case of the Radio Signature transmission by the BS, which is denoted as RBS, 20 different radio signatures are defined, which may differ due to Beam Forming or power concentration on specific sub-channels. The various RBS signatures are identified by the configuration number. The various SS signatures are identified by the RSS number, which runs from 1 to 199. The message is indicating the MAC Frame number, the offset from its start and the duration of the requested Radio Signature time-slot. A number of radio signatures may be concatenated, under the constraint that their total duration, including the propagation delays, does not exceed the total time-slot duration. It is recommended that this duration will be lower than 1ms. The time-slot shall use the DL sub-frame for BS signatures and UL sub-frame for SS signatures. The Radio Signature should be transmitted using operational characteristics.

Semantics:

```
C-CX-EV-INTRF-REQ

Destination: BS

Attribute List:

GPS coordinates

Channel Center Frequency(ChannelCenterFrequency)

Channel width

Number of concatenated signatures

Radio signature type

Gap DIUC/UIUC insertion

MAC Frame number

Time shift from the MAC Frame start

Duration of the time-slot
```

____)

The attributes are indicated in the *Evaluate_Interference_Request Parameter* set.

Table h28—Evaluate_Interference_Request Parameter set

Attribute	Contents
GPS coordinates	The GPS coordinates of the IBS_BS
Channel Center Frequency(ChannelCenterFrequency)	Channel Center Frequency of the requesting BS, for sending the Radio signature (see $8.5.1$)
Channel width	Channel width of the Requesting BS, in units of 10kHz
Number of concatenated signatures	The number of concatenated radio signatures in a time-slot = N
Radio signature type	List with N values
Gap DIUC/UIUC insertion	Gap DUIC/UIUC insertion for this system or systems which do not comply with
MAC Frame number	MAC Frame number for sending the radio signature
Time shift from the MAC Frame start	Start of the signature slot or Gap interval, as offset from the MAC Frame start, in microseconds
Duration of the time-slot	Duration of the signature slot or Gap interval, in microseconds; the duration of the Gap interval may be higher than the duration of the Radio signature slot, in order to cover the propagation delays. The duration of the time-slot shall be less than 1ms.

Table h28—

When generated:

• When a Radio Signature measurement is requested

Effect of Receipt

• BS shall send C-CX-EV-INTRF-RSP

MAC Frame number

15.6.1.14 Evaluate Interference Response (C-CX-EV-INTRF-RSP)Reply message

Function:

<u>This primitive is used A message sent</u> by the <u>BS to existing Master BSs</u>, reply to the Evaluate_Interference_Request. It provides the timing and the identification of the scheduled radio signatures.

Semantics:

C-CX-EV-INTRF-RSP (Destination: BS Attribute List: (Acceptance indication

Time shift from the MAC Frame start
Duration of the time-slot
Number of concatenated signatures
Two field structure

)

The attributes are indicated in the *Evaluate_Interference_Response_Parameter* set.

Table h29—Evaluate_Interference_Reply_Response_Parameter set

Attribute	Contents
Acceptance indication	Acceptance code: 1, if the request is fully accepted 2, if the request is rejected 3, if the requested will be executed at a different time; in this case the message will supplementary include the following three fields indicating when will be transmitted the radio signatures.
MAC Frame number	MAC Frame number for sending the radio signature
Time shift from the MAC Frame start	Start of the signature slot or Gap interval, as offset from the MAC Frame start, in microseconds
Duration of the time-slot	Duration of the signature slot or Gap interval, in microseconds; the duration of the Gap interval may be higher than the duration of the Radio signature slot, in order to cover the propagation delays.
Number of concatenated signatures	The number of structures in the list
Two field structure	{ - Offset from the start of the signature slot, in microseconds (8 bits) - Radio Signature type (8 bits) }

Table h29—

When generated:

• When a Radio Signature measurement was requested

Effect of Receipt

•—The receiving BS shall send C-CX-EV-INTRF-ACK.

15.6.1.15 Work_InAs_ParallelSlave_Request (C-CX-SLAVE-REQ)message

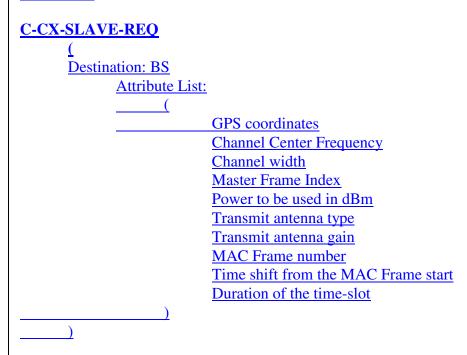
Function:

A message This primitive is sent by a new BS to request the use an existing Master sub-frame as Slave. In general, the Master BS will evaluate the interference created by the requesting BS before answering this request. , to a BS already acting as Master in the specific sub-frame, and requesting the existing BS to evaluate its interference.

If more than one Base Station is using the sub-frame as Master, the IBS will send this message to every BS separately.

The Radio Signature will be transmitted during the claimed Master sub-frame and will consist of a DL sub-frame, starting with the first zone using the mandatory permutation (if applicable) and continuing with other used zones and their permutations. Each zone will be transmitted using the operational power.

Semantics:



The attributes are indicated in the *Work_In_Paralel_Request Parameter* set.

Table h30—Work In Paralel Request Parameter set

Attribute	Contents
GPS coordinates	The GPS coordinates of the IBS
Channel Center Frequency(ChannelCenterFrequency)	Channel Center Frequency of the requesting BS, for sending the Radio signature (see $8.5.1$)
Channel width	Channel width_of the requesting BS for sending the Radio Signature, in 10kHz unit
Master Frame Index	
Power to be used in dBm	
Transmit antenna type (1 – omni, 2 – directional)	
Transmit antenna gain (dBi)	
MAC Frame number	Requested MAC Frame number to place the BS Radio Signatures (see the MAC Frame numbering starting from the absolute time)
Time shift from the MAC Frame start	Start of the claimed Master sub-frame, relative to start of the mentioned MAC frame, in μs
Duration of the time-slot	Duration of the Radio signature (shall be shorter than the claimed subframe duration), in μs

Table h30—

When generated:

• When an IBS enters a system or when a BS decides to increase the time resource.

Effect of Receipt

• The receiving BS shall respond with C-CX-SLAVE-RSP.

15.6.1.16 Work Asin SlaveParallel Response (C-CX-Slave-RSP)Reply message

Function:

<u>This primitive is A message</u> sent by a existing Master BS in response to the Work_<u>InAs_ParallerSlave_Request message.primitive.</u>

Semantics:

```
C-CX-SLAVE-RSP

(
Destination: BS

Attribute List:

(
Channel Center Frequency

Channel width

Receive antenna type (1 – omni, 2 – directional)

Receive Antenna Gain

Acceptance indication

Request for reduction of the transmit power, in dB
```

The attributes are indicated in the Work_As_Slave_Response Parameter set.

Table h31—Work InAs ParallelSlave ResponseReply Parameter set

Attribute	Contents
Channel Center Frequency (Channel Center Frequency)	Channel identifier of the responding OBS
Channel widith	Channel width of the responding-OBS Master BS
Receive antenna type (1 omni, 2 directional)	For the OBS Master BS
Receive Antenna Gain	For the <u>OBSMaster BS</u>

Acceptance indication	1:=Acceptance 2 = Rejection 3 - Accepted if the IBS transmit power is reduced
Request for reduction of the transmit power, in dB	indicates the request for transmit power reduction, in dB

Table h31—

When generated:

• When C-CX-<u>SLAVE-REQ</u> was received.

Effect of Receipt

• The receiving BS shall respond with C-CX-SLAVE-ACK.

15.6.1.17 Reduce Power or Quit Sub Frame Request (C-CX-RED-PWR-REQ) message

Function:

A message This primitive is sent by an operating Base Station, using the sub-frame as Master, in order to request the anothernewer Base Station to cease the operation as Master or Slave in the current sub-frame. Supplementary, the message primitive may indicate the power reduction for accepting the Base Station to use the sub-frame as Slave.

Semantics:

```
C-CX-RED-PWR-REQ

(
Destination: BS

Attribute List:

Channel Center Frequency
Channel width
Master sub-frame ID
Number of concatenated structures
Two field structure
)
```

The attributes are indicated in the *Reduce_Power_or_Quit_Sub_Frame_Request Parameter* set.

Table h32—Reduce Power or Quit Sub Frame Request Parameter set

rable noz—nedace_rower_or_gant_oab_rranc_nequest rarameter set					
Attribute	Contents				
Channel Center Frequency (Channel Center Frequency)	Channel Center Frequency of the requesting BS, in 10kHz unit				
Channel width	Channel width of the requesting BS, in 10kHz unit				
MAC Frame number-Master sub-frame ID	MAC Frame number containing the Master sub-frame The Master sub-frame used by the requesting BS				

Time shift from the MAC Frame start	Start of the claimed Master sub-frame, relative to start of the mentioned MAC frame, in μs
Duration of the time slot	Duration of the sub-frame
Number of concatenated structures	
Two field structure	{ - Radio Signature identifier (8bits) - Reduction of transmit power for operating in parallel; 255 dB has the significance of a request to STOP using the sub-frame (8 bits) }

Table h32—

When generated:

• When a Master BS perceives a too high interference

Effect of Receipt

• The receiving BS shall respond with C-CX-RED-PWR-RSP.

15.6.1.18 Reduce Power or Quit Sub Frame Reply messageResponse (C-CX-RED-PWR-RSP)

Function:

A message This primitive is sent by a new-Base Station, in response to the old-Master Base Station's Quit_Sub_Frame_RequestC-CX-RED-PWR-REQ messageprimitive. The message This primitive indicates the actual power reduction for the requested signatures.

Semantics:

C-CX-RED-PWR-RSP (Destination: BS Attribute List: Channel Center Frequency Channel width Number of concatenated structures Two field structure

The attributes are indicated in the *Reduce_Power_or_Quit_Sub_Frame_Reply Parameter* set.

Table h33—Reduce Power or Quit Sub Frame Reply Parameter set

Attribute	Contents
Channel Center Frequency (Channel Center Frequency)	Channel Center Frequency of the replying BS
Channel width	Channel width of the replying BS, in units of 10kHz

Number of concatenated structures	
Two field structure	{ - Signature identifier (8bits) - Reduction of transmit power for operating in parallel; 255 dB has the significance of a request to STOP using the sub-frame (8 bits) }

Table h33—

When generated:

• Following a C-CX-RED-PWR-REQ

Effect of Receipt

- The receiving BS shall respond with C-CX-RED-PWR-ACK.
- 3. Modify the text between page 170, L50 and page 173, L18 as shown below:

15.6.1.33 Regulatory Authority Request Message

The Regulatory Authority (RAIS) communicates to BSIS which are the operating parameters of the service to be protected, the date and time requested for protection, the area of protection, etc. The message is sent separately for each application to be protected. This message is also used for the administration (policy) of credit token for CT-CXP.

Attributes are show in Regulatory Authority Request attributes

Table h48—Regulatory Authority Request Message attributes

Attribute	Contents
Radio Application identifier	Radio Application identifier
Tx power	Tx power (EIRP) of the application to be protected
Antenna type	Of the application to be protected, same for Tx and Rx
Antenna gain	Of the application to be protected, same for Tx and Rx
Antenna direction	Of the application to be protected, same for Tx and Rx
Latitude	The latitude information of the center of the area to be protected.
Longitude	The longitude information of the center of the area to be protected.
Altitude	The altitude information of the center of the area to be protected.
Maximum coverage	Required radius of the protection area (optional) for a transmitter- power of 1W EIRP
Number of structures	Number of elements of the following seven fields structures
Number of TLVs in a structure	7
ChannelCenterFrequency of the transmit- channel	Center frequency of Tx operation of the protected application
Channel width of the transmit channel	Channel width of operation of the protected application

ChannelCenterFrequency of the receive- channel	Center frequency of Rx operation of the protected application
Tx power	Maximum transmitted power in the channel
ACLR	ACLR of the first adjacent channel, for the protected application
ACLR	ACLR of the second adjacent channel, for the protected application
Channel width of the receive channel	Channel width of operation of the protected application
Date	Date of the requested operation start
Absolute time	Hour/min/sec/millisecond of the requested operation start
Long duration	Duration of the requested operation
BSIS destination	Id of the BSIS to be reached by RAIS
Credit token budget	Credit token budget policy per BS covered by the BSIS
Negotiation mode	Negotiation mode(s) policy applicable BSs covered by the BSIS
Pricing method	Pricing methods(s) policy applicable BSs covered by the BSIS
Credit token policy (reserved)	Reserved field as additional material to further administrate the credit token usage for CT CXP.

Table h48—

15.6.1.34 Regulatory Authority Response Message

The BSIS responds to the RAIS to Regulatory Authority Request with a Regulatory Authority Response message.

The messages specify, as confirmation, the date and time at which the requested protection will take place. The attributes are shown in *Regulatory Authority* Response attributes.

Table h49—Regulatory Authority Response attributes

Attribute	Contents
Radio Application identifier	Radio Application identifier
Date	Date of the requested operation start
Absolute time	Hour/min/sec/millisecond of the requested operation start
Long duration	Duration of the requested operation

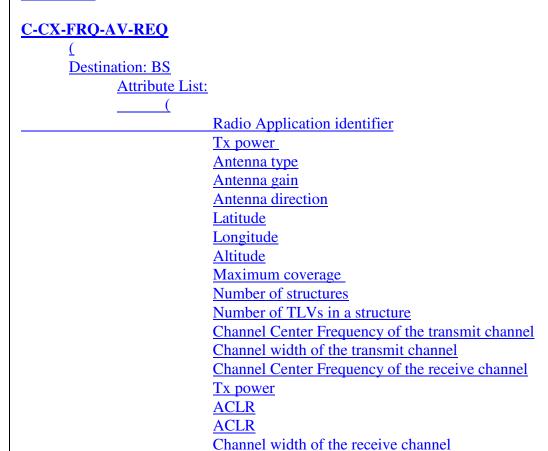
Table h49—

15.6.1.35 FREQ_AVOIDANCE Request (C-CX-FRQ-AV-REQ) Message

Function:

The <u>BSIS_RAIS</u> communicates to BS which are the operating parameters of the application to be protected, the date and time requested for protection, the area of protection, etc. The <u>message primitive</u> is sent separately for each application to be protected.

Semantics:



Date

Absolute time Long duration

Attributes are show in *FREQ_AVOIDANCE Request* Message attributes. The BSIS can adapt the parameters received in the Regulatory Authority Request message to the BS specific radio capability (ACLR, selectivity, etc.)

Table h50—FREQ AVOIDANCE Request Message attributes

Attribute	Contents
Radio Application identifier	Radio Application identifier
Tx power	Tx power (EIRP) of the application to be protected
Antenna type	Of the application to be protected, same for Tx and Rx
Antenna gain	Of the application to be protected, same for Tx and Rx

Antenna direction	Of the application to be protected, same for Tx and Rx
Latitude	The latitude information of the center of the area to be protected.
Longitude	The longitude information of the center of the area to be protected.
Altitude	The altitude information of the center of the area to be protected.
Maximum coverage	Required radius of the protection area (optional) for a transmitter power of 1W EIRP
Number of structures	Number of elements of the following seven fields structures
Number of TLVs in a structure	7
ChannelCenterFrequency of the transmit channel	Center frequency of Tx operation of the protected application
Channel width of the transmit channel	Channel width of operation of the protected application
ChannelCenterFrequency of the receive channel	Center frequency of Rx operation of the protected application
Tx power	Maximum transmitted power in the channel
ACLR	ACLR of the first adjacent channel, for the protected application
ACLR	ACLR of the second adjacent channel, for the protected application
Channel width of the receive channel	Channel width of operation of the protected application
Date	Date of the requested operation start
Absolute time	Hour/min/sec/millisecond of the requested operation start
Long duration	Duration of the requested operation

Table h50—

When generated:

• Following a change in the SSU operation or when is needed to up-date the requests of the RAIS.

Effect of Receipt

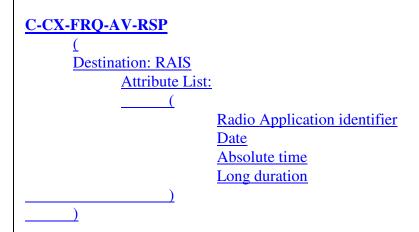
• The receiving BS shall respond with C-CX-FREQ-AV-RSP.

15.6.1.36 FREQ_AVOIDANCE Response (C-CX-FREQ-AV-RSP)Message

Function:

The BS responds to the BSIS RAIS to FREQ_AVOIDANCE Request with a FREQ_AVOIDANCE Response message.

The messages specify, as confirmation, the date and time at which the requested protection will take place. **Semantics:**



The attributes are shown in FREQ_AVOIDANCE Response attributes.

Table h51—FREQ_AVOIDANCE Response attributes

rable not Triba_AvoidAnot response autibates		
Attribute	Contents	
Radio Application identifier	Radio Application identifier	
Date	Date of the requested operation start	
Absolute time	Hour/min/sec/millisecond of the requested operation start	
Long duration	Duration of the requested operation	

Table h51—

When generated:

• After the RAIS request.

Effect of Receipt

- The receiving BS shall respond with C-CX-FREQ-AV-ACK.
- 4. elete from Table h9 the attribute "type of sub-frame allocation".
- 5. Delete from Table h8 the primitives
 - Regulatory Authority Request (M-CX-REG-AUTH-REQ)
 - Regulatory Authority Response (M-CX-REG-AUTH-RSP).