An Advanced ARQ (A²RQ) on Relay Link for 802.16j

Voice: +81-467-41-2885

Voice: 617-621-{7557, 7527}

Email: {tao, teo, jzhang}@merl.com

Email: kuze.toshiyuki@ah.MitsubishiElectric.co.jp

Fax: +81-467-41-2486

Fax: 617-621-7550

IEEE 802.16 Presentation Submission Template (Rev. 8.3)

Document Number: IEEE C802.16j-06/177 Date Submitted: 2006-11-07 Source:

> *Toshiyuki Kuze*, *Shigeru Uchida, Kentaro Sawa* Mitsubishi Electric Corp. 5-1-1 Ofuna Kamakura, Kanagawa 2478501, JAPAN

Jeffrey Z. Tao, Koon Hoo Teo, Jinyun Zhang Mitsubishi Electric Research Lab

201 Broadway, Cambridge, MA 02139, USA

Venue:

IEEE 802.16 Session #46, Dallas, Texas, USA

Base Document:

None

Purpose:

Propose an advanced ARQ (A²RQ) protocol for 802.16j to improve capacity, delay and reliability performance on relay links. Notice:

This document has been prepared to assist IEEE 802.16. It is offered as a basis for discussion and is not binding on the contributing individual(s) or organization(s). The material in this document is subject to change in form and content after further study. The contributor(s) reserve(s) the right to add, amend or withdraw material contained herein.

Release:

The contributor grants a free, irrevocable license to the IEEE to incorporate material contained in this contribution, and any modifications thereof, in the creation of an IEEE Standards publication; to copyright in the IEEE's name any IEEE Standards publication even though it may include portions of this contribution; and at the IEEE's sole discretion to permit others to reproduce in whole or in part the resulting IEEE Standards publication. The contributor also acknowledges and accepts that this contribution may be made public by IEEE 802.16.

IEEE 802.16 Patent Policy:

The contributor is familiar with the IEEE 802.16 Patent Policy and Procedures <<u>http://ieee802.org/16/ipr/patents/policy.html</u>>, including the statement "IEEE standards may include the known use of patent(s), including patent applications, provided the IEEE receives assurance from the patent holder or applicant with respect to patents essential for compliance with both mandatory and optional portions of the standard." Early disclosure to the Working Group of patent information that might be relevant to the standard is essential to reduce the possibility for delays in the development process and increase the likelihood that the draft publication will be approved for publication. Please notify the Chair <<u>mailto:chair@wirelessman.org</u>> as early as possible, in written or electronic form, if patented technology (or technology under patent application) might be incorporated into a draft standard being developed within the IEEE 802.16 Working Group. The Chair will disclose this notification via the IEEE 802.16 web site <<u>http://ieee802.org/16/ipr/patents/notices</u>>.

An Advanced ARQ (A²RQ) on Relay Link for 802.16j

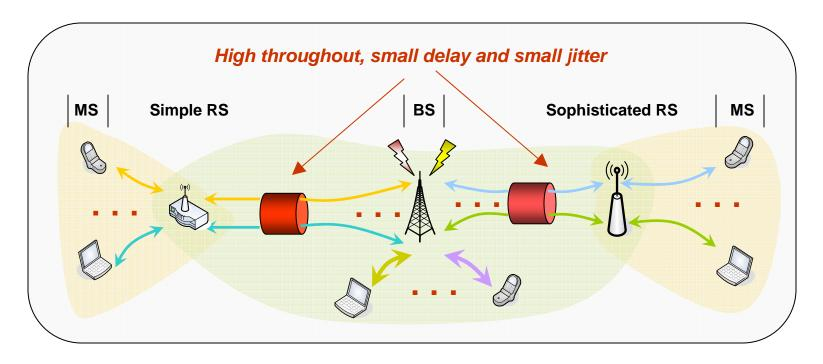
Authors:

Toshiyuki Kuze, Shigeru Uchida, Kentaro Sawa Mitsubishi Electric Corp 5-1-1 Ofuna Kamakura, Kanagawa 2478501, Japan

Jeffrey Z. Tao, Koon Hoo Teo, Jinyun Zhang Mitsubishi Electric Research Lab 201 Broadway Cambridge, MA 02139

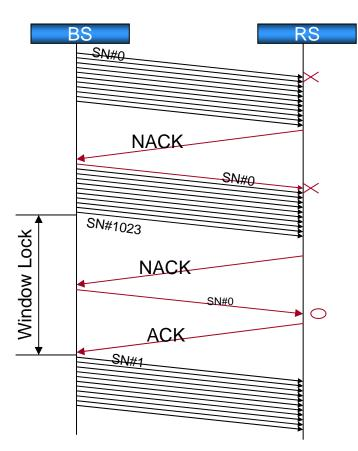
Concept of Advanced ARQ (A²RQ)

- Relay stations have to share radio resources with mobile stations.
- Relay links have to carry traffic initiated from or terminated at all the MSs associated with it.
- To avoid becoming a bottleneck, it has to deliver high throughput, low delay/jitter, and high reliability.
- The concept of "advanced ARQ" is to provide reliable transmission, moderate to high throughput improvement while minimizing delay and delay jitter on relay links.



Problem of G-ARQ #1: *Window Lock*

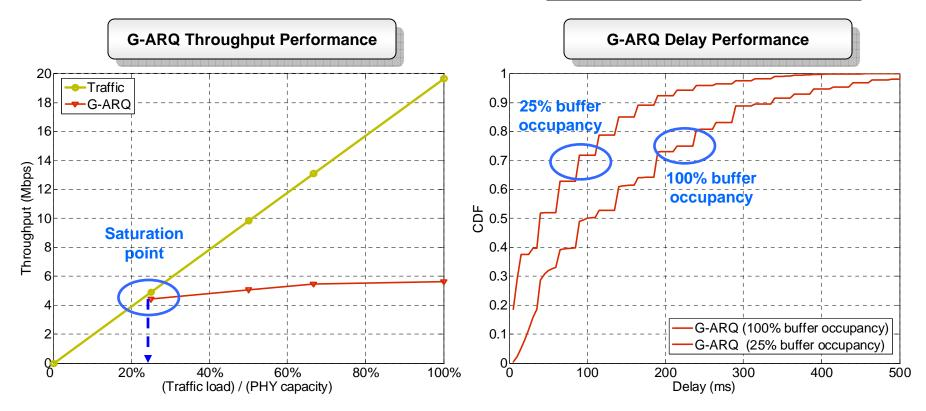
- Window lock in G-ARQ:
 - In the presence of heavy traffic load, the transmitter will consume its ARQ window very quickly and has to wait an excessively long period of time for the acknowledgement before it can proceed with transmission/retransmission.



Problem of G-ARQ #1: *Window Lock*

- The window lock causes the network to experience:
 - Suppressed throughput
 - Degraded delay distribution
 - Increased mean delay and jitter

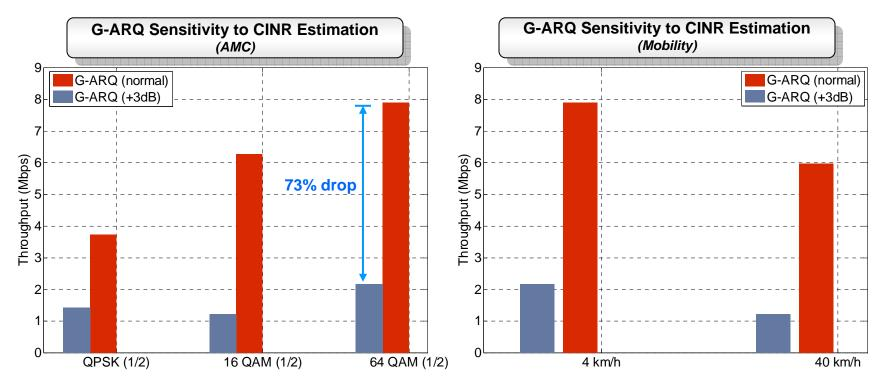
Simulation condition		
Parameter	Value	
ARQ Window Size	1024	
ACK Period	10 Frames	
ARQ Block Size	128 Bytes	
Requested BER	10 ⁻³	



Problem of G-ARQ #2: Sensitivity to CINR

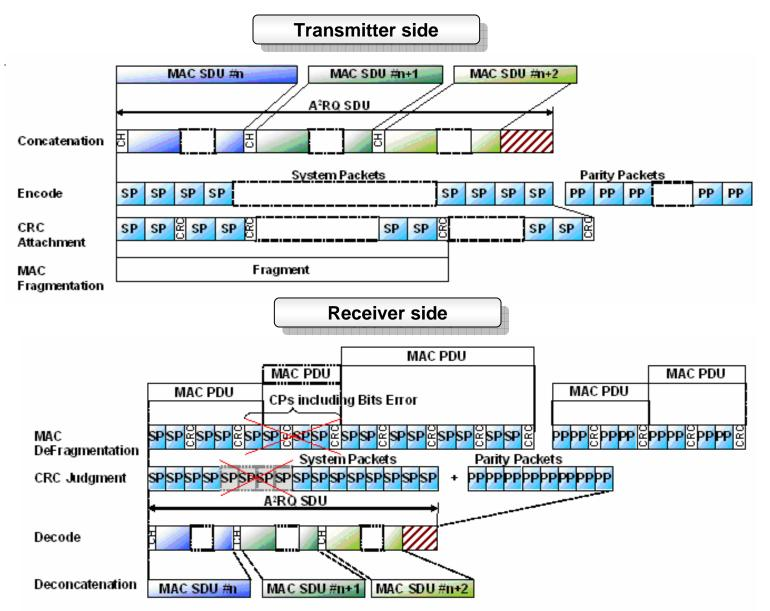
- The system performance is highly sensitive to the CINR estimation.
 - A slight shift of CINR estimation may cause *significant* throughput drop.

Simulation condition		
Parameter	Value	
Velocity	0km/h, 4/km/h, 40km/h	
Traffic model	Full buffer model	
CINR	Normal, Normal+3dB	



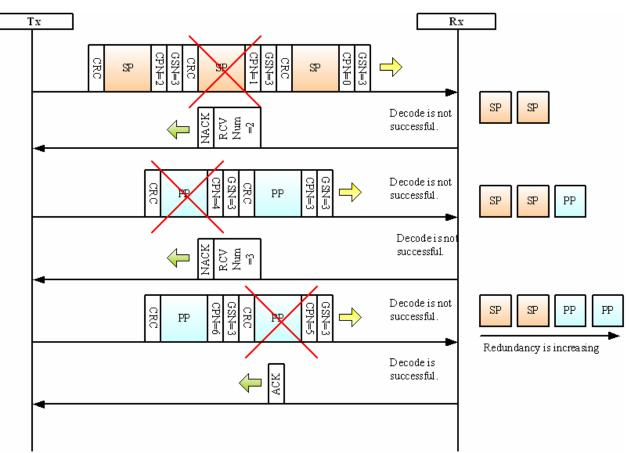
2006/11/6

A²RQ: Basic Data Flow



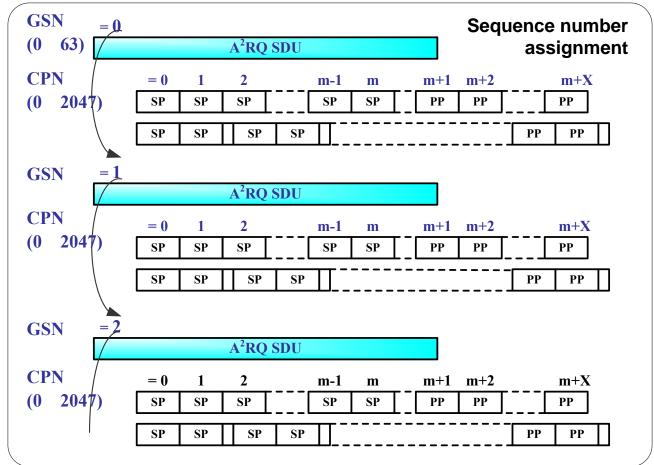
A²RQ: Sequence of Acknowledgement

- Sender transmits parity packets (PPs) in the case of receiving NACK.
- The redundancy is increasing in proportion to the number of received CPs.

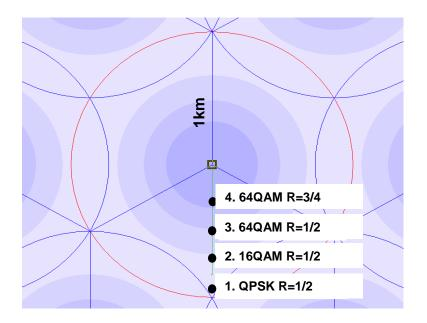


A²RQ: Large Sequence Number Space

- GSN (Group Sequence Number) for A²RQ: [0, 63].
- CPN (Coded Packet Number) for coded packets: [0, 2047].
- Total Window Size
 - A^2RQ : GSN x CPN ($2^5 \times 2^{10} = 2^{15}$)
 - G-ARQ: 1024 (=2¹⁰).



A²RQ: Simulation Conditions

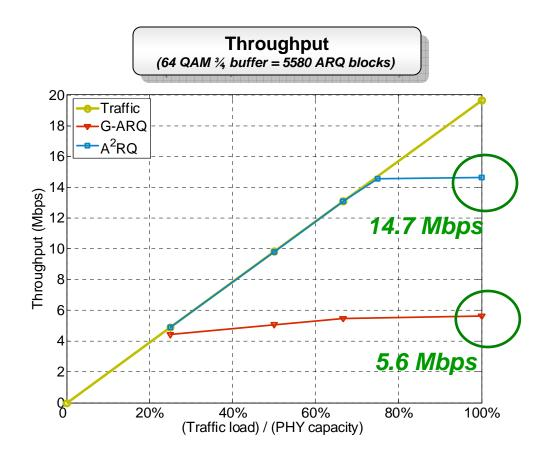


Simulation Condition		
Parameter	Value	
Channel Model	SUI	
Path loss Model	Cost 231	NLOS
Shadowing	Log normal Shadowing	
Cell Number	19 cells	
Number of user	1	Center cell
User Position	1. QPSK R=1/2 2. 16QAM R=1/2 3. 64QAM R=1/2 4. 64QAM R=3/4	Refer to the figure above.

Simulation Condition Cont'				
Center Frequency [GHz]		2.6		
Bandwidth [MHz]		10		
BS Tx Power [W]		10		
Mobility		Fixed Pedestrian Vehicular	0km/h 4km/h 40km/h	
Required BER		10 ⁻³		
Maximum MAC PDU Size		2047		
ACK Period [frame]		10		
G-ARQ	ARQ Window Size	1024		
	ARQ Block Size	128		
A-ARQ	Max CP Size [Byte]	128		
	Num of Initial PP	0	First transmission attempt	
	Num of additional PP	9	Subsequent transmission contingent upon the failure of initial transmission	
MAC Sch	neduler	PF		
Traffic Load Factor [%]		100,66,50, 33,25		
Simulation time		5100 frames		

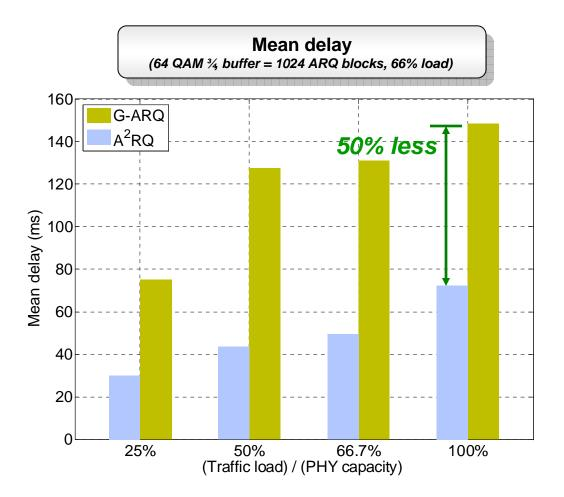
A²RQ: Throughput Performance

- Major findings (ACK period = 10 frames):
 - G-ARQ seriously suffers from the window lock effect, while A²RQ does not.
 - A²RQ significantly outperforms G-ARQ (2.6 times higher)



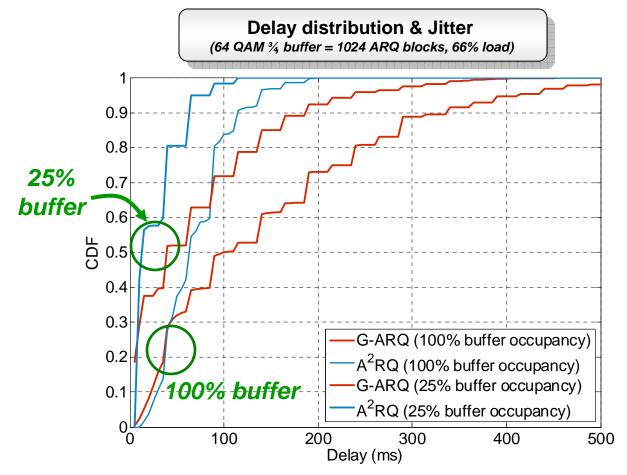
A²RQ: Delay Performance

- Major findings (ACK period = 10 frames):
 - A²RQ has much shorter average delay than G-ARQ.



A²RQ: Jitter Performance

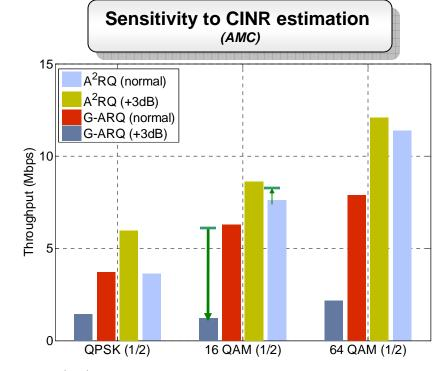
- Major findings (ACK period = 10 frames):
 - G-ARQ: maximum delay is 500 ms
 - A²RQ: maximum delay is 190 ms
 - A²RQ experiences much smaller jitter than G-ARQ.

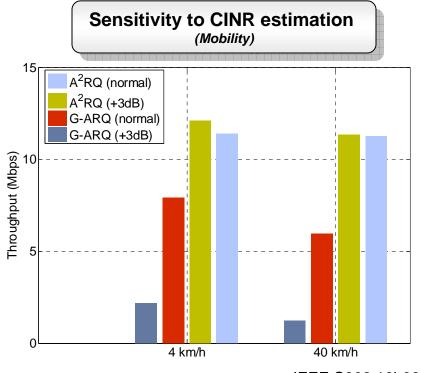


A²RQ: Sensitivity to CINR Estimation

- Major findings (ACK period = 10 frames):
 - A²RQ dampens the undesirable sensitivity to CINR estimation shift
 - When we have 3dB offset, throughput of G-ARQ decreases sharply, while A²RQ maintains a stable performance.

Simulation Condition		
Parameter	Value	
Velocity	0km/h, 4/km/h, 40km/h	
Traffic model	Full buffer model	
CINR	Normal, Normal+3dB	
ACK Period	10 Frames	





IEEE S802.16j-06/177

Key Observations & Summary

- Several severe problems of G-ARQ have been observed, which lead to dismal performance degradation.
 - Window lock
 - Oversensitivity to CINR estimation
- As a result, when G-ARQ is directly applied on relay links, it cannot deliver the throughput, delay and jitter performance as demanded.
- An advanced ARQ (A²RQ) addresses these issues, and consequently can achieve:
 - High throughput
 - Low delay
 - Small jitter
 - Improved reliability
 - With relatively low additional complexity
- To transport aggregated connections/traffic on relay links between BS and RS, A²RQ provides a solution with superior performance.

References

- 1. "IEEE Standard for Local and Metropolitan Area Networks Part 16: Air Interface for Fixed Broadband Wireless Access Systems," IEEE Computer Society and the IEEE Microwave Theory and Techniques Society, October 2004.
- "IEEE Standard for Local and Metropolitan Area Networks Part 16: Air Interface for Fixed Broadband Wireless Access Systems, Amendment 2: Physical and Medium Access Control Layers for Combined Fixed and Mobile Operation in Licensed Bands," IEEE Computer Society and the IEEE Microwave Theory and Techniques Society, February 2006.
- 3. "Harmonized definitions and terminology for 802.16j Mobile Multihop Relay," IEEE 802.16j-06/014r1, October 2006.
- 4. 3GPP R1-060910, "Performance improvement of the rate-compatible LDPC codes", March, 2006.
- 5. T.Kuze, S.Uchida, K.Sawa, A.Otsuka, F.Ishizu, "A Study of Channel Creation Technology for Cognitive Radio Communication", Proc. Commun. Conf. IEICE, '06, B-17-14, pp524, Sept.2006.
- 6. S.Uchida, T.Kuze, A.Otsuka, F.Ishizu, "A Study on Reliable Data Transfer with Erasure Correction Code", Proc. Commun. Conf. IEICE '06, B-17-15, pp525, Sept.2006.