Project	IEEE 802.16 Broadband Wireless Access Working Group < <u>http://ieee802.org/16</u> >					
Title	Link Adaptive Multi-hop Path Management for IEEE 802.16j					
Data	07-Nov-2006					
Submitted						
Source(s)	Hyukjoon Lee, Hyun Park, Yong-Hoon	Voice: +82-11-252-3168				
	Choi, Young-uk Chung, Seung hyong Rhee	Fax: +82-2-915-3168				
		<u>hlee@kw.ac.kr</u>				
	Kwangwoon University	netipark@kw.ac.kr				
	447-1 Wolgye-Dong, Nowon-Gu	<u>yhchoi@kw.ac.kr</u>				
	Seoul, 139-701, Korea	yuchung@kw.ac.kr				
	V 0 I V '1V'	srhee@kw.ac.kr				
	Yong Su Lee, Young-il Kim					
		L7856@etri.re.kr				
	ETRI	<u>yikim@etri.re.kr</u>				
	161, Gajeong-dong, Yuseong-Gu,					
	Daejeon, 305-350, Korea					
Re:	This is a response to Call for Technical Proposals regarding IEEE Project P802.16j.					
Abstract	The document contains technical proposals for IEEE P802.16j that would provid protocols and signaling required for path management and routing in relay mode.					
Purpose	The document is submitted for review by 802.16 Working Group members.					
Notice	Ce This document has been prepared to assist IEEE 802.16. It is offered as a basis for discussion and is no					
	contributing individual(s) or organization(s). The material in this document is subject to change in form and cont					
	further study. The contributor(s) reserve(s) the right to add, amend or withdraw material contained herein.					
Release	The contributor grants a free, irrevocable license to the IEEE	E to incorporate material contained in this contribution, and				
	any modifications thereof, in the creation of an IEEE Standa	rds publication; to copyright in the IEEE's name any IEEE				
	Standards publication even though it may include portions of this contribution; and at the IEEE's sole di					
	permit others to reproduce in whole or in part the resulting IEEE Standards publication. The contributo					
Patent	acknowledges and accepts that this contribution may be made public by IEEE 802.16					
Policy and	The contributor is familiar with the IEEE 802.16 Patent Policy and Procedures < <u>http://ieee802.org/16/ipr/patents/policy.</u>					
Procedures	html>, including the statement "IEEE standards may include the known use of patent(s), including patent applications,					
1100000000000	provided the IEEE receives assurance from the patent holder or applicant with respect to patents essential for compliance					
	with both mandatory and optional portions of the standard. "Early disclosure to the Working Group of patent information					
	that might be relevant to the standard is essential to reduce the possibility for delays in the development process and					
	increase the likelihood that the draft publication will be approved for publication. Please notify the Chair					
	< <u>mailto:chiar@wirelessman.org</u> > as early as possible, in written or electronic form, if patented technology (or					
	technology under patent application) might be incorporated into a draft standard being developed within the IEEE 802.16					
	Working Group. The Chair will disclose this notification via the IEEE 802.16 web site < <u>http://ieee802.org/16/ipr/patents/</u>					
	<u>notices</u> >.					

Link Adaptive Multi-hop Path Management for IEEE 802.16j. Hyukjoon Lee, Hyun Park, Yong-Hoon Choi, Young-uk Chung and Seung Hyong Rhee

Kwangwoon University

1 Introduction

This contribution covers the issues related to relay path management and routing defined in Table of Contents of Task Group Working Document[1]. It describes how multi-hop paths between a base station (MMR-BS) and relay stations (RSs) and between relay stations would be managed. In general, there are two main approaches to manage multi-hop paths among wireless stations, centralized and distributed. The proposed protocol takes a centralized approach where the MMR-BS builds and maintains the optimal tree structure, rooted at itself among the RSs under its control, based on a path metric determined from the radio link quality information collected from RSs (Fig. 1). User/control data can be forwarded along a path that is comprised of the tree edges.

The tree topology has been chosen over the others (e.g. mesh) because of the following reasons:

- We assume traffic between a pair of MSs through one or more RSs is not allowed. That is, all traffic should go through the MMR-BSs.
- With the centralized control of resources, network entry, scheduling, and so on, many control messages are expected to be sent to/from the MMR-BS.

With the network of MMR-BS and RSs in place, network entry for an MS may be performed via one or more RSs.

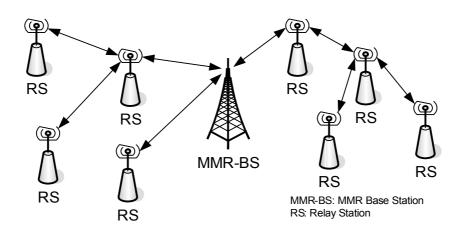


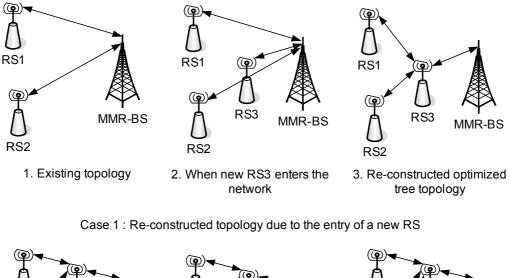
Figure 1 Tree-structured network topology

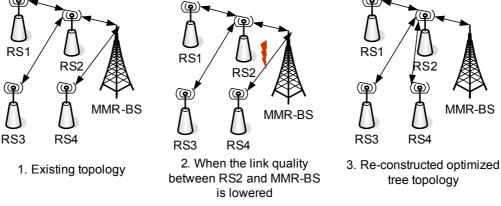
2 Overview of Proposed Solution

The tree-structured networks are built incrementally. Namely, a tree grows as a new RS is introduced in a network. An RS that is subject to enter the network connects to the MMR-BS either directly or through another RS (6.3.9.16 Support for network entry and initialization in relay mode). The entering RS should connect to a single MMR-BS or RS (i.e., a parent node). As a result, a tree-structured network topology

IEEE C802.16j-06/296

would be formed as illustrated in Fig. 1. Introduction of a new RS into the existing network may lead to a situation which requires tree update as exemplified in Fig. 2. Upon network entry, the RS discovers neighbor RSs (*6.3.26 Relay station neighborhood discovery*), obtains their station IDs and determines the radio link quality. These data are sent to the MMR-BS to be used in the tree update operation. The MMR-BS updates a data structure that represents the optimal routing tree using a shortest path algorithm such as the Dijkstra's algorithm. Based on this tree information, the MMR-BS informs all RSs about their parent nodes so that they can re-establish links to other RSs or the MMR-BS. Routing of data would be made along the paths in the tree between the MMR-BS and an RS in accordance with resource allocation (*6.3.5 Scheduling services*).





Case 2 : Re-constructed topology due to the change of the link quality

Figure 2 An example of tree re-construction into an optimal tree

3. Text Proposals

[Insert the following text after 6.3.25 Relay path management and routing:]

6.3.25.1 Path management

6.3.25.1.1 Tree-based path management

The tree-based path management determines minimum cost paths using link cost derived from the values of link quality. The minimum cost paths determined in this way are used for updating connections among RSs. The tree update operation may be performed periodically or on-demand when a certain tree update criteria are met in order to minimize the interruption of on-going data transmissions and the overhead associated with it.

6.3.25.1.1.1 Neighbor station information report

The station IDs of neighbor RSs and the CINR values obtained in the *Relay station neighborhood discovery* operation are inserted in a *neighbor CINR report message* and sent to the MMR-BS on the CQICH. Procedures for the allocation of CQICH and *neighbor CINR report* are illustrated in Fig. 3.

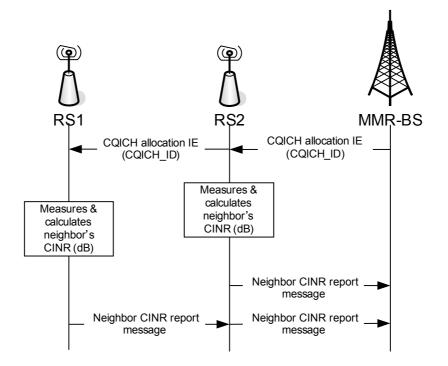


Figure 3 Procedures for the allocation of CQICH and neighbor CINR report

6.3.25.1.1.2 Optimal tree calculation

The MMR-BS collects the radio link quality and station ID information using the operations defined in *6.3.25.1.1.1 Neighbor station information report* in order to compute an optimal tree. It converts the CINR values into link costs and builds a graph structure that represents the complete network topology. The MMR-BS generates a spanning tree which consists of the optimal paths from the MMR-BS to all RSs in terms of radio link quality.

6.3.25.1.1.3 Transmission of tree optimization message

If the shortest path tree has changed, the MMR-BS should inform the RSs such that they could change their connections to another RS or to the MMR-BS. The MMR-BS broadcasts to all RSs a list of RSs that are subject to change their parent nodes using a *tree optimization message*. In the *tree optimization message*, the station IDs of the RSs that are subject to change their parent nodes, the station IDs of the target stations, the *RS network re-entry optimization parameter* that specifies the processes that can be omitted from the *RS network re-entry*.

6.3.25.1.1.4 Network re-entry

Upon receiving the *tree optimization message*, the RS performs the *RS network re-entry* operation to connect to a new parent node only if it has been informed to do so (Fig. 4). Since a re-entering RS must have performed the network entry, the RS can skip some of its processes such as RS basic capability REG/RSP, RS registration REQ/RSP and address acquisition by checking the *RS network re-entry optimization parameter* in order to accelerate the *RS network re-entry*.

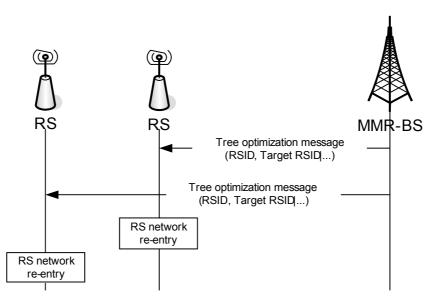


Figure 4 Procedures for the tree optimization and RS network re-entry

[Insert the following text after 6.3.2.3.75 MAC management messages:]

6.3.2.3.75 Neighbor CINR report message

The station IDs of neighbor RSs and the CINR values obtained in the *Relay station neighborhood discovery* operation are inserted in a *neighbor CINR report message* and sent to the MMR-BS on the CQICH.

Syntax	Size	Notes
Neighbor_CINR_Report_Message_Format() {		
Management Message Type=75		
Frame number	8 bits	8 LSB of the frame number

N_reports	8 bits	The number of report elements that the RS sends to the MMR- BS
For(i=0; i <n_reports; i++)="" td="" {<=""><td></td><td></td></n_reports;>		
Measurement indication	4 bits	Bit #0- Report CINR
		Bit #1~3- <i>Reserved</i>
Neighbor station ID	48 bits	
CINR	7 bits	
}		
TLV Encoding Information	variable	TLV specific
}		

[Insert the following text after 6.3.2.3.80 MAC management messages:]

6.3.2.3.80 Tree optimization message

The MMR-BS broadcasts to all RSs a list of RSs that are subject to change their parent nodes using a *tree optimization message* with the station IDs of the RSs that are subject to change their parent nodes, the station IDs of the target stations and the *RS network re-entry optimization parameter* specified.

Syntax	Size	Notes
Tree_Optimization_Message_Format() {		
Management Message Type=80	8 bits	
Broadcast relay symbol	4 bits	
Frame Offset	4 bits	
N_Station	8 bits	
For(i=0; i <n_rs; i++)="" td="" {<=""><td></td><td></td></n_rs;>		
RS network re-entry optimization	3 bits	Bit#0:OmittheRSBasicCapabilityREQ/RSP processBit#1:OmittheRSregistrationREQ/RSP processBit#2:Omittheaddressacquisitionprocess
Station ID	48 bits	
Target station ID	48 bits	
}		
TLV Encoding Information		TLV specific
}		

4. Reference

- [1] IEEE 802.16j-06/017r2, "Table of Contents of Task Group Working Document"
- [2] IEEE Std. 802.16e-2005, "IEEE Standard for Local and metropolitan area networks, Part 16: Air Interface for Fixed Broadband Wireless Access Systems"
- [3] IEEE 802.16j-06/015, "Harmonized Contribution on 802.16j (Mobile Multihop Relay) Usage Models"
- [4] IEEE 802.16j-06/016r1, "Proposed Technical Requirements Guideline for IEEE 802.16 Relay TG"