2007-03-05	3-05 C802.16j-07/				
Project	IEEE 802.16 Broadband Wireless Access Working Group <http: 16="" ieee802.org=""></http:>				
Title	Signaling Scheme for Bandwidth Allocation in MR Network with Distributed Scheduling				
Date Submitted	2007-03-05				
Source(s)	Chen Yuqin Fax:+86-7	6-755-26773000 exd. 6614 755-26773000 exd. u.hongyun@zte.com.cn, usa.com			
Re:	IEEE 802.16j-07/007r2:"Call for Technical comments and contributions regarding IEEE Project P802.16j"				
Abstract	This document presents a signaling scheme for scheduling an 802.16j.	nd bandwidth allocation for IEEE			
Purpose	Propose a signaling scheme for scheduling and bandwidth allcation for IEEE 802.16j				
Notice	This document has been prepared to assist IEEE 802.16. It is offered as a basis for discussion and is not binding on the contributing individual(s) or organization(s). The material in this document is subject to change in form and content after further study. The contributor(s) reserve(s) the right to add, amend or withdraw material contained herein.				
Release	The contributor grants a free, irrevocable license to the IEEE to incorporate material contained in this contribution, and any modifications thereof, in the creation of an IEEE Standards publication; to copyright in the IEEE's name any IEEE Standards publication even though it may include portions of this contribution; and at the IEEE's sole discretion to permit others to reproduce in whole or in part the resulting IEEE Standards publication. The contributor also acknowledges and accepts that this contribution may be made public by IEEE 802.16.				
Patent Policy and Procedures	The contributor is familiar with the IEEE 802.16 <http: 16="" ieee802.org="" ipr="" patents="" policy.html="">, including the statement "I use of patent(s), including patent applications, provided the IEEE receiv applicant with respect to patents essential for compliance with both m standard." Early disclosure to the Working Group of patent information t essential to reduce the possibility for delays in the development process a publication will be approved for publication. Please notify the Chair <ma possible, in written or electronic form, if patented technology (or technol incorporated into a draft standard being developed within the IEEE 802.16 this notification via the IEEE 802.16 web site <http: 16="" ieee802.org="" ipr="" patenterication.<="" td=""><td>res assurance from the patent holder or nandatory and optional portions of the hat might be relevant to the standard is and increase the likelihood that the draft ilto:chair@wirelessman.org> as early as logy under patent application) might be Working Group. The Chair will disclose</td></http:></ma </http:>	res assurance from the patent holder or nandatory and optional portions of the hat might be relevant to the standard is and increase the likelihood that the draft ilto:chair@wirelessman.org> as early as logy under patent application) might be Working Group. The Chair will disclose			

Signaling Scheme for Bandwidth Allocation in MR Network with Distributed Scheduling

Introduction

As described in 16j baseline document IEEE802.16j-06/026r2, the RS with distributed scheduling may transmit a BW request header soon after it receives a BW request header from one of its downstream stations instead of waiting for the actual packets to arrive in order to reduce delay in relaying traffic. This process is depicted in Figure 1.

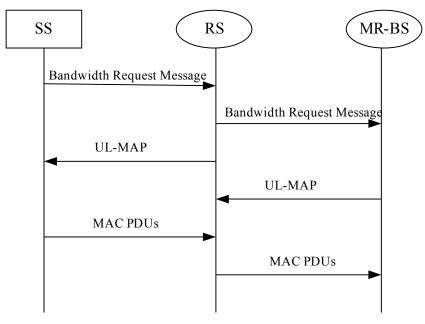


Figure 1 – Reducing latency in relaying traffic by transmitting BW request message on R-UL before packets arrive

For RS with distributed scheduling, such a scenario exists that RS has already received the MAC PDUs from MS or its subordinate RS, but fails to receive the expected uplink bandwidth allocation by MR-BS or superordinate RS for uplink forwarding the received MAC PDU. Figure 2 and Figure 3 illustrates this case.

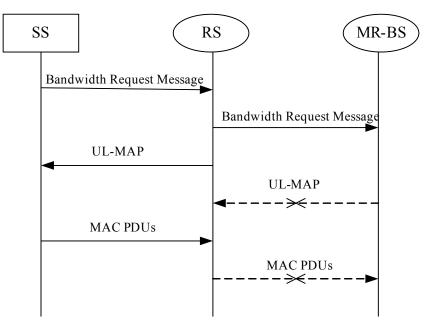


Figure 2 - one example of failure of RS uplink data forwarding

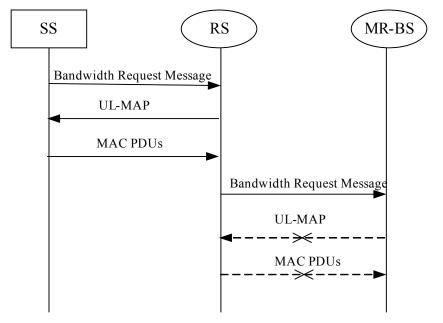


Figure 3 – another example of failure of RS uplink data forwarding

In this case, RS has to buffer the received MAC PDUs for a limited time and continue to request the uplink bandwidth. If MR-BS or superordinate RS still fails to allocate the appropriate uplink bandwidth for RS to forwarding the received MAC PDUs, or the buffer timer of RS expire, RS will have to discard the received MAC PDUs.

So the distributed scheduling scheme between MR-BS and RS can result in the unbalanced resource allocation between MR-BS and RS. This kind of unbalanced resource allocation will cause the unexpected latency of MAC PDUs transfer between MS and MR-BS via RS, even discarding of MS MAC PDUs. Therefore the quality of service of subscribers will be degraded significantly.

We propose a signaling scheme between MR-BS and RSs to inform the superordinate station of a failure in

2007-03-05

establishing an uplink related to the subordinate RS. This signaling scheme can facilitate the superordinate station to timely adjust the scheduling and allocate the appropriate uplink bandwidth for subordinate RS to forwarding the MAC PDUs to MR-BS.

Specific Text change

[Insert the following subclause 6.3.2.3.65]

6.3.2.3.65 MR Uplink Transmission Failure Report message

This message is used by RS to inform the MR-BS or its superordinate RS of a failure in establishing uplink related the RS. This message can be transmitted by RS to MR-BS or its superordinate RS unsolicitedly or periodically. The report period should be determined by subordinate RS itself. This message is transmitted using RS's basic CID.

Syntax		Notes
MR_UL_TRx_Failure_REP message format () {		
Management message type $= xx$		
Size of Discarded PDUs	16	In bytes.
Measurement Frame Duration		In frames.
}		

Table xxx- MR Uplink Transmission Failure Report message format

[Insert the following paragraghs at the end of section 6.3.6.7.1.1]

6.3.6.7.1.1 Bandwidth requests

An RS should buffer the intended MAC PDUs to be delivered to MR-BS or its superordinate RS and start the buffer timer T51. When RS fails to receive expected bandwidth allocation from MR-BS or its superordinate RS for uplink transmission, RS generates a UL Transmission Failure Report. RS sends this failure report to MR-BS or its superordinate RS in the sequent appropriate transmission opportunity. After the buffer timer T51 expires, RS discards the intended MAC PDUs to be uplink delivered.

[Insert the following row in Table 342 in section 10.1]

Table 342—Parameters and constants (continued)

<u>System</u>	<u>Name</u>	Time reference	<u>Minimum</u> <u>value</u>	<u>Default</u> <u>value</u>	<u>Maximum</u> <u>value</u>
<u>RS</u>	<u>T51</u>	Time for RS to buffer the intended MAC PDUs to be uplink delivered.	- =	н	=

C802.16j-07/207

2007-03-05 **References** [1] IEEE802.16j-06/026r2 Baseline Document for Draft Standard for 16j