Technical Feasibility of 4*100G 10km

Yu Xu, Huawei Technologies
Frank Chang, SourcePhotonics
Xinyuan Wang, Huawei Technologies
Jialong Shuai, Huawei Technologies

Supporter

Peter Stassar, Huawei

Ed Ulrichs, Source Photoncis

Winston Way, NeoPhotonics

Kenneth Jackson, Sumitomo

Background Information

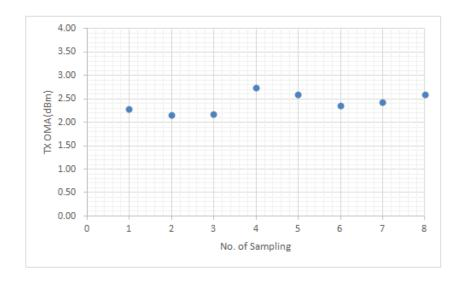
- During the Ad Hoc discussion, the following objectives were proposed.
 - Define single-wavelength 100 Gb/s PHYs for operation over:
 - Duplex SMF with lengths up to at least 2 km
 - Duplex SMF with lengths up to at least 10 km
 - Define four-wavelength 400 Gb/s PHYs for operation over:
 - Duplex SMF with lengths up to at least 2 km
 - Duplex SMF with lengths up to at least 10 km
- As 4*100G PAM4 would be the most difficult to achieve from the technical point of view, in this presentation we want to provide information of the technical feasibility of the proposed objective for "Define four-wavelength 400 Gb/s PHYs for operation over: Duplex SMF with lengths up to at least 10 km"

Solutions

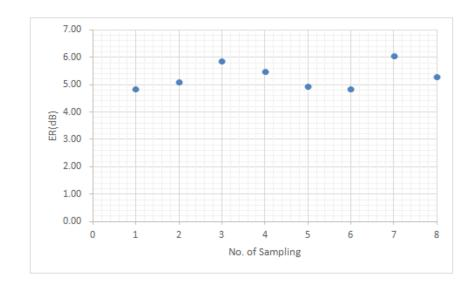
- □ There are several ways to achieve 400G over 10km transmission.
- □ PAM4
 - □ 4*100G PAM4
- Other modulation formats
 - □ 4*100G DMT
 - □ 4*100G Coherent
 - □ 1*400G Coherent
- □ In this presentation, we will only focus on the 4*100G PAM4.

TX with EML

4*100G PAM4 Tx output power (OMA)

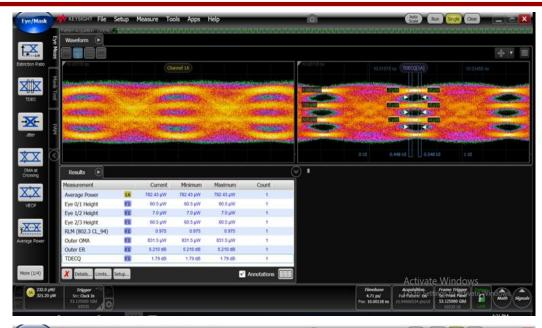


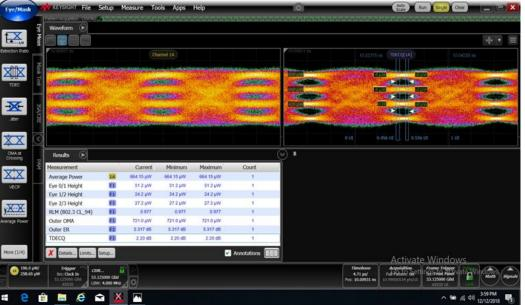
4*100G PAM4 Tx output ER

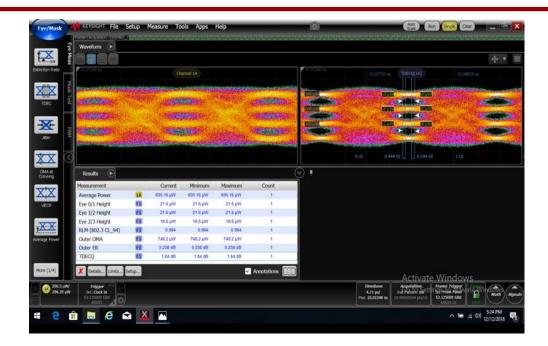


- Measured with 4*100G TOSA one channel, after MUX.
- On line test
- □ Signaling rate: 53.125GBaud
- Room Temperature

TX Eye Examples



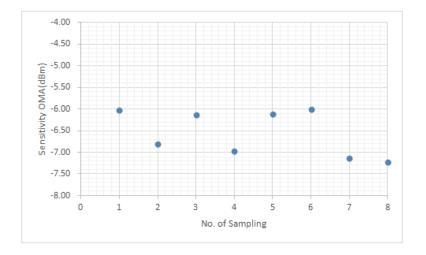




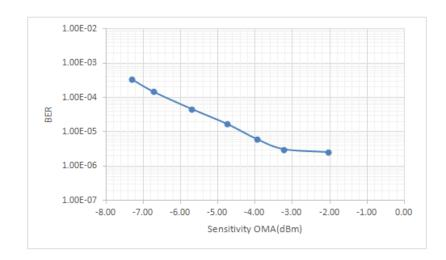
- Measured with 4*100G TOSA one channel
- □ Signaling rate: 53.125GBaud
- SSPRQ pattern
- Room Temperature
- SECQ < 2.2dB</p>

RX with PIN

4*100G PAM4 Rx sensitivity (OMA)



4*100G PAM4 BER curve



- Measured with 4*100G ROSA one channel, before DeMUX
- On line test
- □ Signaling rate: 53.125GBaud
- Room Temperature

10km transmission LWDM

10km transmission Fiber

| Channel | Wavelength | Unit |
|------------------|-----------------|-------|
| Reach | 10 | km |
| Attenuation | 6.3 | dB |
| LO | 1294.53-1296.59 | nm |
| L1 | 1299.02-1301.09 | nm |
| L2 | 1303.54-1305.63 | nm |
| L3 | 1308.09-1310.19 | nm |
| MPI | 0.5 | dB |
| Dispersion (min) | -28.4 | ps/nm |
| Dispersion (max) | 9.5 | ps/nm |

10km transmission Link

| Channel | Wavelength | Unit |
|---|------------|------|
| Tx OMA outer | 2.72 | dBm |
| Attenuation | 6.3 | dB |
| Dispersion penalty reserved | 0.5 | dB |
| SECQ tested | 2.9 | dB |
| MPI | 0.5 | dB |
| ER tested | 5.4 | dB |
| Rx Sensitivity tested @ SECQ 2.9dB | -7 | dBm |
| Rx Sensitivity calculated @ SECQ 1.4dB | -8.5 | dBm |
| Required Rx sensitivity @ SECQ 1.4dB | -6.08 | dBm |
| Extra margin | 2.42 | dB |

Conclusion

□ Information in this presentation supports the technical feasibility of the proposed objective of 4x100G PAM4 for 10km when using LWDM configuration.

