XBI - Optional PMA Service Interface for Serial PMD's

July 10-14, 2000

Optional PMA Interface for Serial PMD's

July 10-14, 2000

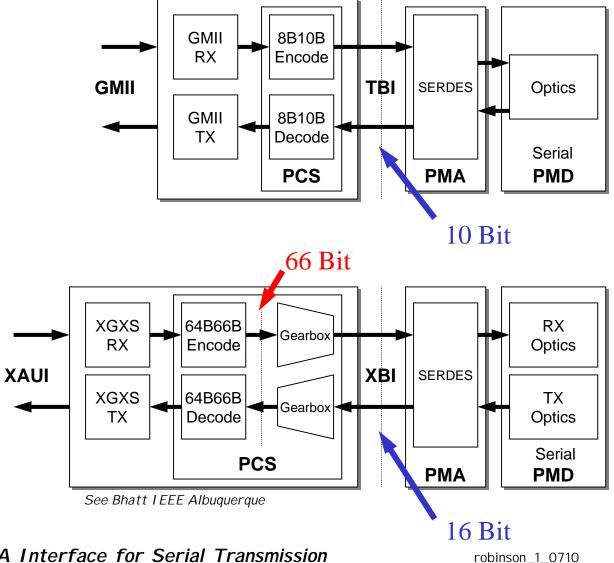
By Richard Dugan, Del Hanson, Agilent, Tom Palkert, AMCC,
Mike Lerer Avici, Mike Dudek, Jason York, Todd Hudson, Bob Mayer, Cielo,
Vipul Bhatt, Finisar, Joel Goergen, Som Sikdar, Force10 Networks,
John Ewen, Ladd Freitag, Jeff Lynch, IBM, Brad Booth, Intel,
Ramesh Padmanabhan, Juniper Networks, Ed Cornejo Lucent Technologies,
Scott Lowrey, Network Elements, Paul Bottorff, David Martin, Nortel Networks,
Don Alderrou, Steve Dreyer, Rich Taborek, nSerial, Osamu Ishida, NTT,
Van Lewing, QED, Tom Alexander, Gary Bourque, Joel Dedrick,
Stuart Robinson, PMC Sierra

Optional PMA Interface Spec needed

- An Optional PMA Interface (XBI) definition is needed
 - Ensure interoperability between Serial WAN/LAN PCS and SERDES chips (within optical module).
- PCS to PMA interface logical technology split
 - PCS likely in CMOS
 - PMA SERDES likely in SiGe, GaAs, Silicon Bipolar etc.
 - Potential to have these devices come from different vendors.
 - Interoperability definition required.

PMA Interface Precedent

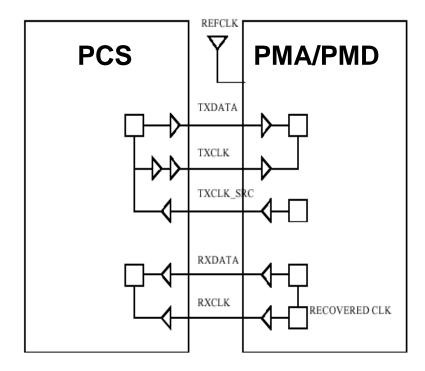
- Gigabit Ethernet
- LEEE 802.3 1998 defines the Ten Bit Interface for serial transmission.
- Physical Instantiation of PMA (Clause 36.3.3 to 36.3.6).
- 8B/10B output is 10 bits wide.
- Narrow enough to use as the PMA Interface.
- 10 Gigabit Ethernet Serial LAN PHY
- 64B66B coder output is 66 bits wide.
- Gearbox solution to reduce pins to 16, a manageable number.



PMA Interface for Serial Transmission

PMA Service Interface XBI Proposal

- Aggregate rate of 9.953 10.3 Gbit/s.
- 16 differential pairs with 622-645 MHz operation, LVDS I/O
- 622-645 MHz Source synchronous clocking.
- REFCLK remains unspecified.



PMA Interface for Serial Transmission

SFI-4 16 Bit SERDES Interface

- OIF SERDES interface for OC-192 (SFI-4)
 - Aggregate rate of 9.953 Gbit/s.
 - 16 differential pairs with 622 MHz operation.
 - LVDS I/O (IEEE Std 1596.3-1996).
 - 622MHz Source synchronous clocking.
 - SFI -4 Applicable to speeds up to 10.66 Gbit/s.

Status:

- Specification in final ballot now. (reference doc number OI F1999.102).
- Interface has been demonstrated in working silicon.
- 10GE Serial LAN PHY Rate Accommodated by Existing Spec
 - "Other reference clock frequencies in addition to the 622.08 MHz are allowed"
 - We are within the bounds of SFI -4 as long as encoded bit rate is less than 10.6Gbit/s.
 - Use SFI-4 16x622 as base set operating range 622 to 645 MHz for 10.3 Gbit/s.
 - Relaxation of SFI-4 may be necessary for Ethernet applications.

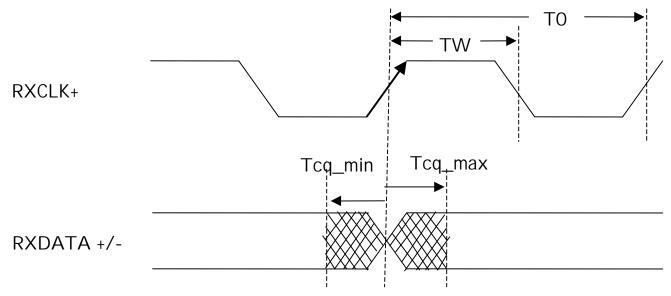
Why Add XBI to the IEEE 802.3ae standard

- OIF SFI-4 16x622 work has been done.
- Current SFI-4 spec allows higher freq, but does not specify them.
 - Thus, it is not guaranteed that vendors will build LAN PHY rate in an interoperable fashion
- OIF not a standards body (they create specifications for implementor's agreements) thus the IEEE P802.3ae cannot reference the SFI-4 specification.
- IEEE P802.3ae needs to control the PMA Interface definition so that it is not changed by the OIF.

XBI Interface Signals

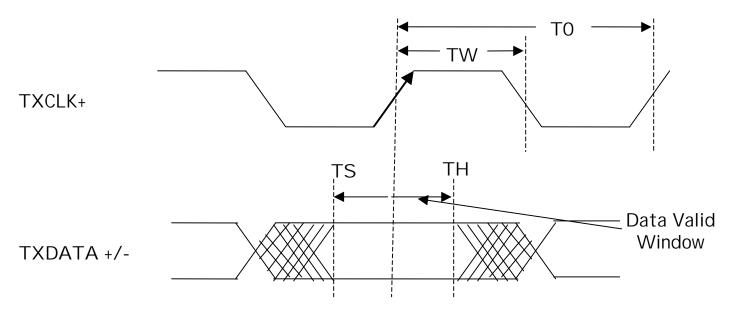
Symbol	Signal Name	Signal Type	Active Level	Description
PMA_TXDATA+<15:0> PMA_TXDATA-<15:0>	Transmit Data	I-LVDS	Diff	16 bit transmit data from the PCS to PMA.
PMA_TXCLK+ PMA_TXCLK-	Transmit Clock.	I-LVDS	Diff	Transmit clock to latch data into PMA. Ranges from 622 MHz to 645 MHz with +/- 100 ppm tolerance.
PMA_TXCLK_SRC+ PMA_TXCLK_SRC-	Transmit Clock Source	I-LVDS	Diff	Transmit clock from the PMA to the PCS. May be used by PCS to generate the transmit clock.
PMA_RXDATA+<15:0> PMA_RXDATA-<15:0>	Receive Data	I-LVDS	Diff	16 bit received data presented to the PCS from the PMA.
PMA_RXCLK+ PMA_RXCLK-	Receive Clock	I-LVDS	Diff	Receive clock to latch data into PCS. Ranges from 622 MHz to 645 MHz with +/- 100 ppm tolerance.

XBI PMA LVDS Output Waveforms



Parameter	Description	Value	Units
T0	Clock period	1.552 to	ns
		1.608	
TW/T0	duty cycl	0.45 <	
		TW/T0 <	
		0.55	
TR, TF	20-80% rise,	100-250	ps
	fall times		
Tcq_min,	Clock to out	200, 200	ps
Tcq_max	times		

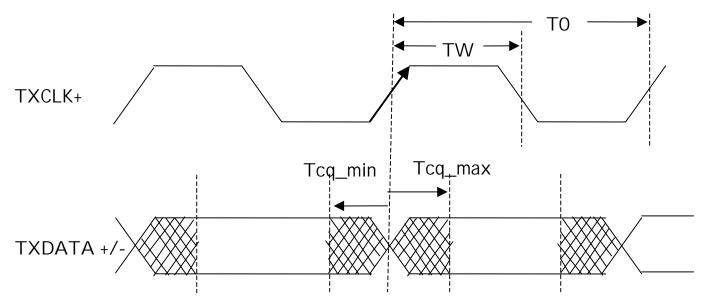
XBI PMA LVDS Input Waveforms



Parameter	Description	Value	Units
T0	Clock period	1.552 to	ns
		1.608	
TW/T0	duty cycl	0.4 <	
		TW/T0 <	
		0.6	
TR, TF	20-80% rise,	100-300	ps
	fall times		
Tcq_min,	Clock to out	300, 300	ps
Tcq_max	times		

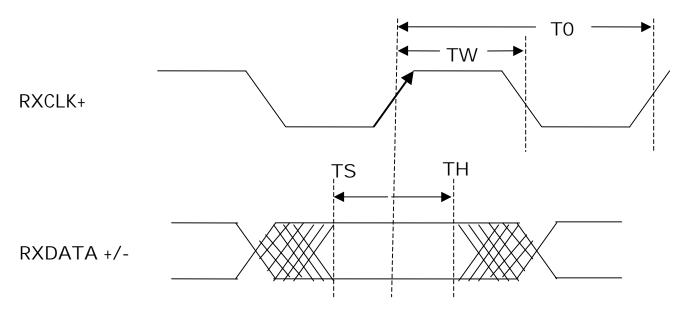
PMA Interface for Serial Transmission

XBI PCS LVDS Output Waveforms



Parameter	Description	Value	Units
T0	Clock period	1.552 to	ns
		1.608	
TW/T0	duty cycle	0.4 <	
		TW/T0 <	
		0.6	
TR, TF	20-80% rise,	100-250	ps
	fall times		
TS, TH	Clock to out	200, 200	ps
	times		

XBI PCS LVDS Input Waveforms



Parameter	Description	Value	Units
T0	Clock period	1.552 to	ns
		1.608	
TW/T0	duty cycle	0.45 <	
		TW/T0 <	
		0.55	
TR, TF	20-80% rise,	100-300	ps
	fall times		
TS, TH	Clock to out	300, 300	ps
	times		

Issues to Resolve

- Determine appropriate jitter requirements.
 - To be addressed at a meeting at this plenary.

Summary

- An Optional Instantiation of the PMA Service Interface needs to be defined for the Serial PHYs in IEEE P802.3ae
 - Ensure interoperability between Serial WAN/LAN PCS and SERDES chips (in optical module).
 - Promotes multi-vendor chip interoperability.
- PCS-PMA Logical technology split.
- Builds on the precedent of Gigabit Ethernet TBI (Clause 36.3.3).
- Simply re-use OIF work to achieve Time to Market
 - SFI-4 16x622 specification is complete.
 - Cannot reference OIF SFI-4.
 - SFI-4 can accommodate both LAN & WAN PHY rates.
 - 622 645 MHz LVDS within current process capabilities
 - 622 645 MHz board implementation understood.
 - Relaxation may be necessary for Ethernet environments.