Technical feature of Optical DMT transmission system

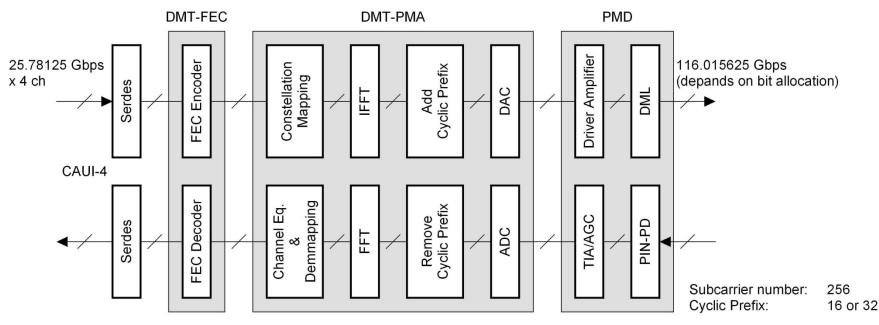
IEEE802.3 Victoria Interim, May, 2013

Tomoo Takahara, Toshiki Tanaka, Masato Nishihara, Jens C. Rasmussen Fujitsu Laboratories Ltd.

Supporters

- David Lewis (JDSU)
- Hideki Isono (Fujitsu Optical Components)
- Andrea Betti-Berutto (GigOptix)
- Raluca Dinu (GigOptix)
- Dan Takise (GigOptix)
- David J. McCormick (Picometrix)
- Janis Valdmanis (Picometrix)
- Mark Aguilar-Aasted (Picometrix)
- Ian Dedic (Fujitsu Semiconductor Europe)
- Daniel Stevens (Fujitsu Semiconductor Europe)
- Matt Pope (Semtech)
- Craig Hornbuckle (Semtech)
- Song Shang (Semtech)
- Hiroshi Hamano (Fujitsu Laboratories)

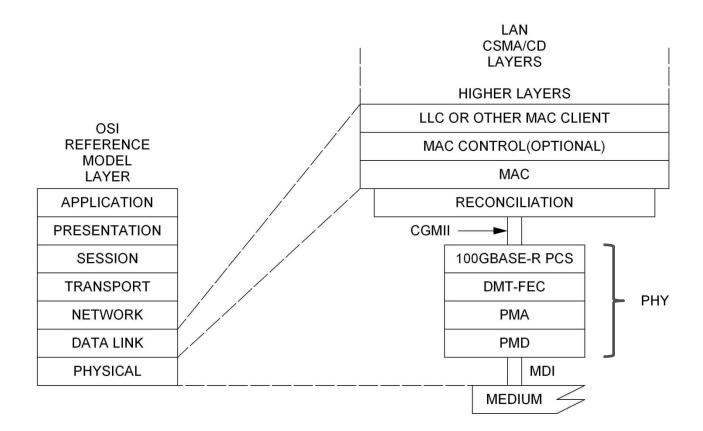
Function diagram of Discrete Multi-Tone



Feature of Discrete Multi-Tone transceiver

- Single fiber and single wavelength 100 Gbps architecture
- Digital signal processing with realized high-speed ADC & DAC
- Feasible with conventional optical & electrical devices
- Conventional FEC coding

DMT-FEC



Feature of Discrete Multi-Tone transceiver

12.5 % overhead supports reasonable coding gain and clock architecture
 9/8 clock ratio is appropriate for clocking architecture.

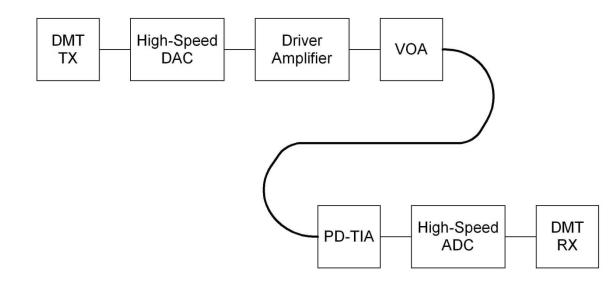
Comparison of proposed technologies


	CWDM	PSM4	PAM-8	DMT
Number of Fiber	2	8	2	2
Configuration	4 lane Optics (Standard?)	4 Iane Optics (Dedicated)	1 Iane Optics (Dedicated)	1 Iane Optics (Standard)
LSI		FEC?	(DAC)/ADC FEC	DAC/ADC FEC
400GbE	8 fiber?	32 fiber?	2 Fiber with WDM	2 Fiber with WDM

Discrete Multi-Tone needs conventional one lane optics for 100 Gbps transmission. Discrete Multi-Tone needs special LSI, but it is more cost effective than optics in the case of massive production.

This results in cost effective transceivers.

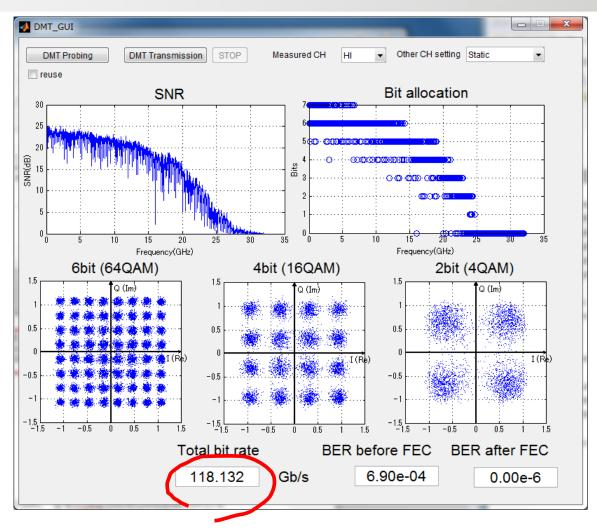
State of the experiment





- Commercial devices
- Internal DAC & ADC
 evaluation boards
- Off-line processing

Experimental Results



Channel bandwidth was limited to 10GHz due to long PCB traces on DAC & ADC evaluation boards.

LSI circuit scale for DMT

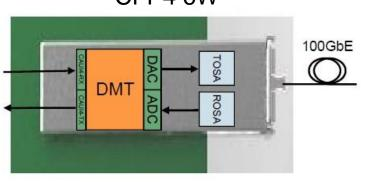
Detail research of DMT LSI design is on going.

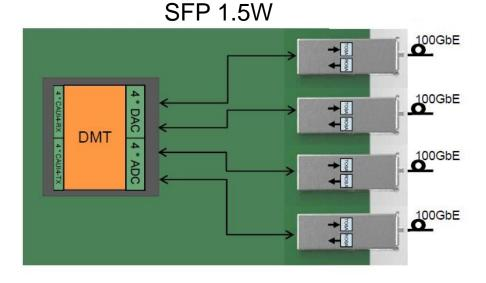
• Potential cost of LSI is relatively low.

Estimated circuit scale is less than LSI for Digital Still Camera.

• Power consumption is under estimation.

Practical transceiver size and power consumption for Ethernet PHY is feasible using DMT.





CFP4 6W

Summary

- We have proposed Discrete Multi-Tone technology for cost effective 100GbE solution.
- We have proposed the use of Discrete Multi-Tone modulation applied to single Directly Modulated Laser.
- 100 Gbps transmission has been demonstrated using real converters and off-the-shelf optical components.

Thank you