

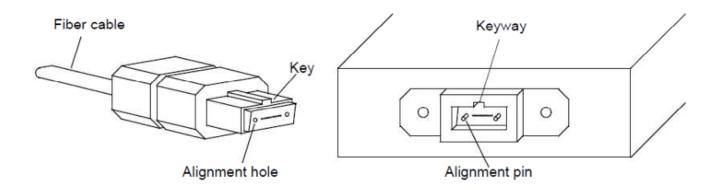
Optical Connection Specs for PSM4

Paul Kolesar CommScope April 30, 2013 IEEE P802.3bm SMF Ad Hoc

Purpose and Approach

- To define cable plant connection return loss and MDI connector physical and performance characteristics
 - for single-fiber-row MPO with angled (APC) interface
 - operating in environmental category appropriate for data centers
 - at performance level consistent with prior loss budget proposed in kolesar_02_0313
- Reference IEC specifications
 - IEC 61754-7 series for MPO physical characteristics
 - IEC 61753 series for performance characteristics

The PSM4 MDI



- Examining above diagram we see
 - Similarity to MDI of clause 86 used for 40GBASE-SR4
 - Single row of twelve fibers
 - Left side resembles MPO plug on cable
 - Alignment holes: unpinned "female" plug
 - Down-angled ferrule end-face
 - Long side of ferrule on same side as key
 - Right side resembles MPO device receptacle
 - Alignment pins: pinned "male" interface
 - Up-angled ferrule end-face
 - Short side of ferrule on same side as the keyway that faces user

Relevant IEC Standards for Reference

- Physical characteristics
 - IEC 61754-7-1 ed.1 ... MPO connector family one fibre row
 - Defines plugs, adapters and device receptacles; of relevance are:
 - Interface 7-1-1: MPO female plug connector, down-angled interface for 2 to 12 fibres
 - Interface 7-1-9: MPO active device receptacle, angled interface
 - Entering FDIS ballot stage, so will be published within needed time frame
- Performance
 - IEC 61753-1 ed.1 ... General and guidance for performance standards
 - Defines tests and severities that form performance categories
 - Examples: vibration, change of temperature, flexing, cable retention, durability
 - Relates performance categories to operating service environments
 - Examples: Cat. C = controlled, Cat. U = uncontrolled, Cat. E = Extreme
 - Defines performance grades for single-mode connections
 - Insertion loss Grades A, B, C, D
 Return loss Grades 1, 2, 3, 4
 - IEC 61753-021-x series for single-mode connectors
 - Where x indicates environmental performance category:
 - Examples: 2 = Category C, 3 = Category U

IEC Performance Category / Service Environment for connectors and passive components

Performance category	Description	Operating service environment
С	Controlled environment	Operating temperature: – 10 °C to +60 °C Relative humidity: 5 % to 93 %
		Typically within an office, equipment room, telecommunication centre or building. Not subjected to condensed water.

Note: all other performance categories are for more severe service environments

IEC SM Connection Performance Grades

Attenuation grade	Attenuation in random mate	
Α	Not yet defined	
В	≤ 0.12 dB mean	
	≤ 0.25 dB max for > 97% of samples	
С	≤ 0.25 dB mean	✓ Appropriate for
	≤ 0.50 dB max for > 97% of samples	"un-tuned" LC
D	≤ 0.50 dB mean	<u> </u>
	≤ 1.0 dB max for > 97% of samples	Appropriate for MPO

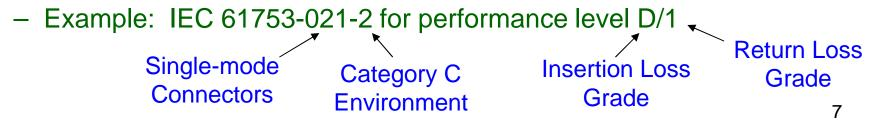
Return loss grade	Return loss in random mate	
1	≥ 60 dB mated, ≥ 55 dB unmated	Approp
2	≥ 45 dB	
3	≥ 35 dB	A li ava a
4	≥ 26 dB	Aligned IEEE 8



Aligned with present IEEE 802.3 specs

Referencing IEC Standards (1 of 2)

- IEC explicitly details a few grade combinations (called performance levels) in the 61753-021-x series
 - Performance Levels B/1, B/2, C/1, C/2, C/3
- Defined grade combinations form 12 performance levels
 - IEEE 802.3 expects or specifies the equivalent of C/4 or D/4
 - D/1 is appropriate for SM APC MPO
- General & Guidance document defines everything needed to insert any grade combination into the connector specification established for the chosen environmental category
 - Category C (controlled environment) is appropriate for data centers
- Compete reference includes performance level



Referencing IEC Standards (2 of 2)

- IEC 61754-7-1 defines a dozen different MPO interfaces
 - Plugs, adapters, backplane & board housings, device receptacles
- Compete reference includes interface
 - Examples:
 - IEC 61754-7-1 interface 7-1-1: MPO female plug connector, down-angled interface for 2 to 12 fibers
 - IEC 61754-7-1 interface 7-1-9: MPO active device receptacle, angled interface

Putting It All Together (1 of 2)

Proposed content for Clause 96, underlined texts contain references

96.11.3.2 Medium Dependent Interface (MDI) requirements

The MDI shall meet the dimensional specifications of <u>IEC 61754-7-1</u> interface 7-1-9: <u>MPO device receptacle</u>, <u>angled interface</u>. The plug terminating the optical fiber cabling shall meet the dimensional specifications of <u>IEC 61754-7-1</u> interface 7-1-1: <u>MPO female plug connector</u>, <u>down-angled interface for 2 to 12 fibres</u>. The MDI shall optically mate with the plug on the optical fiber cabling. Figure 96–7 shows an MPO female plug connector with down-angled interface, and an MDI as an active device receptacle with angled interface.

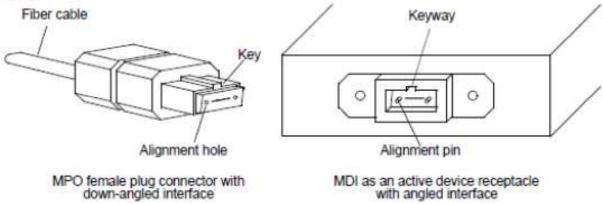


Figure 96–7—MPO female plug with down-angled interface and MDI active device receptacle with angled interface

The MDI shall meet the interface performance specifications of <u>IEC 61753-021-2 for performance level D/1.</u>

Putting It All Together (2 of 2)

Proposed content for Clause 96

96.11.2.2 Maximum discrete reflectance

The maximum discrete reflectance shall be less than -55 dB.

Summary and Closing Perspectives

- IEC specifications can be used to specify performance and physical characteristics of connections
 - No need for 802.3 to reinvent these specifications
- Specifying APC end-faces for single-mode MPO has several benefits
 - Matches the default SM MPO/MTP end-face commonly deployed in pre-terminated structured cabling environments
 - 55 dB return loss performance greatly mitigates (virtually eliminates) reflection-related impairments
 - Opens the door to a greater variety of transmission technologies
 - Example: Enables advanced encoding technologies like PAM
 - We will likely require combinations of technologies to enable practical solutions at rates higher than 100G

Q & A