#### IEEE 802.3bn PHY Link ad hoc

Conference Call Meeting Notes
& Baseline
8/7/13

Wednesday, 7 August 2013

# **MEETING MINUTES / NOTES**

# Discussion Items / Open Issues (ongoing)

- Timestamp: local to the PHY, similar to MPCP, used for ranging
  - Suggestions:
    - Use 32-bit timestamp (based on Reference Time Period)
    - Use MPCP timestamp (available via mgmt)
  - Need baseline proposals on PLC discovery and ranging (Avi?)
- What is frequency guard band of PLC vs data?
- Start and number of RB's for initial Ranging window,
- A detailed discussion on PHY Discovery
  - Information write-up?
  - What is goal of precision / jitter of symbol ranging relative to MPCP timestamp? (mentioned 5 nsec)

#### PHY Link Work Plan

#### (updated as per 8/7/13 conf call)

- Topics / Issues remaining:
  - V PLC FEC [scheduled for Geneva]
    - PLC error performance (and CRC discussions) [one slide for Geneva]
  - V PLC Preamble [scheduled for Geneva]
  - V PLC content [socialized at this conference call, scheduled for Geneva]
  - V PLC cycle time [128 symbols, aligns with pilot patterns. Has been discussed and is in baseline.]
  - Number of PLC channels (if more than one OFDM channel)
    - Redundancy considerations [need presentations for considerations]
    - TDD and FDD considerations
  - Question: Upstream PLC lowest modulation rate?
    - General assumption that down to QPSK for data channel [actual decision T.B.D.]
    - Discussion: given PLC can be positioned in better frequency spectrum and with LDPC, data rate (in worse spectrum) may have lower data rate in other portions of the spectrum.
  - PLC message protocol: send, reply/ack, timeout, CRC, etc? ("mini-MAC")
    - See last slide in this presentation package for informational reference.
  - CNU PHY time to register need performance study and targets
    - Coldstart versus Warmstart, Use of OAM, ...
  - PHY Ranging, Timestamp (in progress),

#### PHY sub-Task Force Items

#### (updated as per 8/7/13 conf call)

- Synchronizations
- Fidelity
  - Error Vector Magnitude (similar/same as MER, etc.)
  - Spurious emissions
- PHY Switching TDD mode
  - Minimum burst size? (Steve: need to agree on windows)
  - How to signal/control Transceiver switching?
  - PLC burst size with respect to TDD burst size.
    - (Duane: minimum required size consideration for conveying MDIO information.)
- PHY delays
  - Fixed, variable, granularity?
- Timing / Clock alignments?
- Chair note on 7/31:
  - Adding CLT transmit "data detector" (similar to CNU/ONU)

# Next ad hoc conference call 8/7/13

Marek: FEC write-up presentation

#### Agenda, Notes – 7/31/13

- Conference Call at 10am-12 PDT
  - Conference started: 10:06AM
- IEEE Patent Policy Reviewed, call for essentially important patents:
  - Call: was made, no response received.
- Q?: use this new two-hour block for two subgroups: divide this call into PHY Link ad hoc committee and PHY sub-Task Force going forward (can't find another time in the week, strong indication in doodle poll for this time period as available for many people.) – Answer YES! combine.
- Work Plan Review from 7/17 plenary meeting in Geneva
- Presentations:
  - None
- Discussions items
  - Duane Remein:
    - Timestamp: local to the PHY, similar to MPCP, used for ranging
    - Start and number of RB's for initial Ranging window,
    - A detailed discussion on PHY Discovery
  - Bill Powell:
    - How [Avi's] proposal for the PHY/PLC timestamp relates to the MAC MPCP counter

## Attendance – 7/31/13 Conf Call

- Mark Laubach, Broadcom
- Bill Powell, Alcatel-Lucent
- Duane Remein, Huawei
- Haleema Mehmood, Huawei, Stanford University
- Hesham ElBakoury, Huawei
- Syed Rahman, Huawei
- Joe Solomon, Comcast
- Marek Hajduczenia, ZTE
- Michael Peters, Sumitomo
- Sanjay Goswami, Broadcom
- Andre Lessard, Commscope
- Ron Wolfe, Aurora
- Saif Rahman, Comcast
- Jim Farmer, Aurora
- Alan Brown, Aurora
- Victor Hou, Broadcom

Does anyone have an affiliation in addition or different to their listed employer?

# Discussion Items / Open Issues (ongoing)

- Timestamp: local to the PHY, similar to MPCP, used for ranging
  - Suggestions:
    - Use 32-bit timestamp (based on Reference Time Period)
    - Use MPCP timestamp (available via mgmt)
  - Need baseline proposals on PLC discovery and ranging (Avi?)
- What is frequency guard band of PLC vs data?
- Start and number of RB's for initial Ranging window,
- A detailed discussion on PHY Discovery
  - Information write-up?
  - What is goal of precision / jitter of symbol ranging relative to MPCP timestamp? (mentioned 5 nsec)

#### PHY Link Work Plan

#### (updated as per 8/7/13 conf call)

- Topics / Issues remaining:
  - V PLC FEC [scheduled for Geneva]
    - PLC error performance (and CRC discussions) [one slide for Geneva]
  - V PLC Preamble [scheduled for Geneva]
  - V PLC content [socialized at this conference call, scheduled for Geneva]
  - V PLC cycle time [128 symbols, aligns with pilot patterns. Has been discussed and is in baseline.]
  - Number of PLC channels (if more than one OFDM channel)
    - Redundancy considerations [need presentations for considerations]
    - TDD and FDD considerations
  - Question: Upstream PLC lowest modulation rate?
    - General assumption that down to QPSK for data channel [actual decision T.B.D.]
    - Discussion: given PLC can be positioned in better frequency spectrum and with LDPC, data rate (in worse spectrum) may have lower data rate in other portions of the spectrum.
  - PLC message protocol: send, reply/ack, timeout, CRC, etc? ("mini-MAC")
    - See last slide in this presentation package for informational reference.
  - CNU PHY time to register need performance study and targets
    - Coldstart versus Warmstart, Use of OAM, ...
  - PHY Ranging, Timestamp (in progress),

#### PHY sub-Task Force Items

#### (updated as per 8/7/13 conf call)

- Synchronizations
- Fidelity
  - Error Vector Magnitude (similar/same as MER, etc.)
  - Spurious emissions
- PHY Switching TDD mode
  - Minimum burst size? (Steve: need to agree on windows)
  - How to signal/control Transceiver switching?
  - PLC burst size with respect to TDD burst size.
    - (Duane: minimum required size consideration for conveying MDIO information.)
- PHY delays
  - Fixed, variable, granularity?
- Timing / Clock alignments?
- Chair note on 7/31:
  - Adding CLT transmit "data detector" (similar to CNU/ONU)

# Next ad hoc conference call 8/7/13

Marek: FEC write-up presentation

#### PAST MEETING NOTES

# Agenda, Notes -7/10/13

- Conference Call at 11am-12 PDT
  - Conference started: 11:05 AM
- IEEE Patent Policy Reviewed
  - Call was made: no response was received
- Presentations:
  - Kliger: Information Carried by the PLC For FDD Transmission Mode
     kliger 3bn 01 0713.pdf
  - Rahman, Solomon: Cyclic Prefix and PMD Topics
- Work Plan Baseline Proposal -> Topics / Issues
  - "Use <u>boyd 3bn 02 0513.pdf</u> slides 2-8 as starting point for the development of the PHY Link baseline (Use of multiple OFDM channels is for further study)."

# Attendance – 7/10/13 Conf Call

- Mark Laubach, Broadcom
- Syed Rahman, Huawei
- Duane Remein, Huawei
- Joe Solomon, Comcast
- Saif Rahman, Comcast
- Michael Peters, Sumitomo
- Tom Staniec, Cohere
- Sanjay Goswami, Broadcom
- Bill Powell, Alcatel-Lucent
- Victor Hou, Broadcom
- Avi Kliger, Broadcom
- Steve Shellhammer, Qualcomm

Anyone have an affiliation in addition / different to their employer?

#### Straw Poll #1

The standard shall express the OFDM/OFDMA sampling rate as 204.8 MHz. This does not imply an implementation using 204.8 MHz.

• Yes: 12

• No: 0

Other: 0

Abstain: 0

#### Straw Poll #2

The standard shall adopt the proposed specification text for description of the cyclic prefix.

Agree: 12

Disagree: 0

Abstain: 0

#### 7/10/13 – Work Plan

- Topics / Issues remaining:
  - V PLC FEC [scheduled for Geneva]
    - PLC error performance (and CRC discussions) [one slide for Geneva]
  - → V PLC Preamble [scheduled for Geneva]
  - V PLC content [socialized at this conference call, scheduled for Geneva]
  - V PLC cycle time [128 symbols, aligns with pilot patterns. Has been discussed and is in baseline.]
  - Number of PLC channels (if more than one OFDM channel)
    - Redundancy considerations [need presentations for considerations]
    - TDD and FDD considerations
  - Question: Upstream PLC lowest modulation rate?
    - General assumption that down to QPSK for data channel [actual decision T.B.D.]
    - Discussion: given PLC can be positioned in better frequency spectrum and with LDPC, data rate (in worse spectrum) may have lower data rate in other portions of the spectrum.
  - PLC message protocol: send, reply/ack, timeout, CRC, etc? ("mini-MAC")
  - CNU PHY time to register need performance study and targets
    - Coldstart versus Warmstart, Use of OAM, ...

# Agenda, Notes – 6/26/13

- Conference Call at 11am-12 PDT
  - Conference started: 11:06A pacific
- IEEE Patent Policy Reviewed
  - Call was made: no response was heard.
- Update on : Proposal for PLC FEC
  - adhoc phylink kliger 3bn 01a 0613.pdf presented by BZ Shen
  - Intent: straw poll now and motion at Geneva meeting
- Pick up work from last week:
  - Work Plan Baseline Proposal -> Topics / Issues
    - "Use <u>boyd 3bn 02 0513.pdf</u> slides 2-8 as starting point for the development of the PHY Link baseline (Use of multiple OFDM channels is for further study)."

# Strawpoll #1

 Do you support to select the LDPC FEC presented at the "802.3bn PHY Link Ad Hoc Conference Call June 26, 2013" for the PLC FEC? (adhoc\_phylink\_kliger\_3bn\_01a\_0613.pdf)

- Yes 11
- No 0
- Abstain 0

Chair asked to socialize via eStraw poll to TF.

### Attendance – 6/26/13 Conf Call

- Mark Laubach, Broadcom
- BZ Shen, Broadcom
- Syed Rahman, Huawei
- Brian Kinnard, CommScope
- Joe Solomon, Comcast
- Avi Kliger, Broadcom
- Sanjay Goswami, Broadcom
- Bill Powell, Alcatel-Lucent
- Jim Farmer, Aurora
- Victor Hou, Broadcom
- Leo Montreuil, Broadcom
- Steve Shellhammer, Qualcomm

## 6/26/13 – Work Plan

- Topics / Issues remaining:
  - PLC FEC [presented during 6/19 and 6/26 ad hoc conference call]
  - PLC error performance (and CRC discussions) [one slide for Geneva]
  - PLC Preamble [tentative for next conf call.]
  - PLC content [Avi will provide some info. Downstream channel descriptors. Upstream PLC. DS:Tentative for next conf call. US: work in progress, driven by PLC message protocol.]
  - PLC cycle time [128 symbols, aligns with pilot patterns. Has been discussed and is in baseline.]
  - Number of PLC channels (if more than one OFDM channel)
    - Redundancy considerations [need presentations for considerations]
    - TDD and FDD considerations
  - Question: Upstream PLC lowest modulation rate?
    - General assumption that down to QPSK for data channel [actual decision T.B.D.]
    - Discussion: given PLC can be positioned in better frequency spectrum and with LDPC, data rate (in worse spectrum) may have lower data rate in other portions of the spectrum.
  - PLC message protocol: send, reply/ack, timeout, CRC, etc? ("mini-MAC")

# Agenda, Notes -6/12/13

- Conference Call at 11am-12 PDT
  - Conference started: 11:03A pacific
- IEEE Patent Policy Reviewed
  - Call was made: no response heard
- Pick up work from last week:
  - Work Plan Baseline Proposal -> Topics / Issues
    - "Use <u>boyd 3bn 02 0513.pdf</u> slides 2-8 as starting point for the development of the PHY Link baseline (Use of multiple OFDM channels is for further study)."
- What is view of where PHY Link will be positioned in draft?
  - Marek: some in all sub-layers: PCS, PMA, and PMD.

NOTE: TF Chair will host additional conference calls for PHY sub-Task Force items for socialization; e.g. resource block, etc.

### Attendance – 6/5/13 Conf Call

- Mark Laubach, Broadcom
- Hesham ElBakoury, Huawei
- Marek Hajduczenia, ZTE
- Bill Keasler, Ikanos
- Steve Shellhammer, Qualcomm
- Syed Rahman, Huawei
- George Hart, Rogers
- Avi Kliger, Broadcom
- Bill Powell, Alcatel-Lucent

#### 6/12/13 – Work Plan

- Topics / Issues remaining:
  - PLC FEC [options will be presented at next meeting]
  - PLC error performance (and CRC discussions) [next meeting]
  - PLC Preamble [Preamble pattern is TBD.]
  - PLC content [Avi will provide some info. Downstream channel descriptors. Upstream PLC.]
  - PLC cycle time [128 symbols, aligns with pilot patterns]
  - PLC synchronization [horizontal sync mechanism FDD]
  - Number of PLC channels (if more than one OFDM channel)
    - Redundancy considerations [need presentations for considerations]
    - TDD and FDD considerations
  - Question: Upstream PLC lowest modulation rate?
    - General assumption that down to QPSK for data channel (actual decision T.B.D.)
    - Discussion: given PLC can be positioned in better frequency spectrum and with LDPC, data rate (in worse spectrum) may have lower data rate in other portions of the spectrum.
  - PLC message protocol: send, reply/ack, timeout, etc? ("mini-MAC")

# Agenda, Notes – 6/5/13

- Conference Call at 11am-12 PDT
  - Conference started at 11:03 A
- IEEE Patent Policy Reviewed
  - Call was made no responses.
- Duane Remein: PHY Registers proposal presentation
  - Will update and present in RF Spectrum ad hoc conf call in two weeks
- Work Plan Baseline Proposal -> Topics / Issues
  - "Use <u>boyd 3bn 02 0513.pdf</u> slides 2-8 as starting point for the development of the PHY Link baseline (Use of multiple OFDM channels is for further study)."

NOTE: TF Chair will host additional conference calls for PHY sub-Task Force items for socialization; e.g. resource block, etc.

## Attendance – 6/5/13 Conf Call

- Mark Laubach, Broadcom
- Bill Keasler, Ikanos
- Hesham ElBakoury, Huawei
- Bill Powell, Alcatel
- Marek Hajduczenia, ZTE
- Saif Rahman, Comcast
- Syed Rahman, Huawei
- Tom Staniec, Cohere
- Duane Remein, Huawei
- Joe Solomon, Comcast

## 6/5/13 – Work Plan

- Topics / Issues remaining
  - PLC FEC
  - PLC error performance (and CRC discussions)
  - PLC Preamble
  - PLC content
  - PLC cycle time
  - Number of PLC channels (if more than one OFDM channel)
    - Redundancy considerations
    - TDD and FDD considerations

# Agenda, Notes – 5/8/13

- Conference Call at 11am-12 PDT
- IEEE Patent Policy Reviewed
- Review baseline proposal

# Agenda, Notes – 5/1/13

- Conference Call at 11am-12 PDT
- IEEE Patent Policy Reviewed
- Attendance Taken See slide
- Downstream Framing Slides Ed
- Review baseline proposal

# Agenda, Notes -4/24/13

- Conference Call at 11am-12 PDT
- IEEE Patent Policy Reviewed
- Attendance Taken See slide
- Feedback on Nicola's TDD PLC proposal
- Straw polls on the green topics in the baseline proposal.

# Agenda, Notes -4/17/13

- Conference Call at 11am-12 PDT
- IEEE Patent Policy Reviewed
- Attendance Taken See slide
- Presentation on MDIO registers for downstream hunting -Bill Keasler
- PLC for TDD Mode Nicola Varanese

# Agenda, Notes – 4/10/13

- Conference Call at 11am-12 PDT
- IEEE Patent Policy Reviewed
- Attendance Taken See slide
- Review baseline proposal and questions
  - Nicola will have presentation for TDD PLC frame duration
  - PLC cycle for FDD is clear due to alignment with pilot pattern.
  - PLC cycle for TDD is not clear and needs presentation. Nicola will present in future meeting.
  - Preamble needs definition. Preamble is a single fixed pattern of lower than QAM16. Preamble is not covered by FEC and infrequent errors in preamble will not cause bit errors in frame.
  - Differences are minor between Duane/Hesham/Ed and Marek's proposal for instructions. To be discussed at future call.
  - FEC+CRC will be considered to determine error performance of channel.

**IEEE Patent Policy** 

#### **PATENTS**

#### Instructions for the WG Chair

The IEEE-SA strongly recommends that at each WG meeting the chair or a designee:

- Show slides #1 through #4 of this presentation
- Advise the WG attendees that:
  - The IEEE's patent policy is described in Clause 6 of the IEEE-SA Standards Board Bylaws;
  - Early identification of patent claims which may be essential for the use of standards under development is strongly encouraged;
  - There may be Essential Patent Claims of which the IEEE is not aware. Additionally, neither the IEEE, the WG, nor the WG chair can ensure the accuracy or completeness of any assurance or whether any such assurance is, in fact, of a Patent Claim that is essential for the use of the standard under development.
- Instruct the WG Secretary to record in the minutes of the relevant WG meeting:
  - That the foregoing information was provided and that slides 1 through 4 (and this slide 0, if applicable) were shown;
  - That the chair or designee provided an opportunity for participants to identify patent claim(s)/patent application claim(s) and/or the holder of patent claim(s)/patent application claim(s) of which the participant is personally aware and that may be essential for the use of that standard
  - Any responses that were given, specifically the patent claim(s)/patent application claim(s)
    and/or the holder of the patent claim(s)/patent application claim(s) that were identified (if any)
    and by whom.
- The WG Chair shall ensure that a request is made to any identified holders of potential essential
  patent claim(s) to complete and submit a Letter of Assurance.
- It is recommended that the WG chair review the guidance in IEEE-SA Standards Board Operations
   Manual 6.3.5 and in FAQs 12 and 12a on inclusion of potential Essential Patent Claims by
   incorporation or by reference.

Note: WG includes Working Groups, Task Groups, and other standards-developing committees with a PAR approved by the IEEE-SA Standards Board.



#### Participants, Patents, and Duty to Inform

All participants in this meeting have certain obligations under the IEEE-SA Patent Policy.

- Participants [Note: Quoted text excerpted from IEEE-SA Standards Board Bylaws subclause 6.2]:
  - "Shall inform the IEEE (or cause the IEEE to be informed)" of the identity of each "holder of any potential Essential Patent Claims of which they are personally aware" if the claims are owned or controlled by the participant or the entity the participant is from, employed by, or otherwise represents
    - "Personal awareness" means that the participant "is personally aware that the holder may have a potential Essential Patent Claim," even if the participant is not personally aware of the specific patents or patent claims
  - "Should inform the IEEE (or cause the IEEE to be informed)" of the identity of
    "any other holders of such potential Essential Patent Claims" (that is, third
    parties that are not affiliated with the participant, with the participant's
    employer, or with anyone else that the participant is from or otherwise
    represents)
- The above does not apply if the patent claim is already the subject of an Accepted Letter of Assurance that applies to the proposed standard(s) under consideration by this group
- Early identification of holders of potential Essential Patent Claims is strongly encouraged
- No duty to perform a patent search



# Patent Related Links

All participants should be familiar with their obligations under the IEEE-SA Policies & Procedures for standards development.

Patent Policy is stated in these sources:

IEEE-SA Standards Boards Bylaws

http://standards.ieee.org/develop/policies/bylaws/sect6-7.html#6

IEEE-SA Standards Board Operations Manual

http://standards.ieee.org/develop/policies/opman/sect6.html#6.3

Material about the patent policy is available at

http://standards.ieee.org/about/sasb/patcom/materials.html

If you have questions, contact the IEEE-SA Standards Board Patent Committee Administrator at patcom@ieee.org or visit http://standards.ieee.org/about/sasb/patcom/index.html

This slide set is available at https://development.standards.ieee.org/myproject/Public/mytools/mob/slideset.ppt



# Call for Potentially Essential Patents

- If anyone in this meeting is personally aware of the holder of any patent claims that are potentially essential to implementation of the proposed standard(s) under consideration by this group and that are not already the subject of an Accepted Letter of Assurance:
  - Either speak up now or
  - Provide the chair of this group with the identity of the holder(s) of any and all such claims as soon as possible or
  - Cause an LOA to be submitted



### Other Guidelines for IEEE WG Meetings

- All IEEE-SA standards meetings shall be conducted in compliance with all applicable laws, including antitrust and competition laws.
  - Don't discuss the interpretation, validity, or essentiality of patents/patent claims.
  - Don't discuss specific license rates, terms, or conditions.
    - Relative costs, including licensing costs of essential patent claims, of different technical approaches may be discussed in standards development meetings.
      - Technical considerations remain primary focus
  - Don't discuss or engage in the fixing of product prices, allocation of customers, or division of sales markets.
  - Don't discuss the status or substance of ongoing or threatened litigation.
  - Don't be silent if inappropriate topics are discussed ... do formally object.

See IEEE-SA Standards Board Operations Manual, clause 5.3.10 and "Promoting Competition and Innovation: What You Need to Know about the IEEE Standards Association's Antitrust and Competition Policy" for more details.



# **ATTENDEES**

# Attendance – 5/8/13 Conf Call

- Ed Boyd, Broadcom
- Steve Shellhammer, Qualcomm
- Bill Keasler, Ikanos
- Bill Powell, Alcatel
- Mark Laubach, Broadcom
- Mike Peters, Sumitomo
- Duane Remein, Huawei
- Nicola Varanese, Qualcomm
- Marek Hajduczenia, ZTE
- Jim Farmer, Aurora

# Attendance – 5/1/13 Conf Call

- Ed Boyd, Broadcom
- Venkat Arunarthi, Cortina
- Steve Shellhammer, Qualcomm
- Bill Keasler, Ikanos
- Mark Laubach, Broadcom
- Leo Montreuil, Broadcom
- Mike Peters, Sumitomo
- Duane Remein, Huawei
- Hesham ElBakoury, Huawei
- Joe Solomon, Comcast
- Avi Kliger, Broadcom

# Attendance – 4/24/13 Conf Call

- Ed Boyd, Broadcom
- Venkat Arunarthi, Cortina
- Steve Shellhammer, Qualcomm
- Nicola Varanese, Qualcomm
- Mark Laubach, Broadcom
- Leo Montreuil, Broadcom
- Mike Peters, Sumitomo
- Jim Farmer, Aurora
- George Hart, Rogers
- Bill Powell, Alcatel-Lucent
- Marek Hajduczenia, ZTE
- Hesham ElBakoury, Huawei
- Saif, Comcast

# Attendance – 4/17/13 Conf Call

- Ed Boyd, Broadcom
- Bill Keasler, Ikanos
- Curtis Knittle, CableLabs
- Venkat Arunarthi, Cortina
- Steve Shellhammer, Qualcomm
- Nicola Varanese, Qualcomm
- Mark Laubach, Broadcom
- Leo Montreuil, Broadcom
- Marek Hajduczenia, ZTE
- George Hart, Rogers
- Avi Kliger, Broadcom
- Syed Rahman, Huawei
- Haleema Mehmood, Huawei
- Brian Kinnard, CommScope
- Bill Powell, Alcatel-Lucent
- Duane Remein, Huawei

# Attendance – 4/10/13 Conf Call

- Ed Boyd, Broadcom
- Bill Keasler, Ikanos
- Christian Pietsch, Qualcomm
- Leo Montreuil, Broadcom
- Steve Shellhammer, Qualcomm
- Joe Solomon, Comcast
- Nicola Varanese, Qualcomm
- Mark Laubach, Broadcom
- George Hart, Rogers

## **OVERVIEW & TOPICS**

## Overview

#### Objective

- Define the process for the CLT PHY to connect to CNU PHY before the MAC is enabled.
- Define any re-negotiation or PHY parameter procedure.
- Define the PHY parameters to be configured over MDIO & Auto-Negotiation
- What happens after CLT PHY & CNU PHY power up?
- What parameters are PHY? (others are MAC)

#### Output of the Ad Hoc

- Baseline proposal
  - A single agreed solution is best.
  - Two or more options with pros and cons is the other option.
- Joint Presentation for next meeting

# **Link Topics**

- Link Transport Methods
  - Upstream
  - Downstream
  - e.g. Time Inserted or Frequency Inserted, or other
  - Protocol
- Auto-negotiation-Link state machine
  - Finding the Downstream
  - Speeding up the process
  - Initial Upstream
- Message Format & Addressing
  - e.g. Address + Register Pages
- Protocol
  - Dynamic or Static: Master or Slave, who makes change
  - e.g. Echo Protocol
- Parameters and Status Indicators
- MAC Discovery Compatibility

# Parameters & Status Indicators

#### **System Wide Possible**

- TDD or FDD
- Power management control
- Note: Probing of the entire data channel would be handled in the MAC channel and not PHY link channel

#### **Downstream Definition Possible List**

- Number of Downstream OFDM channels
- 192MHz OFDM Channels Characteristics
  - Center Frequency, Cyclic Prefix, FEC, Interleaver type/depth, symbol length
- 192MHz OFDM Channels: Available Sub-Carrier (Frequency allocation)
- 192MHz OFDM Channels: Sub-Carrier Modulation Order

#### **Upstream Definition Possible List**

- Upstream PHY Link Channel frequency
- Number of Upstream OFDM channels
- 192MHz OFDM Channels Characteristics
  - Center Frequency, Cyclic Prefix, FEC, Interleaver type/depth, symbol length
- 192MHz OFDM Channels: Available Sub-Carrier (Frequency allocation)
- 192MHz OFDM Channels: Sub-Carrier Modulation Order
- Transmit Power Level
- Transmit Offset

Does not carry MAC Layer or above Frames (Configuration for upper layers could be carried)

# Start Up Time Budget

- Finding the Downstream Channel
  - Hunt frequency and find preamble(Estimate at 2 seconds)
- Configuration for Downstream MAC channel
  - 1 second to transfer sub-carrier configuration

# **Evaluation Criteria**

- Link establishment time.
- Simplicity
- Must work all of the time
- Must work below the MAC
- Bandwidth used

# **Definitions**

PLC – PHY Link Channel

# **LINK TRANSPORT**

# **Link Transport Notes**

- How many CNUs are supported?
  - In general, this is a design specification issue but we need to size fields.
  - Fields should be 15 bits to match LLID size.
  - Practical Numbers for analysis: 256 CNU PHYs per CLT PHY. (8 LLIDs per CNU, what does really mean to the PHY?)
- Do we need a Link configuration on the CLT PHY for every CNU PHY?
  - Some parameters will be common but others will be unique.
  - If we have to specify transmit power, delay offset, etc; they would be unique.
- How fast does it need to be? What is the data rate?
- How is the initial contention handled?
  - Broadcom Proposal: Random Symbol Offset or backoff a number of slot opportunities
- Do we need to detect collisions or just provide avoidance?
  - Broadcom Proposal: Avoidance
- How do we find the initial downstream channel?
  - Broadcom Proposal: Stored from previous position. Hunt based on 6MHz and/or 8MHz center frequencies.
- Do we need to acknowledge information from CLT PHY to CNU PHY?
- How fast do things change in the Network?
  - Updates in minutes.

# **Link Transport Notes**

- How do we handle ingress noise on PHY link channel?
  - Double the channel
  - Move the channel
  - Avoid placing it on top of ingress, use clean spectrum, low modulation order. Only move if required.
- Do we define a grid position for the PHY link channel to simplify searching?
  - One location in a 24MHz channel? (Centered or first carriers or last carriers?)
  - One location in 6MHz and/or 8MHz channel grid? (Centered or first carriers or last carriers?)
  - One location in 2MHz channel grid? (Centered or first carriers or last carriers?)
- How do we transport multiple profile configurations if needed?
  - Option 1: Carry base profile in PHY link channel and bring up MAC with it. Use OAM to configure additional profiles.
  - Option 2: Configure all profiles in the PHY link channel.

# Link Transport – Downstream Channel

- How many PHY link channels do you need in the downstream?
  - 1 per 192 MHz
  - 1 for entire downstream
- How much data is needed in the channel?
- How much preamble is needed in the channel?
  - 1 symbol might work with auto-correlation
  - 2 symbols is simpler
  - 8 symbols is easy to find
- We need to define a fixed pattern (preamble) in the downstream PHY link channel
  - Can we use a CP instead of a preamble?
  - Fixed period?

# Link Transport – Downstream Data Rate

#### Determine the required rate

- Guessing the bandwidth of configuration of the modulation [channel worst case]
  - 4 channels (of 192MHz) x 16K carriers per block x byte per carrier = 64K Bytes
  - If initial configuration time of 1 second is required, then 64K Bytes needs 512Kbps
  - Double this so 1Mbps.
  - 1Mbps @ 16QAM is 256KHz
    - without overhead, 5 carriers at 4K FFT, 50KHz
    - 1% at 24MHz
  - Duane to expand on the analysis

# Link Transport – # of Channels

- Do we want 1 PHY link of 1Mbps per 192 MHz channel downstream?
  - Is it a unique channel or just a duplicate if isolated channels?
  - Option 1: downstream is unique per 192MHz but upstream information would be the same if sharing the same upstream channel. All center Freq of downstream 192MHz blocks
  - Option 2: Duplicate entire PHY link so a multiple channel only needs to listen to 1 for all information
  - Option 3: Single PHY Link channel. Any lower capabilities CNU must listen to common channel that carries the PHY Link channel.
  - The decision for 1 per 192MHz or 1 per downstream can be linked to the decision on required CNU channel support. The PLC must follow this decision.
- Do we want 1 PHY link of ?Mbps per ? MHz channel upstream?
  - For TDD, upstream and downstream channel count would likely be the same.
  - Multiple PHY Link channels will use 2 transmitters out of the limit
  - Number of transmitters limit will grow as channel size increases?

# Downstream PHY Link Channel

- Number of preambles of symbols?
  - Fixed pattern, BPSK, PN sequence is an example
  - 2 symbols is used in LTE
  - 2 maybe difficult to detect in bad SNR, 8 would be able to support bad SNR
  - Avi simulation results show 8 symbols has high detection rate
  - Avi will show presentation on results at the next meeting
- How often should preamble be repeated?
  - Every 128 symbols, 8 preamble symbols (1/16<sup>th</sup> of PHY link channel) [Avi]

## Downstream PHY Link Channel

- Cycle Size of PLC
  - Could be a configured size.
  - The maximum period will be defined so the searching time is known
  - The minimum period will be related to the frame alignment indication
- PLC preamble start relative to data channel frame alignment indication
  - The PLC position could be used to identify a known position in the downstream cycle for TDD.
  - In FDD, the PLC position could be aligned with pilot rotation

# **Upstream PHY Link Channel**

- PHY Link upstream
  - Narrow Channel
  - Sets the symbol boundary: Timing advance
- How do we send on all upstream carriers so we can "tune" the upstream?
  - Tuning is modulation selection, phase, amplitude, power
  - Tuning is a burst of pilots
  - Fixed cycle in the PHY option 1
  - MAC triggered event option 2
    - What should the MAC send and should it be put on the wire?
    - Would it make sense to send the FEC block?

Downstream PHY Link Channel

## **BASELINE PROPOSAL**

## Overview

#### Objective

- The PHY Link Channel (PLC) provides a physical layer management path for configuration and status monitoring outside of MAC layer (MPCP) messages or OAM messages.
- The PLC can be used before or after MAC layer registration to communicate with a remote PHY.
- The PLC allows for adapting the PHY configuration to coax conditions.
- The PLC allows for hitless configuration switch over. (SP#10)
- The PLC allows for feature detection and negotiation of features between the CLT PHY and CNU PHY.

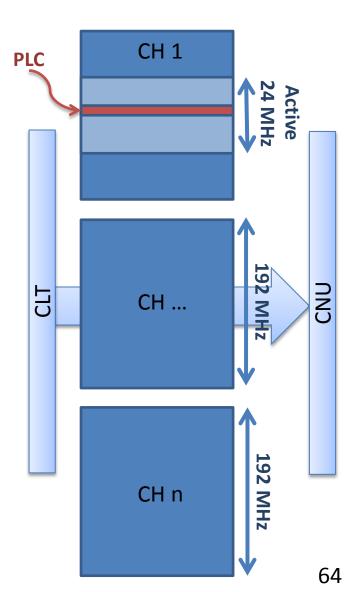
#### Downstream PHY Link Channel Location

#### CLT Location Configuration

- The PLC location will be configured via MDIO on the CLT PHY.
- Support for Multiple PLCs is for further study. (i.e. redundancy or channel limited CNUs)
- A PLC is not required on every 192MHz channel but can be placed in multiple channels.
- PLC must be placed on a 1MHz grid between (x MHz and y MHz based spectrum Ad Hoc) (SP #14)
- PLC must be placed in a minimum continuous spectrum of 24MHz wide. (SP #13)

#### CNU Location Detection

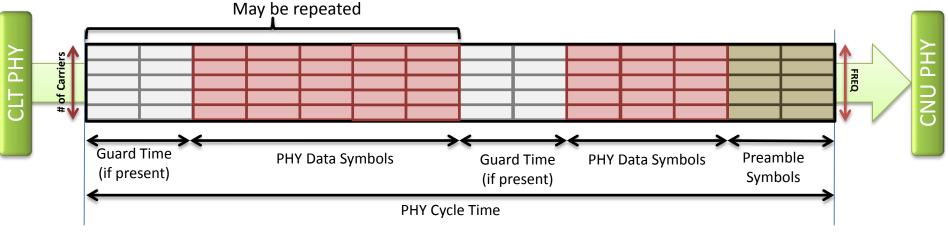
- The PLC location will be detected by the CNU PHY using a vendor specific search algorithm. (last location, carrier configuration information, etc)
- MDIO registers are defined to enable hunting.



# Downstream PLC Hunting

- MDIO Registers will be defined to control the Downstream PLC Hunting in the CNU PHY.
- MDIO register definition
  - PLC\_SRCH\_ FREQ\_ START (R/W) [13 bits]
    - 1 MHz units (range of 0 to 8 GHz)
  - PLC\_SRCH\_ FREQ\_ STEP (R/W) [8 bits]
    - 1 MHz units (range of 0 to 255MHz)
  - PLC\_SRCH\_CNT (R/W) [13 bits]
    - Number of steps to take (range of 0 to 8K-1)
  - PLC\_SRCH\_ CNTRL (R/W) [1 bit]
    - Start and Stop a search
  - PLC\_SRCH\_ STATUS (RO) [2 bit]
    - Indicates a search in progress
    - Indicates a completed search as successful or unsuccessful.

### Downstream PHY Link Channel Definition (1)



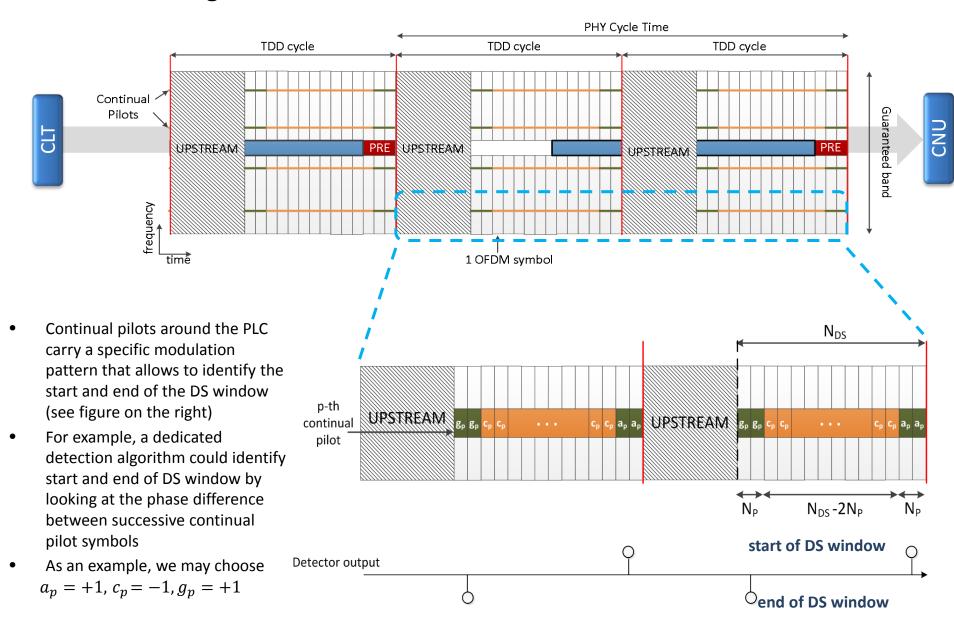
- The PHY Link Channel occupies 400KHz of spectrum. (M#26)
  - The PLC will be composed of 8 adjacent sub-carriers with the 4K FFT and 16 adjacent sub-carriers with the 8K FFT. (M#26) (SP #12)
- The PHY Link Channel is isolated in frequency from the MAC layer data.
   (M#25)
- The PHY Link Channel will use the same cyclic prefix (CP) and symbol duration as the MAC data channel. (M#5)
- The PHY Link Channel will consist of Preamble Symbols and PHY Data Symbols. Guard Time or Empty symbols maybe included. (M#25)
- The PHY Link Channel will use 16-QAM for all PHY Data Symbols. (M#3)

66

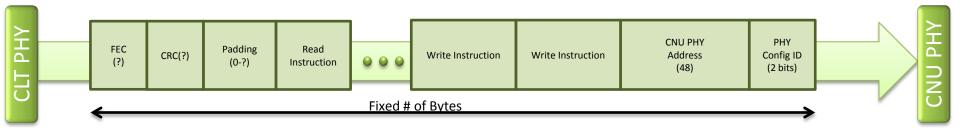
#### Downstream PHY Link Channel Definition (2)

- The PHY Link Channel will be a repeated cycle. (SP #15)
- The PHY Cycle time will be aligned with the MAC data channel.
  - In TDD mode, the PHY Cycle Time will be time aligned with the TDD Cycle Time (maybe multiple). (SP #16)
  - In FDD mode, the PHY Cycle Time will be time aligned with the staggered pilot pattern. (SP#16)
  - The minimum and maximum PHY Cycle Time will be TBD
- The PHY Link Channel cycle will contain TBD preamble symbols.
- Preamble Symbols will have a single fixed pattern & modulation order (SP #17)
  - Preamble pattern is TBD.
- The Preamble will not have error correction for burst noise. (SP #17)
- Infrequent errors in the preamble shouldn't prevent decoding of the PLC after locking onto cycle. (SP #17)

#### Detecting start and end of DS window in TDD Downstream PLC



# Downstream PHY Link Frame



- A PHY Link Cycle will have one or more Downstream PHY Link Frames
- The PHY Link Frame will be a fixed size
- PHY Link Frame will contain a PHY Destination Address.
  - The MAC Address of the CNU maybe used as a PHY address.
  - CNU PHYs will receive instructions from the Broadcast Address or Unicast Address.
- The PHY Link Frame will contain a 2-bit PHY Configuration Identifier to allow for hitless switchover of select PHY configurations. (SP#10-11)
- The PHY Link Frame will contain one or more instructions to a remote PHY's registers.
- The PHY Link Frame may contain a CRC-? for error detection (TBD)
- The PHY Link Frame will contain forward error correction. (M#23)

**PHY Link Channel** 

# **STRAW POLLS**

# Straw Poll #1

 Should the downstream PHY link channel be a fixed modulation order (e.g. QPSK, 16QAM, 64QAM)?

• Y: 27

• N: 1

• Abstain: 7

# Straw Poll #2

• The PHY Link Channel should use 16QAM Modulation order?

• Y: 11

• N: 0

• Abstain: 0

• The PHY Link Channel should use the same CP size and symbol duration as the data channel?

• Y: 11

• N: 0

 A CNU will auto-detect the CP size and sub-carrier spacing (symbol duration) of the downstream PHY Link Channel [Not provisioned at CNU]

• Y: 12

• N: 0

• The downstream PHY link channel should be a dedicated set of carriers in every downstream symbol (isolated from MAC data).

• Y: 13

• N: 0

PHY-Link register

I think that the read/write capability of all/nearly all CNU PHY registers should be the same between the PHY-Link (from CLT) and MDIO (from CNU)

```
Yes ___4___

No, some ____1

No, None ___1__

Abstain ___ 3 ___
```

The downstream PHY Link should include an error correcting code or error checking code?

Error Correcting \_25\_\_\_\_

Error checking Code \_4\_\_\_\_

Nothing \_0\_\_\_\_

Abstain \_\_7\_\_\_\_

The PLC is transparent to the MAC.

No Additional Jitter and latency

No additional Buffering

Yes \_\_36\_

No \_0\_\_

Abstain \_2\_\_

The Downstream PHY Link Channel shall be composed of a preamble (with start of frame delimiter) and PLC frame. It will not include MAC Data. Note: Guard time or dead-time may also be included.

Yes \_23\_

No \_0\_

Abstain \_10\_

 EPoC must support hitless switchover for certain PHY configuration (e.g. Bit loading, Nulling)?

• Yes: 32

No: 0

 The PLC should include a Configuration ID for hitless switchover?

• Yes: 31

• No: 0

• Abstain: 3

• The 8 (4K FFT) or 16 (8K FTT) sub-carriers for the downstream PLC will be adjacent carriers.

• Yes: 11

• No: 0

• Abstain: 2

 The downstream PLC must be placed within the minimum EPoC spectrum block (currently 24MHz)

• Yes: 12

No: 0

• Abstain: 0

 The downstream PLC locations will be on a 1MHz grid (interval).

• Yes: 8

• No: 0

The PLC preamble will repeat on a configured PLC Cycle Time.

In FDD mode, the PHY Cycle Time will be time aligned with the staggered pilot pattern.

• Yes: 10

• No: 0

In TDD mode, the PHY Cycle Time will be time aligned with the TDD Cycle. The PHY Cycle Time may be multiples of the TDD Cycle.

• Yes: 10

No: 0

- PLC Preamble Symbols will have a single fixed pattern & modulation order.
- The PLC Preamble will not have error correction for burst noise.
- Infrequent errors in the preamble shouldn't prevent decoding of the PLC after locking onto the PLC cycle.

• Yes: 9

No: 0

 In the EPoC continuous downstream PHY, the FEC codeword will be of a fixed size, that is an integer multiple of 65 bits (shortened 64b/66b encoded vector).

• Yes: 11

• No: 0

• In the EPoC Continuous downstream PHY, the PLC shall transmit (either in all or some PLC frames) a pointer in bits to identify the start of the first FEC complete codeword in the following PLC frame.

• Yes: 11

• No: 0

**PHY Link Channel** 

## **MOTIONS**

 The Downstream PHY Link Channel shall use a fixed modulation order of 16 QAM to carry PHY link information.

Mover: Ed Boyd

Seconder: Kevin Noll

• Y: 39

• N: 0

• Abstain: 0

Technical Motion >=75%

 A CNU shall auto-detect the CP size and sub-carrier spacing of the downstream PHY Link Channel

• Y: 40

• N: 0

Abstain: 0

Mover: Ed Boyd

• Seconder: Juan Montojo

Technical Motion >=75%

- The Downstream PHY Link Channel shall use the same CP size and symbol duration as the data channel.
- Y: 42
- N: 0
- Abstain: 0
- Mover: Ed Boyd
- Seconder: Eugene Dai
- Technical Motion >=75%

The downstream PHY Link shall include an error correcting code.

Mover: Juan Montojo

Seconder: Kevin Noll

Yes \_\_\_37\_\_\_\_

No \_\_1\_\_

Abstain \_\_\_4\_\_\_

Technical Motion >=75%

The PLC will be transparent to the MAC.

No Additional Jitter and latency No additional Buffering

Mover: Sanjay Kasturia

Seconder: Avi Kliger

Yes \_\_\_39\_

No \_\_0\_

Abstain \_\_\_2\_

Technical Motion >=75%

The Downstream PHY Link Channel shall be composed of a preamble (with start of frame delimiter) and PLC frame. It will not include MAC Data. Note: Guard time or dead-time may also be included.

Mover: Juan Montojo

Seconder: Ed Boyd

Yes \_\_40\_\_\_

No \_0\_\_

Abstain \_1\_\_

Technical Motion >=75%

March 2013 - Orlando Meeting

The Downstream PLC will be 400KHz wide without continuous pilots. 8 subcarriers at 50KHz spacing or 16 subcarriers at 25KHz spacing.

Mover: Nicola Varanese

Seconder: Avi Kliger

Yes \_31\_

No \_1\_\_

Abstain \_10\_\_

Technical Motion >=75%

Earlier Presentations on Link

#### REFERENCE MATERIALS

PHY Link Channel Ed Boyd, Hesham ElBakoury, Duane Remein

# DOWNSTREAM COMMAND FORMAT PROPOSAL

# Downstream PHY Register Instruction

- A PLC frame will contain 1 or more PHY Register Instructions.
- The PHY Register Instruction is variable length based on the OPCODE used.
- OPCODEs support reading and writing MDIO addresses.
- The write/read verify command allows for an acknowledged write.
- Up to 32 consecutive addresses can be configured or read with a single command.
  - Example for writing 8 addresses in the PHY
    - With Consecutive Address: Opcode (1B) + Address (2B) + 8xWriteData(2B) = 19 Bytes
    - Without Consecutive Address: [Opcode (1B) + Address (2B) + WriteData(2B)]x8 = 40 Bytes

