EPoC Framing – Rev 2

Authors:

Avi Kliger; Broadcom

Changes From Previous Version

- Single RB for the PHY Discovery Window
 - Similar to Fine Ranging
- Option for PDW to cross Superframes withdrawn



Some definitions and Conventions

- Upstream subcarrier (SC) Types
 - Allocated SC: a SC which is assigned to a RB to be used for US data transmission (either MAC data or PHY Link)
 - **Unallocated SC**: a SC which is used for Probe symbols but is not allocated to any RB
 - **Excluded SC**: a SC in which no transmissions is allowed (zero corresponding inputs to iFFT)
 - Active SC
 - A SC that is not excluded (either Allocated or Unallocated)

Parameter conventions

"D" (for Duration) measured in us (ms if appropriate)

"S" (for Spectrum) measured in kHz (MHz if appropriate)

Subscripting convention

Uppercase subscript(s) – describe object

(S = Symbol, CP = Cyclic Prefix, B = useful Symbol, O = OFDM, PL = PHY Link, PLW = PHY Link Window, RB =

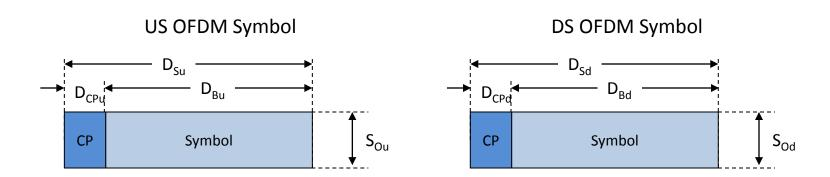
Resource Block, SF = Superframe)

Lowercase subscript – direction (u = upstream, d = downstream)

- Resource Element (RE)
 - One allocated Sub-carrier in one symbol
- Resource Block (RB)
 - Contiguous spectrum of 1, 4, or 8 SC's
 - Not including Unallocated SC's
 - Not including Excluded SC's
 - Duration of an RB
 - 8, 12 or 16 symbols



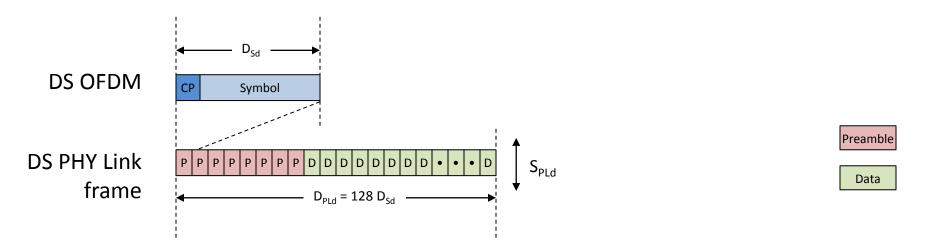
EPoC OFDM Symbols



- OFDM Symbol parameters
 - Symbol duration (D_{Su} , D_{Sd})composed of
 - Useful Symbol duration (D_{Bu}, D_{Bd}); fixed at 20 us
 - Cyclic Prefix duration (D_{CPu}, D_{CPd}); configurable (Ref CI 45.2.1.108/110)
 - US {1.25, 1.875, 2.5, 3.125, 3.75 us}
 - DS {1.25, 2.5, 3.75 us}
 - OFDM Channel Spectrum (S_{od}, S_{ou});
 - The range of frequencies from the lowest active subcarrier to the highest active subcarrier
 - Measured between center frequencies of the subcarriers
- OFDM symbol parameters are set at network provisioning (requires network restart to change)



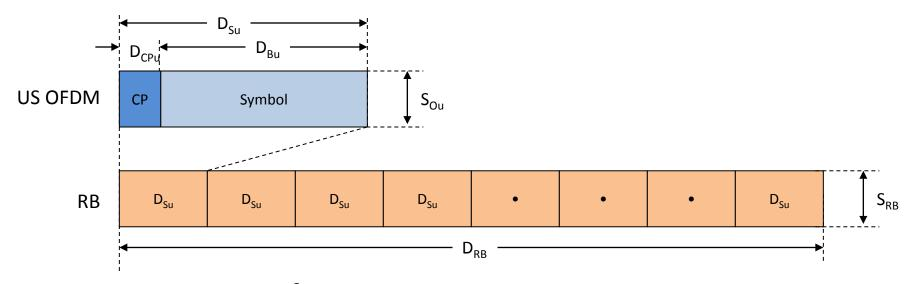
EPoC Downstream Frame



- Downstream framing composed of two items
 - Downstream Symbol Time (D_{Sd}) composed of
 - Useful symbol time (D_{Bd}); fixed at 20 us
 - Downstream CP time (D_{CPd}); variable {1.25, 2.5, 3.75 us}, set at network initialization (Ref Cl 45.2.1.108)
 - Downstream PHY Link Frame (D_{PLd})
 - Fixed at 128 * D_{Sd}
 - 2.72 us $\leq D_{PLd} \leq 3.04$ us (given D_{Bd} and range of D_{CPd})
 - PHY Link channel uses eight subcarriers



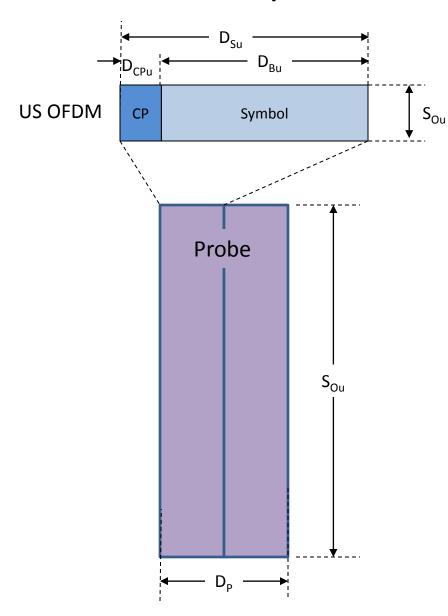
Upstream Framing: EPoC Resource Block



- Upstream OFDM frame parameters
 - RB duration (D_{RB}); configurable: 8, 12, 16 symbol durations (D_{Su})}
 - RB spectrum (S_{RB}); configurable: {1, 4, or 8} contiguous Allocated SC's
 - Proposed registers in 4/16 call
 - RB Volume; $V_{RB} = D_{RB} * S_{RB}$
- Resource Block Constraints
 - All RB's have same number of symbols and the same number of subcarriers
- Resource Block parameters are set at network initialization



Upstream Framing: Probes



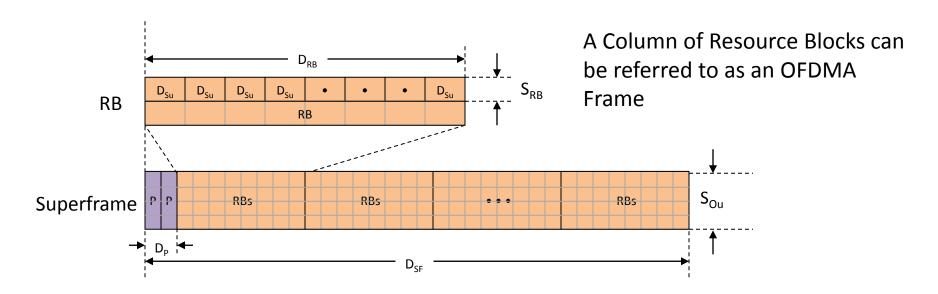
Parameters

- Probe duration; $D_P = N_P * D_{su}$
- Probe Spectrum; same as symbol (S_{Ou})
- Probes Constraints

$$2 \le N_p \le 4$$

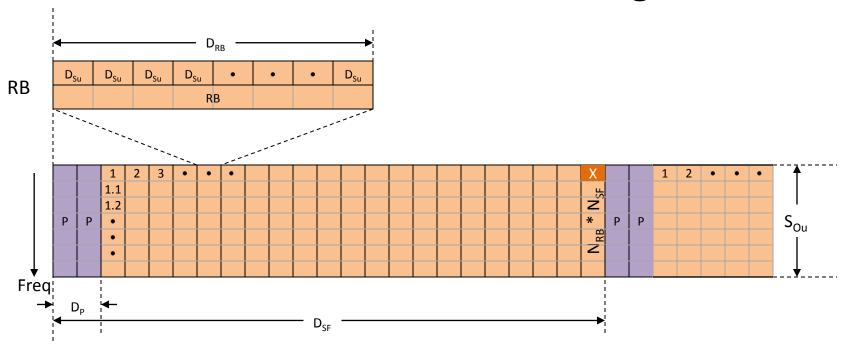
Set at network initialization

Upstream Superframe



- Upstream Superframe comprises of Probe symbols followed by an integer number (N_{SF}) of RB columns
- Upstream Superframe Parameters
 - SF Duration; $D_{SF} = D_P + N_{SF} * D_{RB}$
 - Duration is the Probes plus an integer number of US Resource Blocks
 - Spectrum; S_{Ou} set via US Profile descriptor (Ref Cl 45.2.7a.2)
- Superframe parameters are set at network initialization

OFDMA Frame Numbering

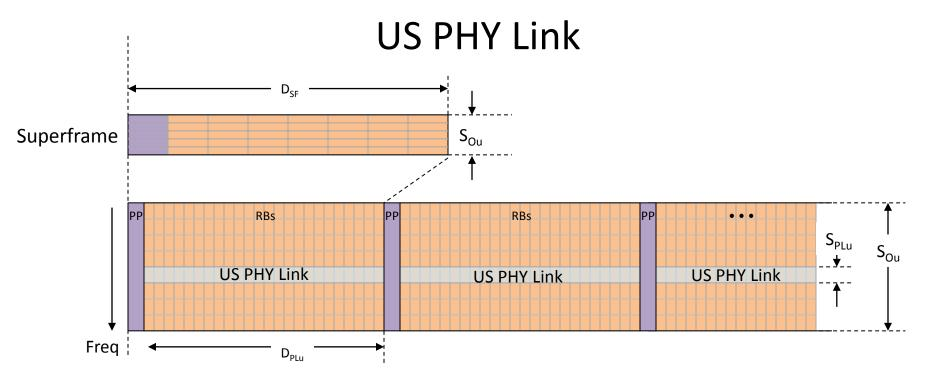


OFDMA Frame numbering

- Each OFDMA Frame (a column of RBs) is numbered using an integer
- Individual Resource blocks within an OFDMA Frame can be referenced using a decimal if needed – numerated from lowest frequency to highest frequency

Superframe RBs Usage

- US Superframe RBs contains
 - Data RBs
 - Upstream PHY Link RBs
 - Including: PHY Discovery RBs and Fine Raging response RBs
- RB usage constraints
 - Number of MAC data resources in a Superframe is constant for all Superframes
 - A SF may include either:
 - Data RBs and PHY Link
 - Data RBs and PHY Discovery RBs and PHY Link
 - Data RBs and Fine Ranging response RBs and PHY Link
 - Number of resources consumed by US PHY Link plus PHY Discovery Window plus Fine Ranging response is constant for all Superframes
- RB usage parameters are set at network initialization
 - May differ between superframes with the above constraints

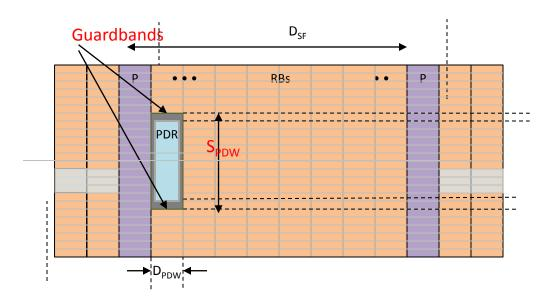


Upstream PHY Link frame Parameters

- Duration; $D_{PLu} = D_{SF} D_{P}$
- Spectrum; $S_{PLu} = N_{PLu} * S_{RB} (S_{PLu} \text{ is a constant [consider 400 kHz]})$
- Starting SC is determined by parameter US PHY Link Start (Ref Cl 45.2.1.114) provisioned before network initialization
- Not transmitted during Probe Symbols
- Starting OFDMA Frame for any given US transmission indicated in DS PHY Link header
- Volume; $V_{PLu} = (D_{SF} D_P) * S_{PLu}$



PHY Discovery Window Embedded in a Superframe

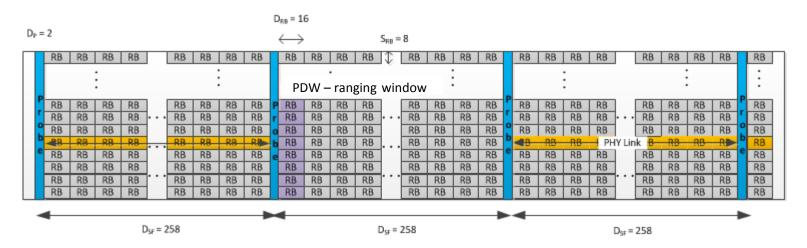


- PHY Discovery Window parameters
 - Duration: $D_{PDW} = D_{RB}$
 - determined by parameter PHY Discovery duration (Ref Cl 45.2.1.115)
 - Spectrum; -S_{PDW} fixed at 128 * 50 kHz (inc. guard band)
 - Volume; $V_{PDW} = S_{PD} * D_{PDW}$ (may include an additional 2 symbols if overlapping Probes)
 - Starting Symbol is determined by parameter PHY Discovery start (Ref Cl 45.2.1.115)

Numerical Examples: PHY Discovery and US PLC with Superframe size of 254-258 Symbols (Corrected slide with a single RB PD window)

- PHY Discovery Window in a single Superframes
 - SF duration is between 5.5 mSec to 6.2 mSec
 - PDW durations < A single RB

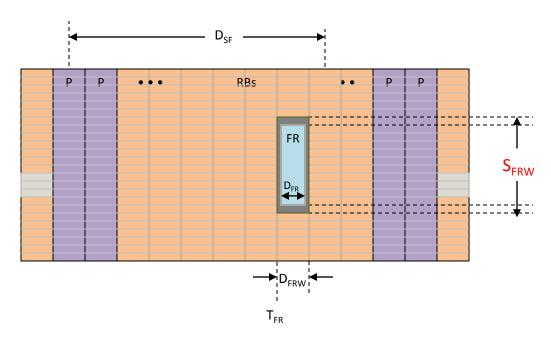
D-PDW (uSec)	D-RB (symbols)	D-SF (symbols)	Dp (Symbols)	D-FR (symbols)	S-FR (SC)	S-PLu (SC)	V-FR	V-PLu	D-PDW 1 (Symbols)	D-PLu1 (Symbols)
340	16	258	2	16	128	8	16	2048	16	0
255	12	254	2	12	160	8	12	2016	12	12
170	8	258	2	8	160	8	8	2048	8	96



Superframe with $D_{RB} = 16$



Fine Ranging Window



- Fine Ranging window parameters
 - Duration and spectrum similar to PD window
 - Start; T_{FR} determined by a parameter passed over DS PHY Link
- Constraints
 - aligns to same boundary and placement conditions as RBs

Questions?

Comments?

THANK YOU