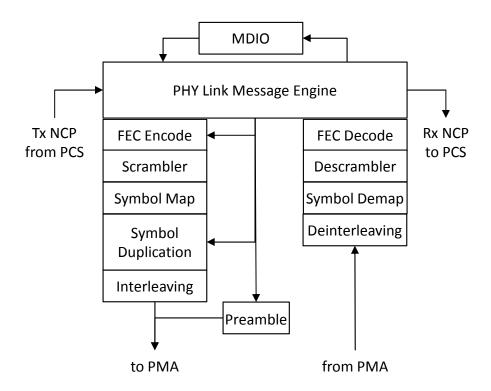
## PHY Link functional block diagram



**PHY Link block diagram** 

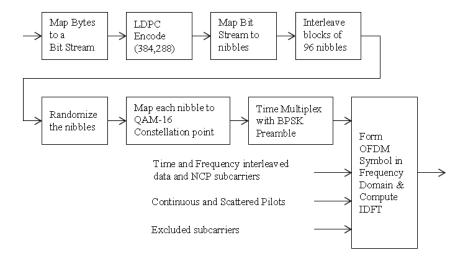


Figure 102-4—PHY-Link architecture

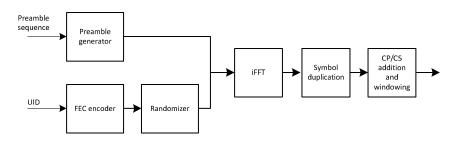


Figure 7-20 - Block Diagram of Initial Ranging Transmitter Processing

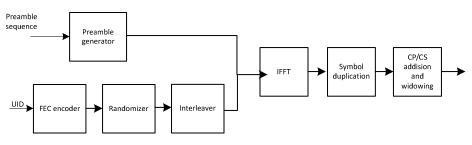


Figure 7–25 - Fine Ranging Transmitter Processing