

## 400GbE DMT Tolerance to MPI

Toshiki Tanaka, Tomoo Takahara - Fujitsu Limited Hideki Isono, Hisaya Sakamoto, Yuji Miyaki - Fujitsu Optical Components

#### Introduction

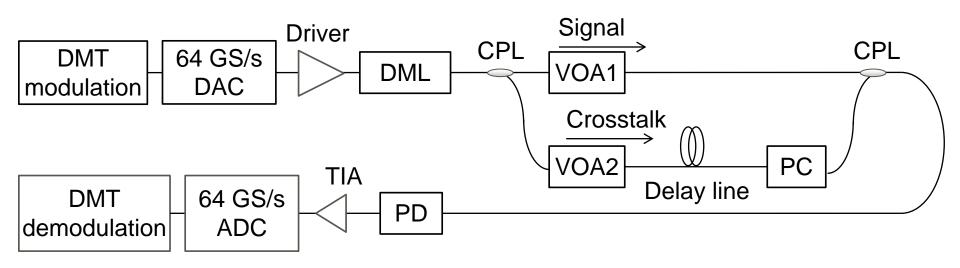


- Wikipedia: **Multipath interference** (MPI) is a phenomenon in the physics of waves whereby a wave from a source travels to a detector via two or more paths and, under the right condition, the two (or more) components of the wave interfere.
- MPI(Multipath interference) degrades optical signal quality.
  - Severity of degradation depends on modulation format
- This contribution experimentally demonstrates DMT tolerance to MPI.

### **Experimental Setup**



- 116 Gbps Discrete Multi-Tone (DMT)
- 64 GS/s DAC and ADC evaluation boards with off-line processing
- MPI emulated by interfering signal with attenuated signal copy
- Adjusted for worst case condition
  - Aligned polarization of signal with copy/crosstalk signal for maximum interference

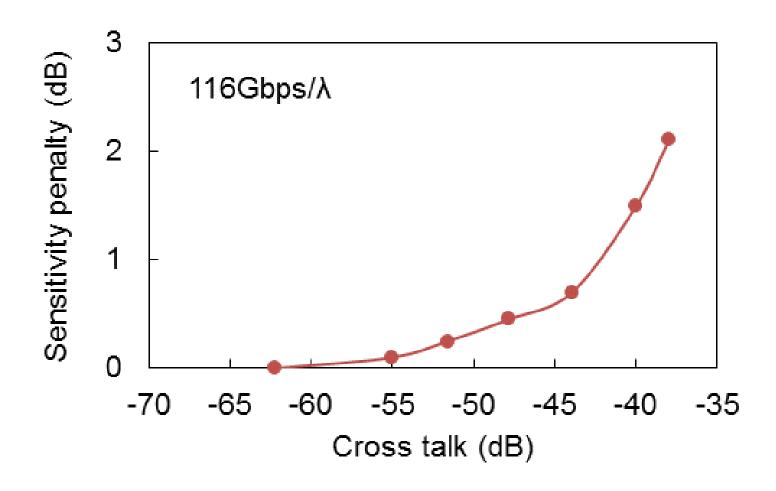


(DML: Directly modulated laser, VOA: Variable optical attenuator, CPL: Coupler, PC: Polarization controller, TIA: Trans-impedance amplifier)

#### **Experimental Result**



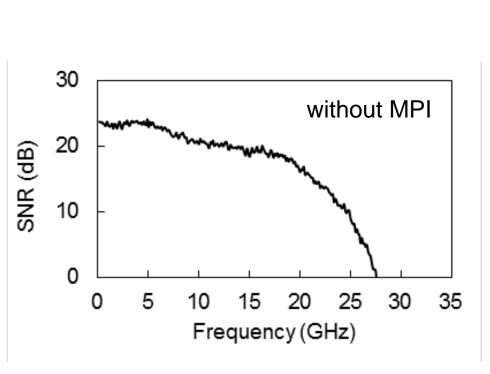
Measured sensitivity penalty vs. cross talk

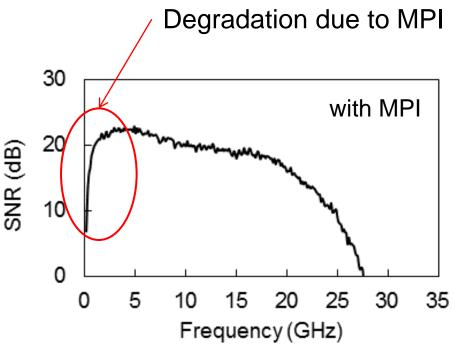


### High tolerance to MPI in Optical DMT



- MPI affects low frequency components of DMT spectrum
- Only a small portion of the DMT spectrum is degraded
- DMT adjusts by adaptive bit loading of subcarriers

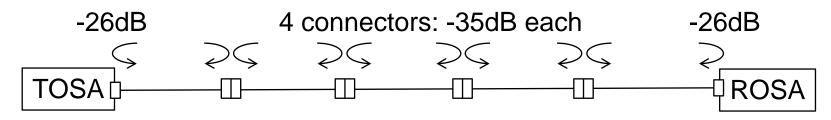




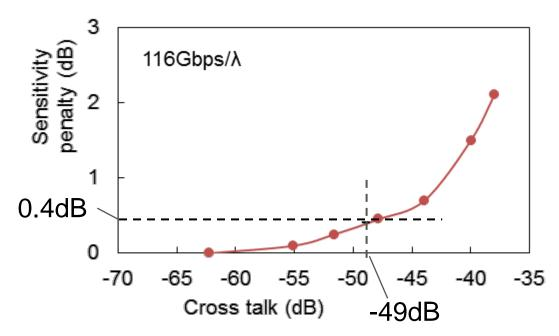
#### Reference Model for MPI Specification



Reference model based on bhatt\_3bs\_01a\_0714.pdf



Corresponds to -49dB crosstalk (farhood\_01\_1112.pdf)



-49dB crosstalk translates to 0.4dB sensitivity penalty

## Summary



- Experiment on MPI tolerance for 400GbE DMT with 4 lamda
  - MPI only affects a small portion of the low frequency DMT spectrum
  - DMT can adjust with adaptive bit-loading
- Sensitivity penalty due to MPI (with worst case conditions)
  - Less than 0.4dB in our proposed model
    - Reflectance of TOSA=-26dB, ROSA=-26dB(common specification), and In-line connector=-35dB(bhatt\_3bs\_01a\_0714.pdf)

# Thank you