Authentication and Encryption in EPON

Ken Murakami: Mitsubishi Electric

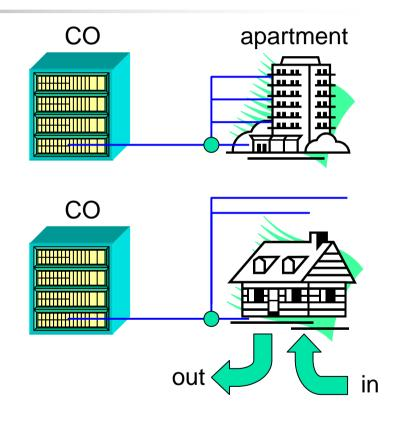
Supporters Yukio Fujimoto: NTT Osamu Yoshihara: NTT

July 2002

IEEE802.3ah EFM Task Force

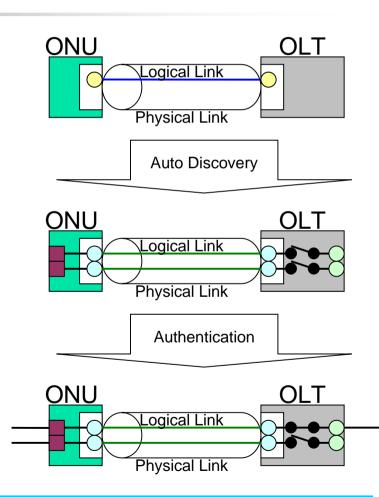
Purpose of Authentication

- Users without contract can be connected on PON section by Auto Discovery.
 - Pre establishment of optical fiber in newly-built apartment
 - Leaving of optical fiber at the moving
- Authentication on PON section is necessary!



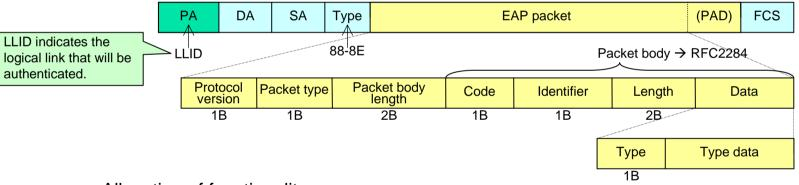
Authentication to whom?

- Discovered ONU contains one or more logical links.
- User makes a contract with service provider for each logical link.
- Authentication information (identity and password) are assigned to each logical link.
- Logical Link level authentication is suitable. Not for ONU.
- Behaviors
 - Users with contract can be connected toward SNI with the guarantee of bandwidth.
 - Users without contract should be assigned bandwidth for authentication.
 - Users without contract should not be connected to SNI.



Authentication Protocol

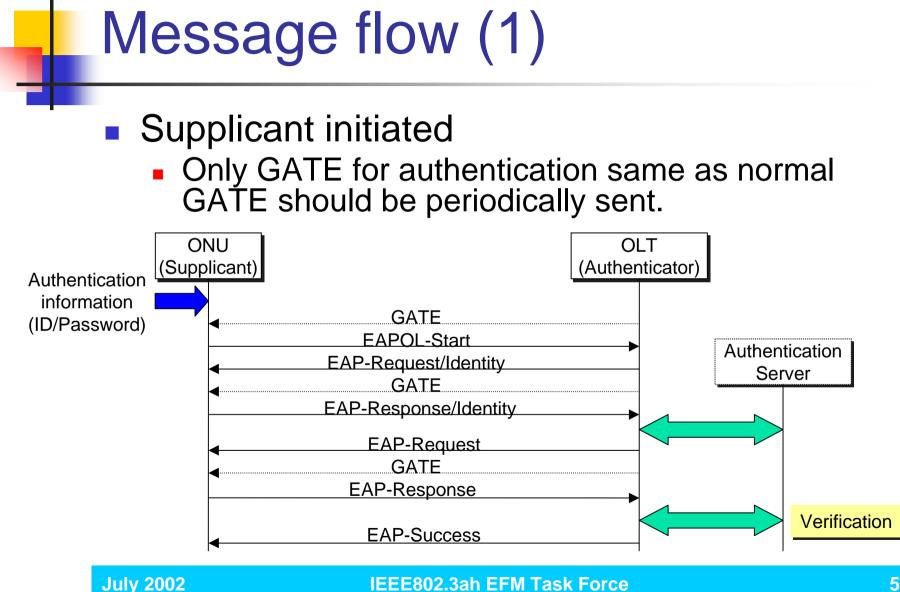
- 802.1x
 - EAPOL
 - Extensible Authentication Protocol encapsulation over LANs
 - EAP encapsulation with Ethernet MACs can be applied to EPON easily.

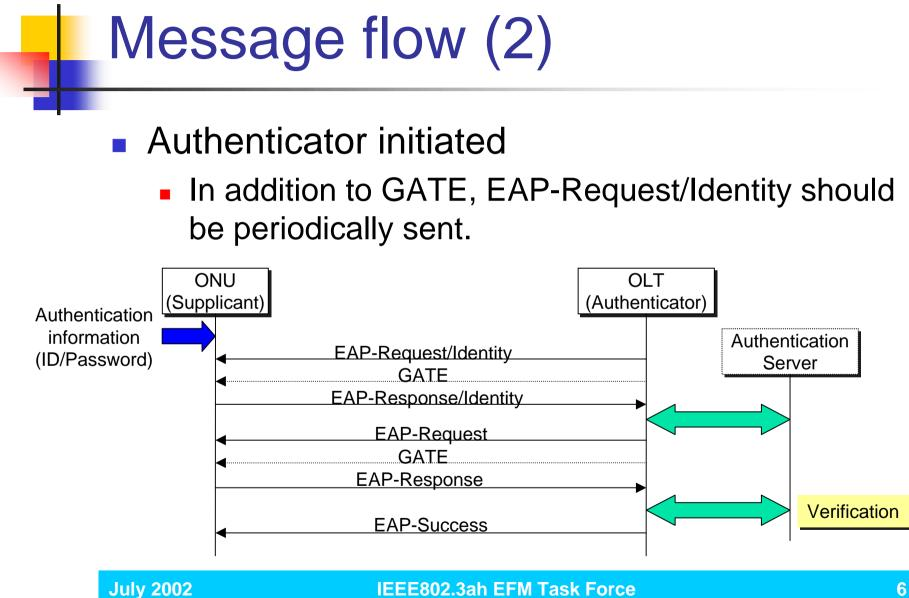


- Allocation of functionality
 - Authenticator →OLT
 - Supplicant →ONU
 - Authentication Server → Implementation matter
 - External equipment
 - Inside OLT
- Two types of message flow
 - Supplicant initiated
 - Authenticator initiated

July 2002

IEEE802.3ah EFM Task Force



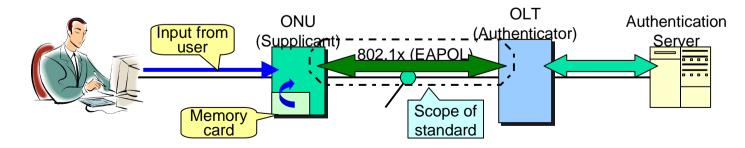


Authentication mechanism

- Password based authentication
 - EPON is wired and closed network. → no "man in the middle attack"
 - Authentication information is transferred in the upstream.
 → difficult to eavesdrop
 - Same intensity of authentication as P2P or dial-up is enough!
 - Long length of password such as WLAN is not necessary.
- Exchange of initial master key
 - 802.1x can exchange initial master key for encryption using EAP-TLS (RFC2716) as an example.

ID and Password

- Authentication information (Identity, Password)
 - Pre-registered in Authentication Server
 - How to give authentication information to ONU is implementation matter.
 - Memory card on ONU
 - Input from user .etc
 - Authentication Protocol on PON section is independent of the location of authentication server and the method how to give authentication information to ONU.



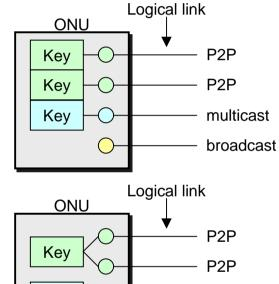
Purpose of Encryption

Downstream encryption

- Prevent eavesdropping of OAM traffic, MPCP messages and user frames
 - User frames are encrypted by Higher layer protocol. But it is not enough.
 - Eavesdropping of GATE enables users to analyze the traffic of other users.
- Encryption on PON section is necessary!

Encryption to whom?

- Two candidates
 - Encryption to each logical link
 - Common algorithm
 - Individual keys for each logical link (P2P)
 - Individual keys for each group (multicast)
 - No encryption for broadcast
 - Encryption for authenticated logical link
 - Encryption to each ONU
 - Common algorithm
 - Individual key for each ONU (P2P).
 - Individual keys for each group (multicast)
 - No encryption for broadcast
 - Maintenance of relationship between LLIDs and physical ONUs
 - Encryption for discovered ONU
- Our recommendation = Encryption to each logical link
 - MPCP is performed per logical link.
 - Grant assignment \rightarrow GATE is issued to a certain LLID.
 - Bridge \rightarrow Logical link corresponds to bridging port.
 - MPCP does not care physical ONU at all.





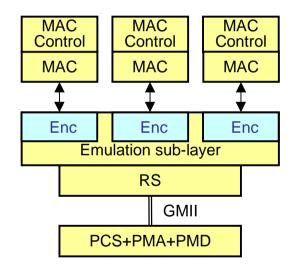
IEEE802.3ah EFM Task Force

Encryption algorithm

- Encryption algorithm
 - TBD
 - Packet length should be maintained.
 - No overhead due to encryption

Encryption layering

- Emulation layer has optional encrypt and decrypt function for each logical link separately.
 - Key update indication (e.g., encryption flag, key index) is included in preamble.
 - Encryption range
 - MAC frame (DA FCS)
 - Preamble including LLID and key update indication should not be encrypted.
 - All of frames including MPCP messages and OAM frames on authenticated logical link are encrypted.

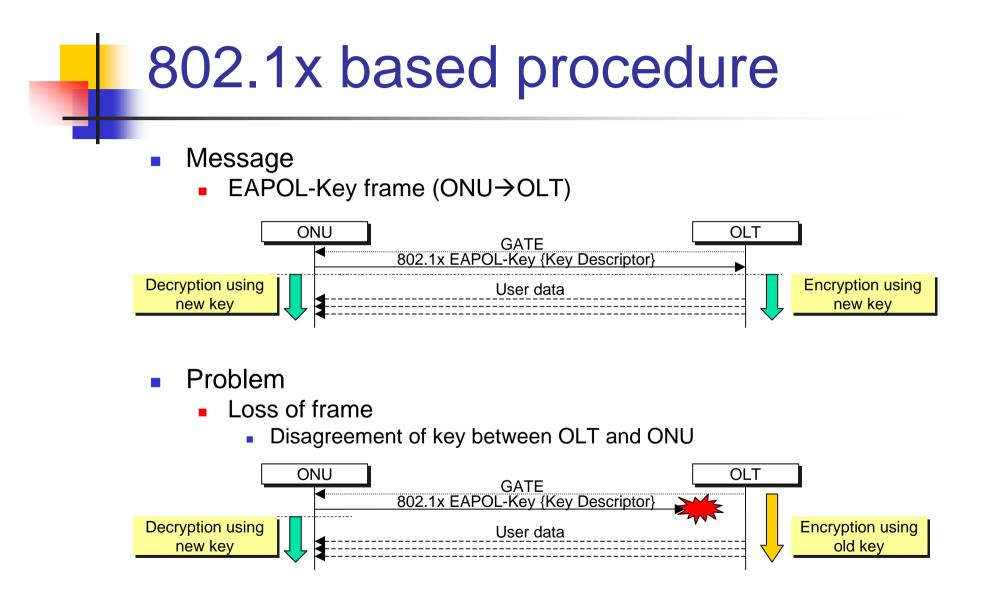


Creation of Encryption key (initialization)

- Process
 - Initial master key is exchanged in the authentication.
 - Master session key is derived from master key. (802.11i Annex J)
 - Transient session key is derived from master session key. (802.11i Annex I)
 - Encryption key is truncated from transient session key.

Encryption key update procedure (Re-keying)

- Encryption key can be updated periodically. The interval of update depends on algorithm.
- 802.1x based procedure
 - EAPOL-Key frame
 - Key Descriptor for the selected encryption algorithm should be specified in 802.1x.
 - MAC Control layer is responsible for the procedure.
- Key creation process
 - Master session key is derived from the current transient key and from the nonce contained in EAPOL-Key frame.
 - Transient session key and encryption key are derived using the same process as in the initialization.



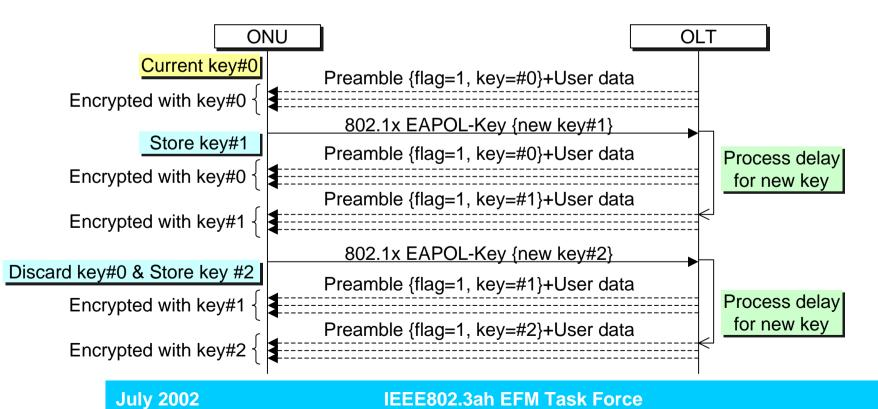
July 2002

Frame by frame indication of encryption

- Indication of encryption is necessary frame by frame.
 - Encryption flag
 - Encrypted or not encrypted
 - Key index
 - Current used key
 - Significant when encryption flag is set to 1
 - Others
- Use of preamble

Usage of flag and key index

- Encryption function stores 2 keys for smooth transition.
- Current used key is reported in preamble.



Conclusion

- Authentication
 - 802.1x based authentication protocol is applied on EPON.
 - Logical link level authentication is supported.
 - Initial master key for encryption is exchanged in the authentication.
- Encryption
 - All of frames including OAM frames and MPCP messages are encrypted in the downstream.
 - Logical link level encryption is applied.
 - Encryption is performed on the authenticated logical link.
 - Emulation layer has encryption and decryption function.
 - Entire MAC frame (DA~FCS) is encrypted.
 - MAC control layer is responsible for encryption key update procedure.
 - Creation of encryption key and re-keying based on 802.1x and 802.11i
 - Encryption flag and key index are indicated in preamble frame by frame.

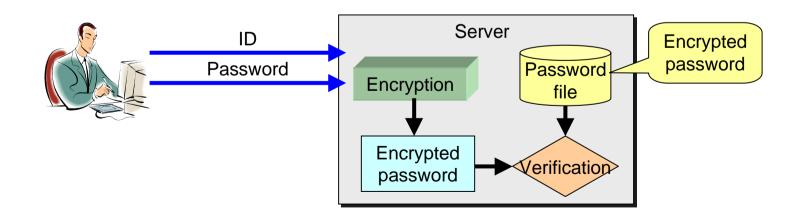
Issues

Authentication

- Exchange of initial master key for encryption
 - EAP-TLS
 - EAP-SIM
 - • •
- Encryption
 - Message authentication (upstream encryption)
 - Encryption algorithm
 - Key exchanging for multicast

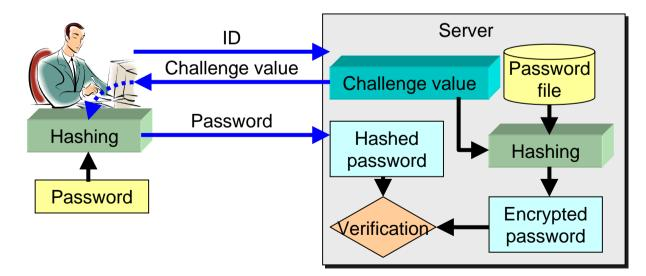
Appendix 1 – Authentication mechanism

- PAP (Password Authentication Protocol: RFC1334)
 - Server maintains encrypted password in the password file.
 - Password from user is not encrypted.
 - Server encrypts password from user and verifies it with encrypted password maintained in the password file.



Appendix 1 – Authentication mechanism

- CHAP (Challenge Handshake Authentication Protocol)
 - Server maintains password in the password file.
 - Server creates challenge value and gives it to user.
 - Password from user is hashed with the challenge value given from server.
 - Server hashes password in the password file with the challenge value sent to user and verifies it with hashed password from user.



Appendix 1 – Authentication mechanism

- OTP (One Time Password) Time synchronous
 - Dedicated hardware (ID card) is necessary.
 - Displayed number on the ID card is periodically updated at a fixed interval.
 - Passcode on the server is also periodically updated at a fixed interval.
 - The timing of password update and that of passcode update are synchronous.
 - Password from user consists of PIN code and displayed number.
 - Server creates password from PIN code and passcode at the receipt of password from user, and verifies it with password from user.

