Opportunities for New IEEE 802 Switching Protocols in Local Space

Document Number:

Date Submitted: 2015-01-12

Source:

Roger B. MarksVolEthAirNet AssociatesE-404 Montview BlvdE-Denver, CO 80207 USA*<http://standards.ieee.org/faqs/affiliationFAQ.html

Voice: E-mail: +1 802 227 2253 roger@ethair.net

1

Re: 802.1 Local Address Study Group

Venue:

IEEE 802.1 Working Group

Purpose:

To proposal that the P802c PAR be drafted to support a project that will specify a swath of local address space be reserved for development IEEE 802 switching protocols.

Notice:

This document represents the views of the author and is offered as a basis for discussion.

Opportunities for New IEEE 802 Switching Protocols in Local Space

> Roger B. Marks EthAirNet Associates

Key points

- We can't "partition the local space," because there are many local spaces, each of which is local.
- Local address structuring can enable interesting switching protocols, such as zone-based switching.
- NAT-like address translation means that local space structure in the network core can be independent of that at the edge.
- Interesting protocols should be standardized in IEEE 802, not simply outsourced via Company ID.
- RAC coordination is important.

What is a Company ID, and why does it matter?

- The last proposed draft P802c PAR would "allocate a portion of the address space for protocols using an IEEE Registration Authority assigned Company ID."
- a bit confusing; RA documentation does not fully explain
 - <u>https://standards.ieee.org/develop/regauth/tut/eui.pdf</u>
- RA specifies that a Company ID (CID) is 24 bits, with the last two bits of the first byte set to 1 and 0
 - if one were to build an 802 MAC address using the CID as the first three bytes, that MAC address would have the local bit on and the multicast bit off
- But people are talking about a "quadrant" of the CID space. What's that?

Public IEEE RA CID Allocations

10	10	0101	0111	0010	0100
10	10	1111	1101	0110	1010
10	10	0100	1001	0111	1101
10	10	1110	0110	0100	1010
10	10	0100	1011	1010	0100
10	10	0011	1000	0100	1011
10	10	1101	0010	0011	1111
10	10	0000	1111	1000	0101
10	10	0010	1100	0110	1100
10	10	1010	0001	0001	0011
10	10	1111	1111	0110	1011
10	10	0010	0010	1011	0100
10	10	0100	1100	0100	1101
10	10	0011	0111	0110	1111
	10 10 10 10 10 10 10 10 10 10 10	 10 <	10 10 1111 10 10 0100 10 10 1110 10 10 0100 10 10 0100 10 10 0100 10 10 0100 10 10 00011 10 10 00000 10 10 00000 10 10 00010 10 10 1010 10 10 1010 10 10 00100 10 10 1010 10 10 00100 10 10 00100 10 10 00100	10 10 1111 1101 10 10 0100 1001 10 10 1110 0110 10 10 1110 0110 10 10 0100 1011 10 10 0100 1011 10 10 0011 1000 10 10 0011 1000 10 10 0110 010 10 10 0010 1111 10 10 0010 1100 10 10 0010 1100 10 10 1011 1111 10 10 1111 1111 10 10 1111 1111 10 10 0010 0010 10 100 0100 1100	10 1111 1101 0110 10 10 0100 1001 0111 10 10 1110 0110 0110 10 10 1110 0110 0100 10 10 1110 0110 0100 10 10 0100 1011 1010 10 10 0011 1000 0100 10 10 0011 1000 0110 10 10 0010 1111 1000 10 10 0010 1111 1000 10 10 0010 1100 0110 10 10 1010 0001 0001 10 1011 1111 1111 0110 10 10 0010 0010 1011 10 0010 0010 1011 101 10 10 0100 0100 1010

Observations:

• First two LSB in first byte are 802-compatible (local bit set, multicast not).

- Next two LSB in first byte are all "10"; RA seems to staying in this "10" quadrant.
- Structured use of any other bit leads to collision since RA has allocated every option.
 RA has even allocated every possible PAIR of bits in the first byte.
- <u>Possible</u> inference: The RA has staked out every corner of this "10" quadrant and does not want any trespassing! Bits will not be designated. Only solo addresses will be assigned. Don't expect a clean block assignment in this quadrant.

5

What is a CID again?

- It's important to differentiate the CID space (22 bits) from the currently-allocated "10" CID quadrant (20 bits).
- The CID is not limited to the "10" quadrant.
- It's possible to "allocate a portion of the address space for protocols using an IEEE Registration Authority assigned Company ID" without touching the "10" quadrant.
- Utilizing the other portions of the CID space will require early RAC coordination.

What I think draft P802c PAR originally proposed

CID protocol identifier 3 bytes

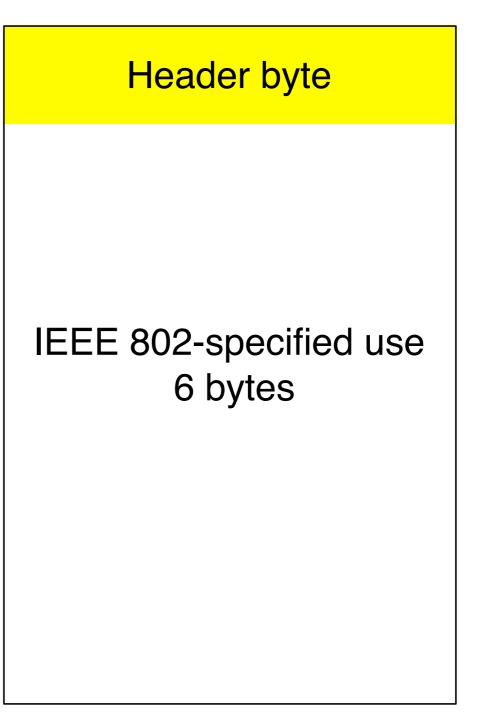
protocol-specific use 3 bytes

What I prefer from P802c

non-802 Protocols

CID protocol identifier 3 bytes

private CID protocol-specific use 3 bytes IEEE 802 Protocols



Local address details

possible use of first three bytes

non-802 Protocols

more assigned CID			RA CID Quadrant		Local bit	Multicast bit
			 1	0	1	0

more assigned CID

more assigned CID

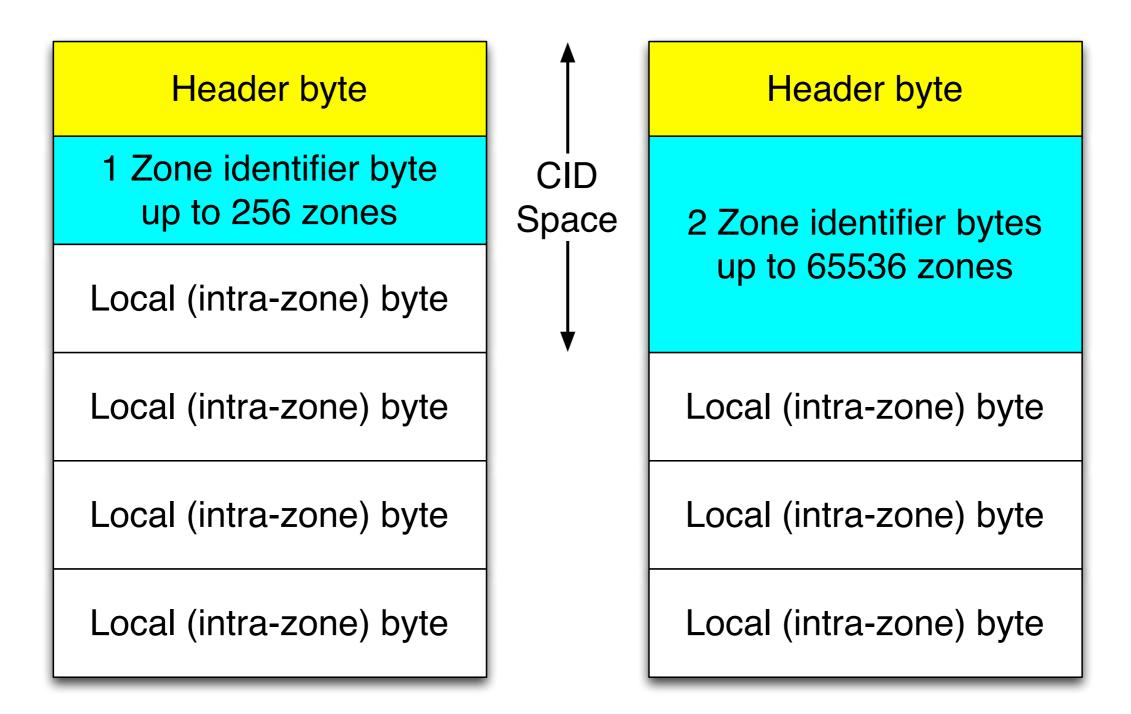
IEEE 802 Protocols

IEEE 802 Pr		RA CID		Multicast	
and P		Quadrant		bit	
		1	1	1	0

-			 	

Zonal Address structures

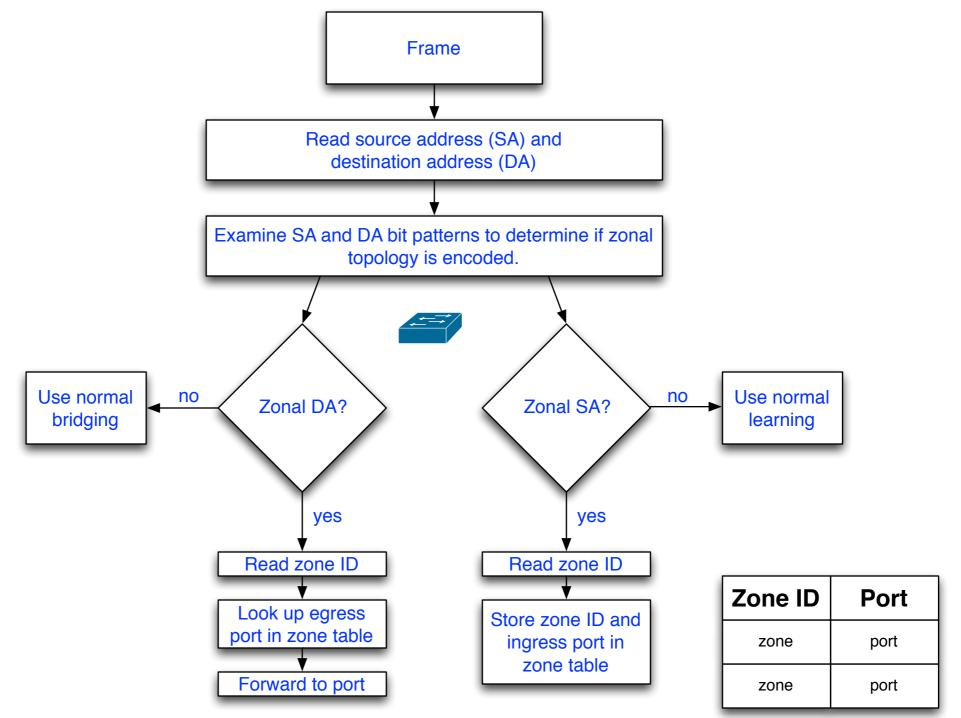
see Zonal Address Partitioning in the Local Space, of 2014-11-01



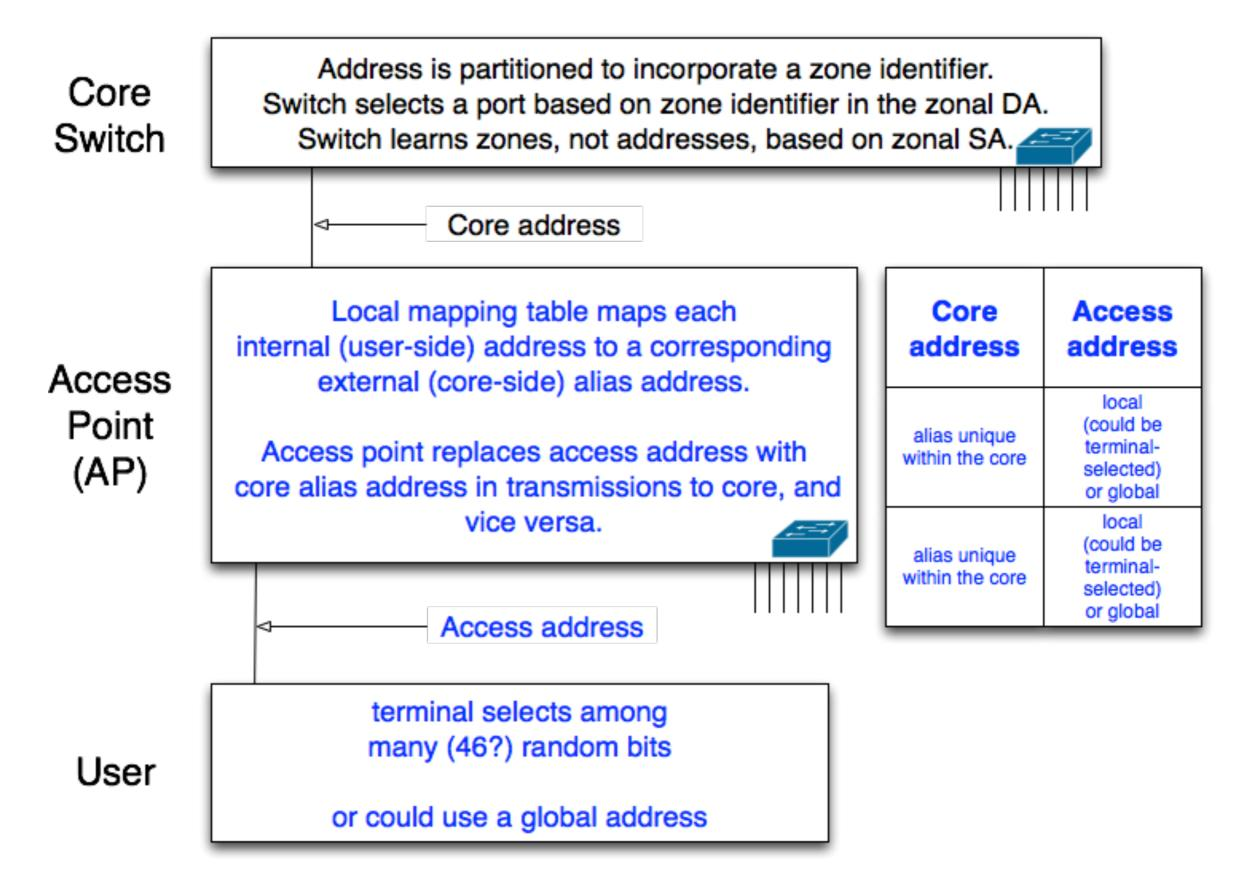
example address header

Bytes of Zone ID (if zonal)	structure	quadrant identifier	Local bit	Multicast bit
00=1 byte 01=2 bytes 10=3 bytes 11=4 bytes	00=zonal 01=reserved 10 reserved 11 reserved	01 or 11 if RAC agrees to avoid CID allocations (10 is already off- limits, and 00 is slightly problematic)	1	0

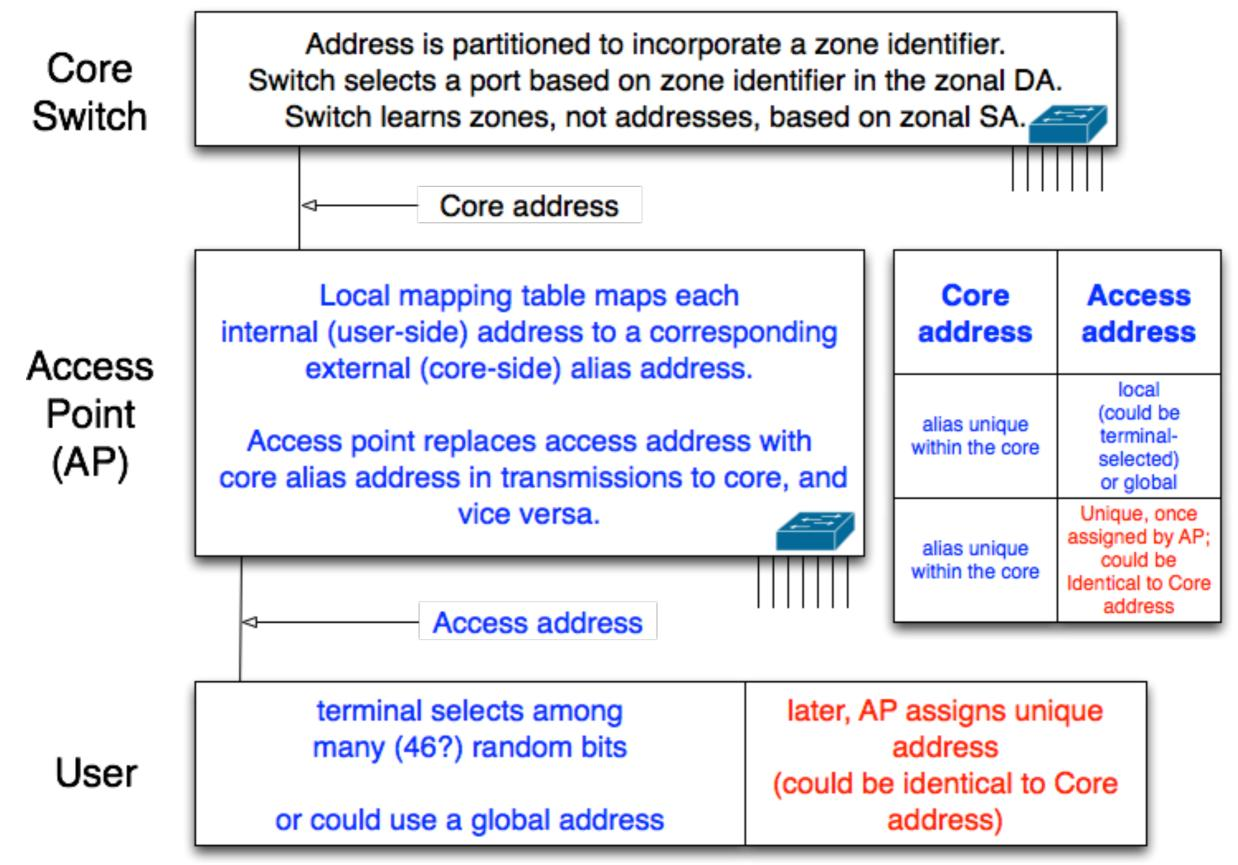
Switching based on mixed conventional and zonal addresses



NAT



NAT Updating



What might a future 802c standard recommend?

Example 1: If a device is used in a domain in which multiple local address assignment or usage protocols are active, then the first byte of the device address should end in <u>10</u>10 only if the first three bytes of the address are a CID allocated by the IEEE RA and the address is assigned in accordance with the protocol specified by the owner of that CID.

What I'd like an 802c standard to include

Example 2: If the first byte of an address ends in [for example] {<u>11</u>10 or <u>111</u>10 or <u>1111</u>10}, then the address should be interpreted per protocols specified by IEEE 802.

Summary

- Structuring of local space offers opportunity for new switching methods that might work better in some circumstances.
- NAT can allow various local space structures to interoperate.
- Structure needs to be standardized so switches can understand addresses.
- Interesting protocols should be standardized in IEEE 802, not simply outsourced via Company ID.
- RAC coordination is important.