Protocol identification in 802 LANs

Mick Seaman

This note follows up on discussions in the 802.1 Maintenance Task Group. Roger Marks has pointed out inconsistencies between the description of Ethernet Protocol Discrimination (EPD) in various current IEEE 802 standards. Norm Finn made a crucial point in the last Maintenance TG teleconference—we should distinguish between a protocol identifier (potentially identifying a given protocol used between peer end stations attached to LANs of different types, but necessarily known by those stations to be the same identifier) and the encoding of that identifier (regretably, but now irremediably different on some media). A bridge that connects media using different protocol identifier encodings has the job of translating between the two. There are many devils in the details of any restructuring of a description in a standard, so I thought it best to make a thorough attempt at the task before advocating such a group activity. In recent years I have only consulted IEEE Std 802-2014 for specific point detail, and was surprised to find that Clause 9 (Protocol identifiers) makes no mention of LLC Addresses at all and LLC Protocol Discrimination (LPD) is confined to carrying EtherTypes. That's hardly useful when we still have significant protocols (RSTP/MSTP and IS-IS - including SPB when used in the context of IEEE Std 802.1Q) that use assigned LLC Addresses for protocol identification. It means that IEE Std 802-2014 is not useful, and indeed positively misleading when used as a reference point for EPD/LPD discussions. IEEE Std 802c-2017 goes further by reintroducing the SNAP SAP encapsulation of EtherTypes in 802.3 frames - an alternative that we spent considerable effort advising against in IEEE Std 802.1H-1995.

Apart from apparently writing off 802.1Q, there is much in IEEE Std 802-2014¹ that I believe requires significant rework. This note includes the beginning of a proposed complete rewrite of Clause 9. At present it focuses on clearly identifying the Protocol Identifiers that are in current use and their encoding (following up on Norm's suggestion) on LPD and EPD media. I have included detailed references that identify the necessary historical background. I plan to add text on protocol versioning and interoperability (which have specified elsewhere, in much more useful form) and subtyping, but I believe there is enough for discussion on the EPD/LPD documentation issue.

¹I do need to revise my proposed text to take into account 802c-2017.

1. Protocol Identification

2 1.1 Introduction

3 Many different protocols can coexist in an IEEE 802 network, and a given station can participate in the 4 operation of more than one protocol. Different protocols can address quite different requirements (e.g. for 5 communication over the network as a whole, control over the network's configuration, authentication of 6 network users, and allocation of resources) and a complete list is beyond the scope of this specification. The 7 wide range of these requirements and their evolution to meet the needs of new and improved network 8 applications and control paradigms means that the protocols used by given individual stations have been 9 developed, and will continue to be developed, by different groups of experts working in parallel or at 10 different times with limited opportunity for inter-group communication. Differing protocol requirements 11 often call for differences in the encoding of the different data sets communicated. However, to allow a 12 LAN-attached station to direct any given received frame to the higher-layer protocol entity responsible for 13 processing that frame (or to identify the frame as associated with a protocol not supported by that station), 14 the initial octets of each frame encode a Protocol Identifier.

15 Correct protocol identification for received frames, and the development of implementation-dependent 16 frame reception procedures that allow the deployment of new protocols to existing stations without 17 disrupting their handling of existing protocols, are supported by specification of the following:

- a) The use of a small number of Protocol Identifier types.
- b) Encoding rules that allow the identification of each Protocol Identifier type and recovery of its value from each received frame
- 21 c) Protocol Identifier assignment procedures.

22 This specification (Clause 1) is concerned with those protocol identifiers used by peer end station functions 23 in conjunction with the MAC Service as specified by IEEE Std 802.1AC. Those protocol identifiers are 24 commonly assigned for use by protocol entities independently of the particular medium-access method 25 (MAC type) used by an end station to transmit frames to its peer(s). A protocol frame transmitted by an end 26 station function, and conveying such a protocol identifier, can be bridged from one LAN to another along the 27 path to its destination, and those LANs can use different media access methods. The protocol identifiers 28 themselves thus need to be defined and assigned independently of the detailed operation of particular media 29 access method.

30 Individual medium-access methods may, as part of the operation of an individual LAN, need to identify 31 other frame types, sub-types, and identifiers. The definition of these types and identifiers, and the 32 assignment and registration of their values, is part of the specification of individual medium-access method. 33 They are not discussed further in this clause, apart from noting the need for each such medium-access 34 method to be capable of clearly distinguishing between such local frames and those used to support the 35 MAC Service.

1.2 Overview

14

15

17

18

19

22

23

24

2 This clause (Clause 1) describes and specifies the following:

- a) Four types of Protocol Identifier that have been standardized for use in IEEE 802 LANs:
 - 1) EtherTypes (1.3)
 - 2) OUI Extended EtherType Identifiers (1.4)
- NOTE 1—OUI Extended EtherType Identifiers were first standardized in IEEE Std 802-2014.
- 3) LLC addresses (1.5)
 - 4) SNAP Identifiers (1.6)
- NOTE 2—IEEE Std 802-2014 introduced the term SNAP identifier, derived from prior descriptions of the encoding of those identifiers.
- 11 b) Two media-access method dependent Protocol Identifier encoding formats, each capable of encoding any one of the four Protocol Identifier types in the initial octets of any given user data frame transmitted on an IEEE 802 LAN:
 - 1) Ethernet Protocol Discrimination (EPD, 1.7) as used by Ethernet (IEEE Std 802.3).
 - NOTE 2—EPD can also be identified as Length/Type encoding.
- 2) LLC Protocol Discrimination (LPD, 1.8) as used, e.g., by Token Ring (IEEE Std 802.5).
 - NOTE 3—IEEE Std 802.5 [An] has been withdrawn, but provides useful background for the development and maintenance of this document as there is no prospect of changes to that standard. The provisions of this document do not depend on IEEE Std 802.5.
- 20 c) How the initial octets of a frame that encode a Protocol Identifier are transformed when bridging frames between a media-access method that uses EPD and one that uses LPD.
 - NOTE 4—The transformation between EPD and LPD encodings is specified by reference to Clause 12 of IEEE Std 802.1AC-2016. IEEE Std 802.1Q Bridges and Bridged Networks mandates use of the MAC Internal Sublayer Service (ISS) as specified by IEEE Std 802.1AC.
- 25 d) How Protocol Identifiers should be encoded when encapsulated or otherwise conveyed as data in frames that can be relayed between from one media-access method to another.
- 27 The use of both EtherTypes and LLC Addresses and different encodings (EPD, LPD) reflects, in part, their 28 use by different organizations to meet different requirements prior to the standardization of IEEE 802 LANs. 29 Two additional types [1.2 a.2), a.4)] allow protocol specification and protocol identifier assignment by 30 organizations that have been assigned an OUI or OUI-36, without the need for an additional registration 31 authority assignment. Specific EtherType values have also been reserved for experimental use (1.3.1).
- 32 Future protocols that are intended for widespread use should be identified by an EtherType, subject to 33 meeting the criteria for EtherType assignment (). These criteria include the availability of the protocol 34 specification, and protocol procedures that accommodate enhancements to the protocol without requiring the 35 assignment of additional EtherTypes (see n.n for guidelines).
- 36 Future IEEE 802 media-access method standards shall support EPD encoding of EtherTypes, LLC 37 Addresses, and OUI Extended EtherType Identifiers. Amendments to existing standards may continue to 38 support LPD encoding. Amendments to an existing standard that currently support only LPD may add EPD 39 support as an additional capability, selectable on a per LAN, per station, per peer, or per frame basis as 40 determined by the interoperability requirements for that standard. Annex F discusses the standardization of 41 such capabilities.

42

43

1.3 EtherTypes

² An EtherType is a sequence of 2 octets, interpreted as a 16-bit numeric value with the first octet containing the most significant 8 bits and the second octet containing the least significant 8 bits. Values in the range 4 0-1535 range are not used, permitting EPD encoding of LLC Addresses (Figure 1.7.3).

5 Two human-readable representations of EtherType values are in widespread use:

- Each octet is represented as a hexadecimal number, with the more significant digit to the left. The first octet is shown to the left, followed by a dash or hyphen, with the second octet to the right, e.g., 86-DD.
- The 16-bit numeric value of the EtherType is shown as a hexadecimal number, with the most significant digit to the left, preceded by '0x' to indicate the use of a hexadecimal representation thus guarding against a possible misinterpretation if all digits are in the range 0-9, e.g. 0x86DD.
- NOTE—The EtherType 0x86DD (alternative representation 86-DD) has been assigned to identify IPv6.

13 1.3.1 Local Experimental EtherTypes

14 The EtherType identifier space is limited. To avoid its unnecessary depletion, two EtherType values have 15 been assigned to allow experimental, and prototype protocol development within a network controlled by a 16 single administration, with the permission of that administration. See Table 1-1.

Name	Value
Local Experimental EtherType 1	88-B5
Local Experimental EtherType 2	88-B6

Table 1-1—Local Experimental EtherTypes

17 The local network administrator is free to use these EtherTypes and to assign subtypes for protocol 18 development. However the following considerations apply to their use:

- To allow the widest possible experimental use of these EtherTypes they have been assigned without constraints on the data carried in the remaining octets of protocol frames. There is no guarantee that independently designed protocols using the same Local Experimental EtherType will coexist. Local Experimental EtherTypes shall not be used in protocols or products released for use in any environment outside the developing organization's complete administrative control, as freeware, shareware, for testing, or as part of a product. A specifically assigned EtherType or other Protocol Identifier shall be substituted prior to any such deployment.
- b) If eventual protocol deployment using an assigned EtherType is a possibility, the protocol design needs to include sufficient subtyping or versioning capability to accommodate future development without the assignment of a further EtherType ().

1.4 OUI Extended EtherType Identifiers

² An organization that has been assigned an OUI or an OUI-36 may assign universally unique ³ OUI Extended EtherType Identifiers to identify its own protocols. Each OUI Extended EtherType Identifier ⁴ comprises a sequence of 7 octets. The first two octets encode the OUI Extended EtherType (Table 1-2). The ⁵ next five octets are encoded as follows:

- a) If an OUI is used as the basis of the OUI Extended EtherType Identifier, the next three octets encode that OUI, in the same order as specified for use in an EUI-48 assignment. The values of the final two octets (the sixth and seventh octets of the identifier) are assigned by the OUI assignee.
- b) If an OUI-36 is used as the basis of the OUI Extended EtherType Identifier, the next three octets and the four least-significant bits of the following octet (the sixth octet) encode that OUI-36, in the same order as specified for use in an EUI-48 assignment. The values of the four most-significant bits of the sixth octet and the final (seventh) octet are assigned by the OUI-36 assignee.

13 The human-readable representation of an OUI Extended EtherType Identifier comprises the hexadecimal 14 representation of each octet, with the octets shown in order separated by a dash or hyphen. Each octet is 15 represented as a hexadecimal number, with the more significant digit to the left. The assignee of the 16 OUI AC-DE-48 might, for example, assign the OUI Extended EtherType Identifier 88-B7-AC-DE-48-10-80 17 to a protocol developed by that assignee. Alternatively, if the original assignment had been of an 18 OUI-36 AC-DE-48-09 that could be used to assign the OUI Extended EtherType Identifier 19 88-B7-AC-DE-48-19-80.

Table 1-2—OUI Extended EtherType

Name	Value
OUI Extended EtherType	88-B7

20 If an OUI is used to make both SNAP Identifier and OUI Extended EtherType Identifiers, the values used in 21 the final octets of those identifiers should be distinct. While this document specifies different encodings for 22 those identifiers, there remains the possibility of confusion and non-standard translation between these 23 identifiers.

24 The next to least-significant bit of the first octet of universally unique OUI Extended EtherType Identifiers 25 (the position of the universal/local (U/L) bit when an OUI is used to assign universal MAC address, see 26 8.2.2 of IEEE Std 802-2014) is always 0, indicating a universal assignment. Locally-significant 27 SNAP Identifiers can be assigned, with this bit set to 1, but have no relationship to an OUI or other IEEE 28 Registration Authority assignment.

11.5 LLC Addresses

² LLC Addresses are specified by ISO/IEC 8802-2:1998 Logical Link Control. An LLC Address identifies an ³ Link Service Access Point (LSAP) within a station. In principle, the association between a protocol entity ⁴ that uses LLC procedures to support a higher-layer protocol and an LLC Address value could be dynamic. ⁵ However no protocols or procedures for making such a dynamic association have been standardized for use ⁶ with IEEE 802 LANs, and LLC Addresses have been assigned to identify specific protocols.

7 LLC Address values are defined by 3.3.1 of ISO/IEC 8802-2:1998 by reference to their encoding in the 8 Destination Service Access Point (DSAP) and Source Service Access Point (SSAP) address fields of LLC 9 PDUs. The least significant bit of the DSAP field is used to distinguish Individual and Group DSAPs, and 10 the least significant bit of the SSAP field is a Command/Response (C/R) bit used by the LLC Procedures 11 specified in Clauses 6, 7, and 8. Individual (as opposed to Group) LLC Address values are always recorded 12 as 8-bit numbers with the least significant bit set to zero.

13 To avoid any ambiguity as to bit-ordering or number base, the human readable representation of an assigned 14 LLC Address should be its 8-bit numeric value shown as a hexadecimal number (with the most significant 15 digit to the left), e.g., 0x42 for the Bridge spanning tree protocol specified by IEEE Std 802.1Q, and 0xFE 16 assigned for use in conjunction with ISO/IEC TR 9577 and used in the identification of IS-IS (Intermediate 17 System to Intermediate System routing protocol) PDUs. If an LLC Address is represented by a binary string, 18 all eight bits should be shown and the bit significance convention stated.

19 NOTE 1—The LLC address value 0x42 is recorded as assigned to ISO/IEC 10038, a precursor of IEE Std 802.1Q.

20 In addition to the Individual LLC Address values that have been assigned or reserved for future assignment 21 both Individual and Group LLC values are available for unreserved use. The meaning and use of reserved 22 Group LLC Address values in the DSAP field is for future study.

23 NOTE 2—As of 30th March 2020, the public listing of LLC address values maintained by the IEEE Registration 24 Authority shows the range of unreserved Individual LLC Address values as 0000 0001 to 0011 1111 (least-significant bit 25 to the left). This range is also described as 80 to FC, but it is hopefully clear from examining the table of assigned and 26 reserved values that the unreserved range comprises values 0000 0001, 0000 0010, 0000 0011, ... i.e. 0x80, 0x40, 0xC0, 27 ... and not all successive values in the numeric range 0x80 to 0xFC. Values 0xXY, where X is any hexadecimal digit and 28 Y is the hexadecimal digit 0, 4, 8, or C are included, with the exception of 0x00.

29 It is expected, but not required, that the use of assigned LLC Address values will result in the encoding of 30 the same value in both DSAP and SSAP address fields, representing communication between peer protocol 31 entities.

32 NOTE 3—The technical background of LLC included HDLC and SDLC, where the Link-layer addresses could be used 33 to represent one station or another ('this end of the wire', 'the other') or to address a particular station or a group of 34 stations in a multi-drop communication prior to the use of MAC Addresses to identify each stations.

11.6 SNAP Identifiers

- ² An organization that has been assigned an OUI may assign universally unique SNAP Identifiers to identify ³ its own protocols. Each SNAP Identifier comprises a sequence of 5 octets. The first three octets are those of ⁴ the OUI, in same order as specified for use in an EUI-48 assignment. The values of following two octets are ⁵ assigned by the OUI assignee.
- 6 The human-readable representation of a SNAP Identifier comprises the hexadecimal representation of each 7 octet, with the octets shown in order separated by a dash or hyphen. Each octet is represented as a 8 hexadecimal number, with the more significant digit to the left. The assignee of the OUI AC-DE-48 might, 9 for example, assign the SNAP Identifier AC-DE-48-00-80 to a protocol developed by that assignee.
- 10 When assignment of an EtherType is not appropriate, new protocols should be identified by an 11 OUI Extended EtherType Identifier (1.4) rather than a SNAP Identifier.
- 12 The next to least-significant bit of the first octet of universally unique SNAP Identifiers (the position of the 13 universal/local (U/L) bit when an OUI is used to assign universal MAC address, see 8.2.2 of 14 IEEE Std 802-2014) is always 0, indicating a universal assignment. Locally-significant SNAP Identifiers 15 can be assigned, with this bit set to 1, but have no relationship to an OUI or any other IEEE Registration 16 Authority assignment.

1.7 Ethernet Protocol Discrimination

2 This clause (1.7) specifies the encoding, in the initial octets of IEEE Std 802.3 frames and other 3 media-access methods using Ethernet Protocol Discrimination (EPD), of the following Protocol Identifiers:

- 4 a) EtherTypes (1.7.1)
- 5 b) OUI Extended EtherType Identifiers (1.7.2)
- 6 c) LLC Addresses (1.7.3)
- d) SNAP Identifiers (1.7.4)

8 IEEE Std 802.1AC Media Access Control (MAC) Service Definition defines a MAC Service and an Internal 9 Sublayer Service (ISS) common to all IEEE 802 media-access methods. The media-access method 10 independent ISS is used by MAC Bridges (IEEE Std 802.1Q) to relay frames between LANs and is specified 11 in terms of two primitives, one for frame reception and another for transmission, and their parameters. The 12 MAC Service uses the subset of those parameters relevant to end station use of the MAC: destination MAC 13 address, source MAC address, MAC Service Data Unit (MSDU), and priority. EPD encodes Protocol 14 Identifiers in the initial octets of each MSDU.

15 Media-access method dependent information is also encoded in transmitted frames, and can vary by MAC 16 type. IEEE Std 802.3, for example, encodes a Start of Frame Delimiter (SFD) prior to the first octet of the 17 destination MAC address. A MAC of a particular type might encode additional information specific to the 18 operation of that MAC elsewhere in the frame, but that additional information is not relevant to the 19 specification or use of EPD.

20 The EPD encoding of EtherTypes and LLC Addresses is also referred to as Length/Type encoding. The 21 MAC Service supported by IEEE Std 802.3 requires transmitted frames to have a 64-octet minimum length 22 (13.1 of IEEE Std 802.1AC-2016), and so does not provided the length of the MA-UNITDATA data 23 parameter as assumed by the LLC procedures specified by ISO/IEC 8802-2. However when an LSDU (Link 24 Service Data Unit) specified by IEEE Std 802.2 is conveyed by an IEEE 802.3 MAC the encoding specified 25 in 2.1 b) above is used, prepending the Length. In this case the MAC sublayer service specified by ISO/IEC 8802-2 (2.3 of ISO/IEC 8802-2:1998) is provided by a protocol shim that uses the MAC Service and ISS 27 specified in Clause 11 and 13.1 of IEEE Std 802.1AC-2016, adding a length field on transmission and 28 removing that length field on reception. The term MSDU in this specification always refers to the MAC 29 Service Data Unit as specified by IEEE Std 802.1AC.

30 When EPD is used, the initial two octets (the Type/Length field) of the MSDU encode a 16-bit number with 31 the first octet comprising the most significant bits. If the value of the Type/Length field is 1536 (or greater) 32 it is interpreted as a Type and the initial octets of the MSDU encode an EtherType (1.7.1) or an OUI 33 Extended EtherType Identifier (1.7.2). If the value of the Type/Length field is 1500 (decimal) or less it is 34 interpreted as a Length and the initial octets of the MSDU encode LLC Addresses (1.7.3) or a SNAP 35 Identifier (1.7.4).

11.7.1 EPD encoding of EtherTypes

² An EtherType is encoded in the first two octets of an MSDU (Figure 1-1).


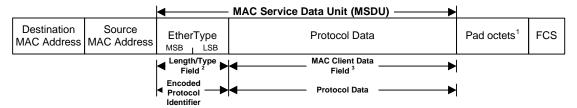


Figure 1-1—EPD Encoding with an EtherType

- 3 NOTE—The criteria for EtherType assignment require the inclusion of sufficient subtyping and versioning capability 4 within the Protocol Data field to accommodate future development without the assignment of a further EtherType ().
- ⁵ Figure 1-2 shows the MSDU, conveying an EtherType and Protocol Data, within an IEEE 802.3 frame. The ⁶ media access method-dependent format of frames used by other media-access methods that use EtherType ⁷ protocol identification with EPD encoding may differ, subject to the following constraints:
- 8 a) The media-access method is capable of conveying MSDUs comprising any integral number of octets between three and some maximum as specified for a particular media-access method (see, for example, 3.2.7 of IEEE Std 802.3-2018).
- 11 b) The media access method is capable of providing the length of the received MSDU on receipt, if that length (including the encoded EtherType) is greater than or equal to 48 octets.

13 A protocol that is identified by an EtherType and uses MSDUs of less than 48 octets in length shall be 14 capable of recovering Protocol Data from such an MSDU without relying on an indication of that length 15 from the MAC Service.



¹ Pad field (3.2.8 of IEEE Std 802.3-2018). Present if required to ensure a minimum frame length (DA. SA, MSDU, FCS) of 64 octets.

Length/Type Field (3.2.6 of IEEE Std 802.3-2018).
MAC Client Data Field (3.2.7 of IEEE Std 802.3-2018).

Figure 1-2—EPD encoding with an EtherType in an IEEE 802.3 frame

16 1.7.2 EPD encoding of OUI Extended EtherType Identifiers

17 An OUI Extended EtherType Identifier is encoded in the first seven octets of an MSDU (Figure 1-3 provides 18 an example).

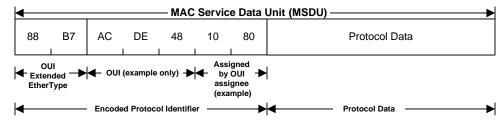
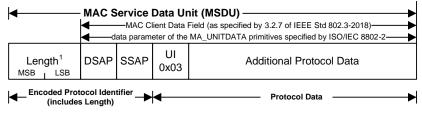


Figure 1-3—EPD Encoding with an OUI Extended EtherType Identifier

11.7.3 EPD encoding of LLC Addresses

2 The first two octets of the MSDU encode the length of the remainder of the MSDU, as a 16-bit number with 3 the most significant octet first. Length values of between 1 and 1500 (decimal) octets can be encoded. The 4 LLC Address of the Destination Service Access Point (DSAP) is encoded in the third octet, and the LLC 5 Address of the Source Service Access Point (SSAP) is encoded in the fourth octet.

⁶ The fifth octet can contain the value 0x03, specified by ISO/IEC 8802-2 as identifying an Unnumbered ⁷ Information (UI) frame. LLC does not define a relationship between different UI frames, so a protocol that ⁸ sends UI frames is free to establish its own relationship between those frames, using the protocol data that ⁹ follows that fifth octet. See Figure 1-4.



¹ Length of the following octets of the MSDU i.e. total length of the MSDU in octets minus two.

Figure 1-4—EPD Encoding with LLC Addresses and an Unnumbered Information frame


10 ISO/IEC 8802-2 specifies the use of different frame types (different values of the fifth octet, 0x03 in 11 Unnumbered Information frames) in conjunction with other frame fields to support additional LLC Type 1 12 procedures and LLC Type 2 and Type 3 procedures. A station that uses the three octet encoding (DSAP, 13 SSAP, UI) specified here (1.7.3) as a Protocol Identifier does not need to implement those additional LLC 14 procedures. However an implementation that is also the subject of a claim of conformance to ISO/IEC 8802-2 needs (at a minimum) to support LLC Type 1 operation with UI, XID, and TEST capability (4.2 of 16 ISO/IEC 8802-2:1998).

17 NOTE—The Protocol Data field following the fifth octet (0x03 in Figure 1-4) can convey additional protocol identifier 18 information specified by the LLC Address assignee, to provide protocol subtyping and versioning. See, for example, 19 14.1.2 of IEEE Std 802.1Q-2018.

20 The EPD encoding of LLC Addresses specified in this document does not permit the transmission of frames 21 whose MSDUs are more than 1502 octets in length. An EtherType, C9-D1, was specified by 12.2 of 22 IEEE Std 802.1AC-2016 to allow the encapsulation of those frames. Where specified by the protocol 23 specification associated with the assignment of an LLC Address, this EtherType may be used by end stations 24 to encapsulate frames whose following octets are those of an LPD encoded LLC Address (). However the 25 protocol specification should note that a peer protocol participant attached to a LAN might receive such a 26 frame with its initial octets encoded as AA-AA-03-C9-D1-Length(MSB)-Length(LSB)-DSAP-SSAP rather 27 than the expected DSAP-SSAP, as a result of being relayed by between EPD and LPD media by a bridge 28 conformant with earlier editions of IEEE 802 standards.

1.7.4 EPD encoding of SNAP Identifiers

² The first two octets of the MSDU encode the length of the remainder of the MSDU, as a 16-bit number with the most significant octet first. Length values of between 1 and 1500 (decimal) octets can be encoded. The 4 third, fourth, and fifth encode the octets string AA-AA-03 and are followed by the five octets of the SNAP 5 Identifier.



¹ Length of the following octets of the MSDU i.e. total length of the MSDU in octets minus two.

Figure 1-5—EPD Encoding with a SNAP Identifier

- 6 NOTE 1—The LLC Address value 0xAA has been assigned so that this encoding does not conflict with a possible use of 7 that value with an EPD encoding of that LLC Address with protocol data beginning in the sixth octet of the MSDU.
- 8 However this encoding does not require end station support of ISO/IEC 8802-2 LLC XID and TEST procedures.
- 9 The three octet sequence 00-00-00 is not a valid OUI, and is not used to EPD encode SNAP Identifiers.
- 10 NOTE 2—IEEE Std 802.1H-1995, Recommended Practice for Media Access Control (MAC) Bridging of Ethernet V2.0 11 in IEEE 802 Local Area Networks was created to clarify that EPD encoding of SNAP Identifiers does not include use of 12 00-00-00 in the OUI portion of the SNAP Identifier. This Recommended Practice was withdrawn at a time when it was 13 felt no longer necessary to address possible confusion on this point.

1.8 LLC Protocol Discrimination

2 This clause (1.8) specifies the encoding, in the initial octets of media-access methods using LLC Protocol 3 Discrimination (LPD), of the following Protocol Identifiers:

- 4 a) LLC Addresses (1.8.1)
- 5 b) SNAP Identifiers (1.8.2)
- 6 c) EtherTypes (1.8.3)
- d) OUI Extended EtherType Identifiers (1.8.4)

8 IEEE Std 802.1AC Media Access Control (MAC) Service Definition defines a MAC Service and an Internal 9 Sublayer Service (ISS) common to all IEEE 802 media-access methods. The media-access method 10 independent ISS is used by MAC Bridges (IEEE Std 802.1Q) to relay frames between LANs and is specified 11 in terms of two primitives, one for frame reception and another for transmission, and their parameters. The 12 MAC Service uses the subset of those parameters relevant to end station use of the MAC: destination MAC 13 address, source MAC address, MAC Service Data Unit (MSDU), and priority. LPD encodes Protocol 14 Identifiers in the initial octets of each MSDU.

15 Media-access method dependent information is also encoded in transmitted frames, and can vary by MAC 16 type. IEEE Std 802.5, for example, encodes an Access Control (AC) octet prior to the first octet of the 17 destination MAC address and an optional Routing Information (RI) field between the last octet of the source 18 MAC Address and the first octet of the INFO field that conveys the MSDU. A MAC of a particular type 19 might encode additional information specific to the operation of that MAC elsewhere in the frame, but that 20 additional information is not relevant to the specification or use of EPD. A media access method-dependent 21 that uses LPD encoding shall be capable of:

- 22 a) Conveying MSDUs comprising any integral number of octets between three and some maximum as specified for that media-access method.
- b) Providing the length of the received MSDU on receipt.

25 NOTE 1—IEEE Std 802.5 [An] has been withdrawn, but provides useful background for the development and 26 maintenance of this document as there is no prospect of changes to that standard. The provisions of this document do not 27 depend on IEEE Std 802.5.

11.8.1 LPD encoding of LLC Addresses

² The LLC Address of the Destination Service Access Point (DSAP) is encoded in the first octet, and the LLC Address of the Source Service Access Point (SSAP) is encoded in the second octet. The third and ⁴ subsequent octets of the MSDU convey values as specified by ISO/IEC 8802-2. See Figure 1-6.

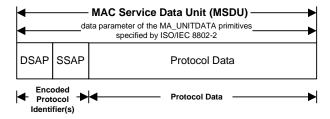
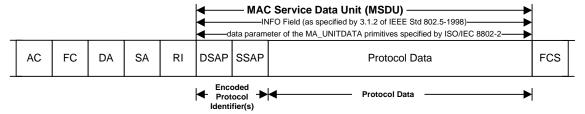


Figure 1-6—LPD Encoding with LLC Addresses

5 The LLC Address value 0xAA has been assigned to allow its use in the first two octets of LPD encoded 6 frames to encode a SNAP Identifier, an EtherType, or an OUI Extended EtherType Identifier. Figure 1-2 7 shows the MSDU, conveying LLC Addresses and Protocol Data, within an IEEE 802.5 frame.



Only part of the 802.5 frame is shown (see 3.1.2 of IEEE Std 802.15-1998)

Figure 1-7—LPD Encoding with LLC Addresses in an IEEE 802.5 frame

8 1.8.2 LPD encoding of SNAP Identifiers

9 The first, second, and third octets of the MSDU encode the octet string AA-AA-03 and are followed by the 10 five octets of the SNAP Identifier.




Figure 1-8—LPD Encoding with a SNAP Identifier

11.8.3 LPD encoding of EtherTypes

² The first through fifth octets of the MSDU encode the octet string AA-AA-03-00-00-00 and are followed by ³ the EtherType encoded in two octets.

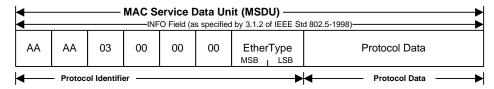


Figure 1-9—LPD Encoding with an EtherType

4 1.8.4 LPD encoding of OUI Extended EtherType Identifiers

⁵ The first through fifth octets of the MSDU encode the octet string AA-AA-03-00-00 and are followed by the ⁶ OUI Extended EtherType Identifier encoded in seven octets.

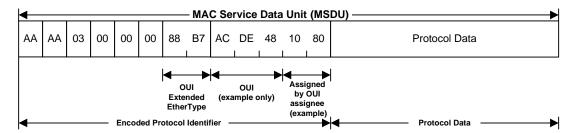


Figure 1-10—LPD Encoding with an OUI Extended EtherType Identifier

7