Project	IEEE 802.16 Broadband Wireless Access Working Group <http: 16="" ieee802.org=""></http:>					
Title	Effective Radio Resource Utilization Index for MMR Performance Metric					
Date Submitted	2006-09-19					
Source(s)	Kanchei (Ken) Loa, Yung-Ting Lee, Yi-Hsueh TsaiVoice: +886-2-2739-9616 Fax: +886-2-2378-2328 					
Re:						
Abstract	In IEEE 802.16j-06/013, "effective system spectral efficiency" is defined as a system-wise performance parameter. It, however, lacks of the granularity of multi-hop path and cannot be used to evaluate path selection algorithm. The purpose of "effective radio resource utilization index" is to facilitate the evaluation of path selection schemes for MMR networks.					
Purpose	This contribution proposes to add "effective radio resource utilization index" to Performance Metric in IEEE 802.16j-06/013.					
Notice	This document has been prepared to assist IEEE 802.16. It is offered as a basis for discussion and is not binding on the contributing individual(s) or organization(s). The material in this document is subject to change in form and content after further study. The contributor(s) reserve(s) the right to add, amend or withdraw material contained herein.					
Release	The contributor grants a free, irrevocable license to the IEEE to incorporate material contained in this contribution, and any modifications thereof, in the creation of an IEEE Standards publication; to copyright in the IEEE's name any IEEE Standards publication even though it may include portions of this contribution; and at the IEEE's sole discretion to permit others to reproduce in whole or in part the resulting IEEE Standards publication. The contributor also acknowledges and accepts that this contribution may be made public by IEEE 802.16.					
Patent Policy and Procedures	The contributor is familiar with the IEEE 802.16 Patent Policy and Procedures < <u>http://ieee802.org/16/ipr/patents/policy.html</u> >, including the statement "IEEE standards may include the known use of patent(s), including patent applications, provided the IEEE receives assurance from the patent holder or applicant with respect to patents essential for compliance with both mandatory and optional portions of the standard." Early disclosure to the Working Group of patent information that might be relevant to the standard is essential to reduce the possibility for delays in the development process and increase the likelihood that the draft publication will be approved for publication. Please notify the Chair < <u>mailto:chair@wirelessman.org></u> as early as possible, in written or electronic form, if patented technology (or technology under patent application) might be incorporated into a draft standard being developed within the IEEE 802.16 Working Group. The Chair will disclose this					

notification via the IEEE 802.16 web site http://ieee802.org/16/ipr/patents/notices>.

Effective Radio Resource Utilization Index for MMR Performance Metric

Kanchei (Ken) Loa, Yung-Ting Lee, Yi-Hsueh Tsai Institute for Information Industry

Introduction

This contribution proposes to add "effective radio resource utilization index" to Performance Metric in IEEE 802.16j-06/013[1]. In [1], "effective system spectral efficiency" is defined as a system-wise performance parameter. It, however, lacks of the granularity of multi-hop path and cannot be used to evaluate path selection algorithm. The purpose of "effective radio resource utilization index" is to facilitate the evaluation of path selection schemes for MMR networks.

Text Proposal

4.2.6 Effective radio resource utilization index

Effective radio resource utilization index (ERUI) is defined as the radio resource used to transmit the user data normalized by the radio resource used to transmit the same data using 64-QAM CC ³/₄ with repetition 1. The radio resource is limited to OFDMA slot. Table 1 describes the calculated ERUI of all possible DL burst profile defined in 802.16e-2005.

Туре	Burst Profile			D	Гріц
	Modulation	Coding	Repetition	Bytes/slot	ERUI
00	QPSK		6	1	27.0000
01		CC/BTC/CTC ¹ / ₂	4	1.5	18.0000
02		$CC/BTC/CTC \frac{1}{2}$	2	3	9.0000
03			1	6	4.5000
04		CC/BTC/CTC ³ / ₄	1	9	3.0000
10	16-QAM	CC/CTC ¹ / ₂	- 1	12	2.2500
11		BTC ¹ /2 ^{*1}		16	1.6875
12		CC/CTC ³ /4 ^{*2}	1	18	1.5000
13		BTC ³ / ₄		20	1.3500
20	64-QAM	CC/CTC 2/3		24	1.1250
21		BTC ³ / ₄	1	25	1.0800
22		CC/CTC ³ / ₄		27	1.0000
23		CTC 5/6		30	0.9000

 Table 1 ERUI of DL Burst Profiles

*1: include 64-QAM BTC 1/3

*2: include 64-QAM CC/CTC ¹/₂

Formula for the *i*-th MS ERUI (r_{MS}^i) along with a selected path is defined as (the selected path could be UL or DL)

$$r_{MS}^{i} = W_{0}^{n_{1}} r_{0}^{n_{1}} = \frac{{}^{h_{-1}}}{{}^{j}_{j}} \frac{{}^{n_{j}}}{r_{n_{j-1}}^{n_{j}}} = W_{n_{h-1}}^{i} r_{n_{h-1}}^{i}$$
(1)

where $r_{n_{j-1}}^{n_j}$ denotes the ERUI of the link between node n_{j-1} and $n_{j,;}$ *h* is the number of hop-count for the *i*-th MS; $w_{n_{j-1}}^{n_j}$ is a weighting factor due to the radio resource reuse, multicast/broadcast, or spatial diversity. For instance, $w_{n_{j-1}}^{n_j} = 1/m$ if *m* access stations use the same radio resource to transmit/receive the traffic simultaneously; $w_{n_{j-1}}^{n_j} = 1/k$ if an access station sends the multicast/broadcast data to *k* successors (MS or RS) simultaneously; $w_{n_{j-1}}^{n_j} = 1/l$ if an MS or a RS receives the same data from *l* predecessors (RS) simultaneously (a.k.a. Spatial Diversity).

Four examples are given in Figure 1 to illustrate the MS ERUI along with a selected path. In Figure 1a, all weighting factors are set as 1. Figure 1b shows radio resource reuse scenario. Figure 1c describes multicast/broadcast scenario. In Figure 1d, spatial diversity scenario is described.

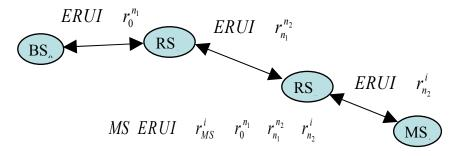


Figure 1a All weighting factors are set as 1

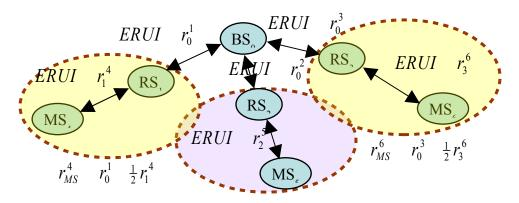


Figure 1b Radio resource reuse scenario

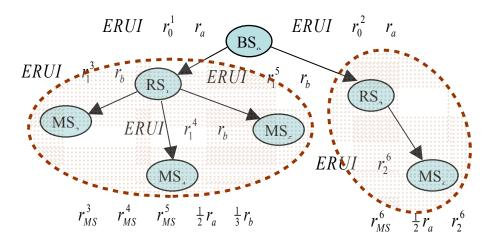


Figure 1c Multicast/broadcast scenario

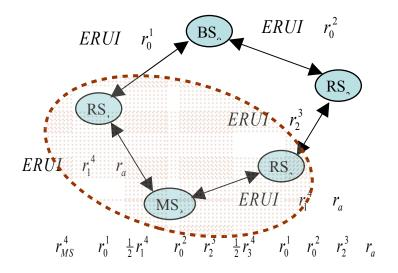


Figure 1d Spatial diversity scenario

In order to compare the performance of the path selection for the MMR-cell, the effective MMR-cell capacity ($C_{MMR\ cell}$) is defined as

$$C_{MMR \ cell} \qquad r_{MS}^{i} \ in \ downstream \ T_{DL}^{i} \qquad r_{MS}^{i} \ in \ upstream \ T_{UL}^{i} \qquad (2)$$

where T_{DL}^{i} and T_{UL}^{i} denote the transmitting data amounts at *i*-th MS in unit of 64QAM CC 3/4 with repetition 1 for DL and UL, respectively. Moreover, reference MMR-cell capacity is defined as a reference of radio resource utilization (i.e. OFDMA slots) for data transmission when 64QAM CC 3/4 with repetition 1 is used for all relay paths and access links. The value of the effective MMR-cell capacity shall be less than the reference MMR-cell capacity. The optimized path selection for all MSs via relay paths in an MMR cell is to maximize the effective MMR-cell capacity.

----- Text End ------

Annex

Examples of Comparison between Direct Path and Indirect Path are given as follows

In the following examples (Figure 2), all weighting factors are set as 1.

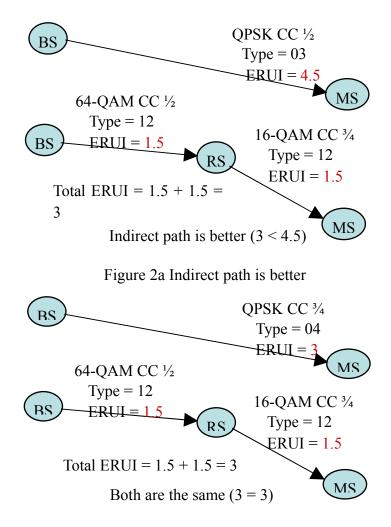


Figure 2b Both are the same

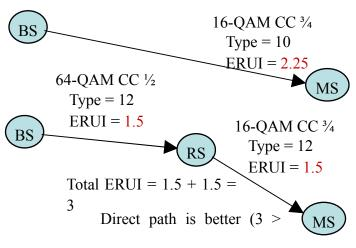


Figure 2c Direct path is better

In the following examples (Figure 3), the weighting factors of RS-MS link are set as 1/3.

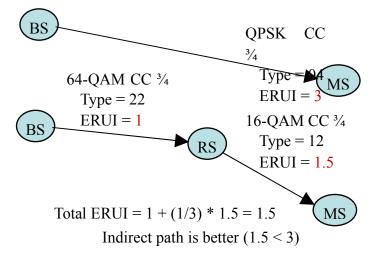
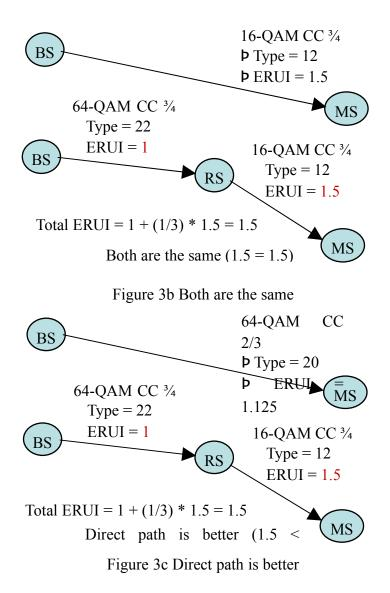


Figure 3a Indirect path is better



References

[1] IEEE 802.16j-06/013, "Multi-hop Relay System Evaluation Methodology (Channel Model and Performance Metric)", September 2006.