Project

Title

Date Submitted	2007-04-26							
Source(s)	Kanchei (Ken) Loa, Youn-Tai Lee, Shiann Tsong Sheu, Yi-Hsueh Tsai, Yung-Ting Lee, Heng-Iang Hsu, Hua- Chiang Yin, , Frank C.D. Tsai	Voice: +886-2-2739-9616 E-mail: loa@iii.org.tw						
	Institute for Information Industry 8F., No. 218, Sec. 2, Dunhua S. Rd., Taipei City, Taiwan							
	Hang Zhang, Mo-Han Fong, G.Q. Wang ,Peiying Zhu, Wen Tong, David Steer, Gamini Senarath, Derek Yu, Mark Naden	Voice: +1 613 7631315 [mailto:WenTong@nortel.com]						
		[mailto:pyzhu@nortel.com]						
	Nortel 3500 Carling Avenue Ottawa, Ontario K2H 8E9							
	[co-authors added here]							
Re:	This is in response to the call for technical comments and contributions regarding IEEE Project 802.16j (80216j-07_xxx.pdf)							
Abstract	This document proposes HARQ in multi-hop relay system.							
Purpose	Add proposed spec changes in P802.16j Baseline Document (IEEE 802.16j-06/026r3).							
Notice	This document has been prepared to assist IEEE 802.16. It is offered as a basis for discussion and is not binding on the contributing individual(s) or organization(s). The material in this document is subject to change in form and content after further study. The contributor(s) reserve(s) the right to add, amend or withdraw material contained herein.							
Release	The contributor grants a free, irrevocable license to the IEEE to incorporate material contained in this contribution, and any modifications thereof, in the creation of an IEEE Standards publication; to copyright in the IEEE's name any IEEE Standards publication even though it may include portions of this contribution; and at the IEEE's sole discretion to permit others to reproduce in whole or in part the resulting IEEE Standards publication. The contributor also acknowledges and accepts that this contribution may be made public by IEEE 802.16.							
Patent Policy and Procedures	<a href="http://ieee802.org/16/ipr/patents/policy">http://ieee802.org/16/ipr/patents/policy</a>	the IEEE 802.16 Patent Policy and Procedures .html>, including the statement "IEEE standards may luding patent applications, provided the IEEE receives						
	1							

IEEE 802.16 Broadband Wireless Access Working Group <a href="http://ieee802.org/16">http://ieee802.org/16</a>

HARQ in Multi-hop Relay System

assurance from the patent holder or applicant with respect to patents essential for compliance with both mandatory and optional portions of the standard." Early disclosure to the Working Group of patent information that might be relevant to the standard is essential to reduce the possibility for delays in the development process and increase the likelihood that the draft publication will be approved for publication. Please notify the <mailto:chair@wirelessman.org> as early as possible, in written or electronic form, if patented technology (or technology under patent application) might be incorporated into a draft standard being developed within the IEEE 802.16 Working Group. The Chair will disclose this notification via the IEEE 802.16 web site <a href="http://ieee802.org/16/ipr/patents/notices">http://ieee802.org/16/ipr/patents/notices</a>.

# **HARQ** in Multi-hop Relay System

#### Introduction

In multi-hop relay system, one or more relay stations may involve in the traffic relaying along the relay path from MR-BS to MS or vice versa.

In relay system, the MAP generation and bandwidth allocation could be done in centralized or distributed manner. In centralized scheduling system, the MR-BS generates MAP and schedules bandwidth for all the links. In distributed scheduling system, the MR-BS and RS individually generates MAP and schedules bandwidth for the adjacent downstream link.

This contribution proposes five schemes for handling HARQ in an MR system under centralized scheduling: 1) the compact HARQ report channel, 2) the HARQ dummy pattern, 3) the multicast HARQ for transparent RS, 4) the dedicated HARQ report channel, and 5) the recovery HARQ report channel.

The proposed schemes will work on the chase combining HARQ (type I) and incremental-redundancy HARQ (type II).

# **Proposed Compact HARQ Report Channel**

For saving the radio resource, MR-BS may allocate an ACK report channel shared by the RSs along a relay path. That is, no any ACK/NACK channel needs to be assigned any more to RSs. A HARQ status report is created by an RS only when the RS fails in decoding the packet. It needs report the hop number of failure link to MR-BS for indicating the retransmission requirement. The physical channel design for 6-bit CQICH can be reused for a new physical channel called as 6-bit compact HARQ report channel. A 6-bit HARQ report channel can be configured as 3 HARQ report channels for a less than 4-hop case or 2 HARQ report channels for up to 7-hop case.

If an erroneous reception occurs on a relay link, a HARQ status report is generated by the receiving RS to indicate the failure hop count away from MR-BS. The number of bits allocated for HARQ report channel depends on the number of hops of HARQ data channel. For an N-hop HARQ channel, 2-bit compact HARQ report channel is sufficient for N<4. The meanings of two coded bits are that: '00' indicates success transmission, and '01', '10' and '11' indicate the error incurring in the first hop, the second hop and the third hop, respectively. On the other hand, 3-bit compact HARQ report channel is allocated when 3<N<8. Similarly, code '000' indicates the success case and the decimal values of codes from '001' to '111' represent the hop count of failure link with regard to MR-BS.

# **DL HARQ with Compact HARQ Report Channel**

In case of N-hop DL HARQ with centralized scheduling, the resources for N-hop DL data forwarding are assigned at the same time. MR-BS shall generate N DL\_HARQ\_Sub-burst\_IEs, for which N-1 DL\_HARQ\_Sub-burst\_IEs for R-link and one DL\_HARQ\_Sub-burst\_IE for access link. For status reporting, the associated compact DL HARQ report channel is used to report the HARQ reception status at RS and MS.

A HARQ status report is created by an RS only when the RS fails in decoding the packet. For the last hop status report, a HARQ status report is created by the access RS only when the access RS received status report from the MS. If status report from the MS is ACK, access RS reports the success code (all zero) to MR-BS;

otherwise, access RS reports the hop number of access link with regard to the MR-BS. Each HARQ status report shall be forwarded by intermediate RS to MR-BS. An RS forwards HARQ status report from its subordinate RS (if any) shall simply forward without modification. As an RS fails to decode data, it removes the related DL\_HARQ\_Sub-burst\_IE to its subordinate RSs and MS and the RS may send the dummy pattern to its next hop and finally to the MS. The station which creates MAP IEs modifies the SPID according to the received HARQ status report.

Figure 1 and Figure 2 respectively illustrate flow diagrams of 2-hop and 3-hop DL HARQ with centralized scheduling and compact report channel.

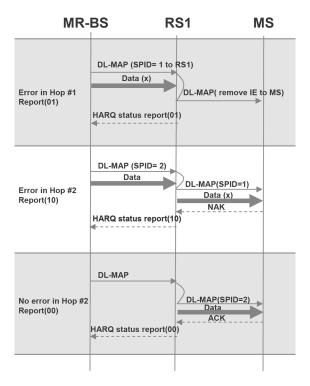


Figure 1. Flow diagram for 2-hop DL HARQ with centralized scheduling and compact HARQ report channel.

Figure 2. Flow diagram for 3-hop DL HARQ with centralized scheduling and compact report channel.

## **UL HARQ with Compact HARQ Report Channel**

In case of N-hop UL HARQ with centralized scheduling, the resources for N-hop UL data forwarding and the compact UL HARQ report channel are assigned at the same time. For UL data forwarding, MR-BS shall generate N UL\_HARQ\_Sub-burst\_IEs, for which N-1 UL\_HARQ\_Sub-burst\_IEs for R-link and one UL\_HARQ\_Sub-burst\_IE for access link. The associated compact UL HARQ report channel is used to report the HARQ reception status at RSs along the relaying path.

For UL HARQ channel, the HARQ report status is created only when an RS received an UL packet. If the decoding is success, the RS sends an ACK to the child RS (or MS) via HARQ\_ACK\_IE as in current 16e specification and at the same time, sends the UL HARQ status report (i.e. all 0s) to upstream station. If the decoding is not success, the RS sends a NACK to the child RS (or MS) via HARQ\_ACK\_IE as in current 16e specification, at the same time, sends the UL HARQ status report (i.e. hop number) to upstream station. And the RS may send dummy pattern to its upstream station, and finally to the MR-BS. An RS only needs to forward a non-all-zero status report from its child to the MR-BS to indicate error happens in the correponding link. The RS uses assigned compact HARQ report channel to carry its child's report. Moreover, RS will try to decode the received HARQ data only when the status report from its child is all-zero. The station which creates MAP-IE modifies the SPID according to the HARQ status report received.

Figure 3 and Figure 4 respectively illustrate flow diagrams of 2-hop and 3-hop UL HARQ with centralized scheduling and compact report channel.

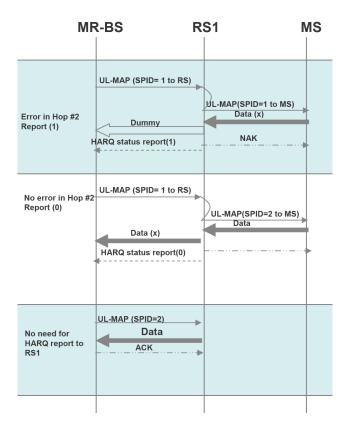


Figure 3. Flow diagram for 2-hop UL HARQ with centralized scheduling and compact report channel

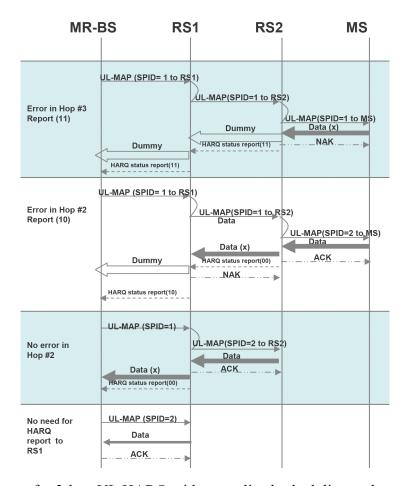


Figure 4. Flow diagram for 3-hop UL HARQ with centralized scheduling and compact report channel.

# **Proposed HARQ Dummy Pattern**

For each UL/DL multi-hop HARQ channel, MR-BS may pre-allocate bandwidth for links on relay path. When HARQ burst is corrupted by interference and noise, RS should not forward erroneous HARQ burst to the next hop. Instead, RS may send none by modifying the MAP sent by it. However, it is impossible to change the MAP for transparent RSs. So, a station is expecting to receive data from the superordinate station. To resolve the issue, we propose a dummy HARQ pattern which is used for the pre-allocated transmissions when an RS cannot correctly decode HARQ packet. The dummy HARQ pattern is designed for facilitating receiver to perform channel quality measurement. The dummy HARQ pattern shall not cause any performance degradation on HARQ reception and no impact on the behavior in receiver.

The dummy HARQ pattern for an OFDMA symbol may be one of two kinds of formations. One formation is the stuff data with pilot. The stuff data indicates a specific pattern which will result in an invalid CRC check at the receiver. The other formation is null data with pilot. It is used for the CQI measurement.

# Proposed Multicast HARQ for Transparent RS

An efficient method for supporting UL/DL HARQ in multi-hop relay system with transparent relays is making multiple transparent RSs to involve in the HARQ process. With centralized control of MR-BS, bursts for

transparent RSs could be easily assigned to multiple RSs with MAP\_IEs describing the same burst. Its behavior somewhat likes multicasting. For each hop, MR-BS virtually groups a number of transparent RSs, called MHARQ group which may be a subgroup of virtual RS group. Each UL/DL HARQ packet is sent to the MHARQ group and each RS in the MHARQ group may send an ACK to MR-BS if the received data is correct. Otherwise, the RS may send a NACK to MR-BS. Any RS shall forward the received ACK/NACK to the next hop. Forwarding data should be started from an RS, which has correctly received the HARQ packet, to the MHARQ group of next hop or to the destination station directly. RSs should free their HARQ buffers if no free command/message within timer is received, free command/message is received, or new data is received (by toggled AI\_SN).

With hop-by-hop scheduling, HARQ data is scheduled and forwarded to the next hop when MR-BS receives at least one ACK from RS in MHARQ group. If none of ACK is received by MR-BS, MR-BS shall retransmit a HARQ packet to the MHARQ group. On the other hand, if any ACK is received by MR-BS, MR-BS shall schedule one or more RSs which sent ACK to forward data to the next hop. In general, hop-by-hop scheduling will cause long end-to-end transfer latency.

With end-to-end prescheduling, MR-BS pre-schedules one or more designated RSs of the corresponding MHARQ group in each hop to forward data. If one designated RS failed to decode data correctly, then it shall send a NACK to MR-BS. In such case, the RS will not send data to next hop or send dummy pattern to next hop. If one designated RS in a hop has correctly received HARQ data, it could forward the received HARQ data to the next hop. On the other hand, if none of ACK is received by MR-BS in a MHARQ group, MR-BS shall retransmit a HARO packet to the MHARO group.

Figure 5 illustrates the flow diagram of 2-hop DL multicast HARQ with centralized hop-by-hop scheduling. Figure 6 illustrates the flow diagram of 2-hop DL multicast HARQ with centralized end-to-end pre-scheduling. Figure 7 illustrates the flow diagram of 2-hop UL multicast HARQ with centralized hop-by-hop scheduling. Figure 8 illustrates the flow diagram of 2-hop UL multicast HARQ with centralized end-to-end pre-scheduling. In figures, notation 'Data\*' indicates data packet is failed during transmission, notation 'Data' indicates data packet is successfully transmitted, notation 'MData' indicates data packet is successfully received by the RS in an MHARQ group, and notation 'MData\*' indicates data is unsuccessfully received by a RS in an MHARQ group.

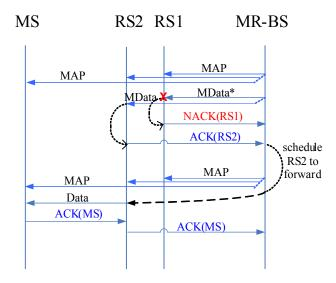


Figure 5. Flow diagram for 2-hop DL multicast HARQ with centralized hop-by-hop scheduling.

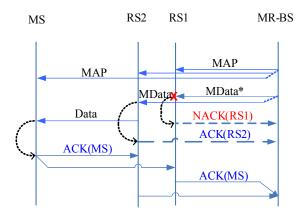


Figure 6. Flow diagram for 2-hop DL multicast HARQ with centralized end-to-end pre-scheduling.

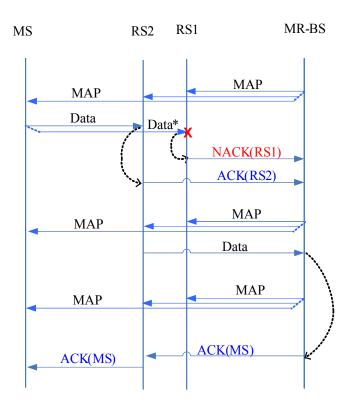


Figure 7. Flow diagram for 2-hop UL multicast HARQ with centralized hop-by-hop scheduling.

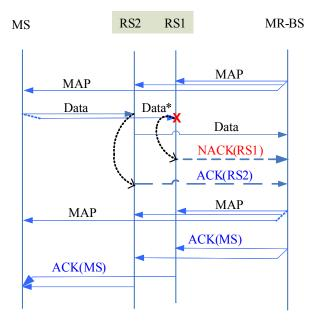


Figure 8. Flow diagram for 2-hop UL multicast HARQ with centralized end-to-end pre-scheduling.

## **Proposed Dedicated HARQ Report Channel for RS**

For each DL HARQ channel, MR-BS may allocate one dedicated HARQ report channel for the designated RS along relay path, such that MR-BS can speed up the re-transmission of HARQ packet instead of waiting for full round-trip delay. The dedicated HARQ report channel could be selectively assigned to an RS whose air link quality is below a threshold. Figure 9 shows the flow diagram of 3-hop DL HARQ with dedicated HARQ report channels. In this figure, MR-BS allocates individual HARQ status report channel for each RS along the path. As the error unfortunately incurs at the first hop, MR-BS is able to quickly detect such error and then it can early start retransmission.

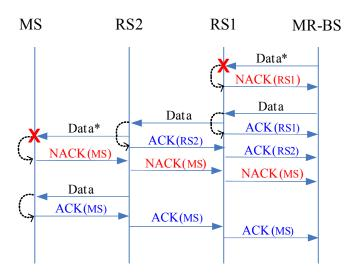


Figure 9. Flow diagram for 3-hop DL HARQ with dedicated HARQ report channels.

# **Proposed Recovery HARQ Report Channel**

Generally, ACK/NACK sent from RS to MR-BS may be interfered by channel noise, if error occurs on ACK (i.e. ACK is decoded as NACK), it will cause unnecessary retransmissions but not cause system deadlock. However, if error occurs on NACK (i.e. NACK is decoded as ACK), it will cause inconsequent retransmission from the RS which does not have correct HARQ packet, and will cause system deadlock. To resolve the inconsequent retransmission problem, it is required to allocate a recovery ACK channel for the RS, which is arranged to retransmit HARQ packet, so that the inconsequent retransmission could be detected and eliminated at MR-BS by receiving a NACK from the RS. For saving resource requirement, the recovery channel may be embedded in the standard ACK channel or the compact HARQ report channel.

Figure 10 shows an example that MR-BS incorrectly decodes the NACK signal from RS and MR-BS does not allocate a recovery report channel for the RS arranged to retransmit HARQ data. In such case, MR-BS will repeatedly schedule inconsequent retransmission from RS to MS. Figure 11 shows an example that MR-BS incorrectly decodes the NACK signal from RS and MR-BS automatically allocate a recovery report channel for the sender RS arranged to retransmit HARQ data. As a result, MR-BS will detect inconsequent retransmission situation and prevent system from deadlock situation.

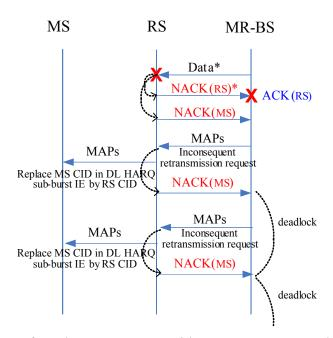


Figure 10. Flow diagram for 2-hop DL HARQ without recovery ACK channel for retransmission.

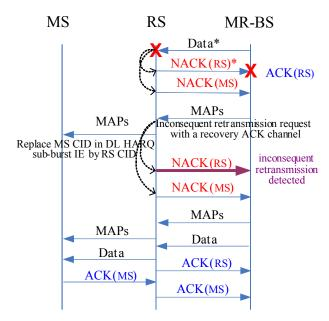


Figure 11. Flow diagram for 2-hop DL HARQ with recovery ACK channel for retransmission.

#### **Conclusions**

A multi-hop relay system reusing 6-bit CQICH as compact HARQ report channel has three benefits: 1) it avoids demanding the new orthogonal codes for UL HARQ report channel, 2) it utilizes radio resource in a more efficient way and 3) it can precisely determine the affected hop required for retransmissions. For ecah HARQ data channel, MR-BS should allocate one UL HARQ report channel to designated RS along the path, or one HARQ report channel to every HARQ channel, or combination of both schemes. Transparent RSs could be grouped for assisting HARQ data forwarding, hop by hop. Dedicated report channel allocated for intermediate RS is helpful for MR-BS to early detect the error occurrence and start retransmission as well. For each scheduled retransmission from an RS, MR-BS may allocate one recovery ACK channel to the RS in order to eliminate any inconsequent retransmission arrangement caused by erroneously decoded ACK/NACK which introduces inconsistent HARQ state between MR-BS and RS. In multi-hop relay system with pre-scheduling, RS should relay either correct HARQ burst or dummy HARQ pattern to the next hop,

# **Proposed text changes**

Insert new sub-clause 6.3.17.5

#### 6.3.17.5 RS supporting multi-hop HARQ in centralized scheduling

In an N-hop relaying path with centralized scheduling, the resource allocation for the data forwarding is assigned by MR-BS at the same time on a per-HARQ channel basis. All HARQ retransmissions shall be scheduled at the MR-BS. Burst allocations for DL HARQ retransmissions shall be signaled to the intermediate RSs on the N-hop path between the MR-BS and a destination MS in the HARQ DL MAP IE defined in Section 8.4.5.3.21. Burst allocations for UL HARQ retransmissions shall be signaled to the intermediate RSs on the N-hop path between a source MS and the MR-BS in the HARQ UL MAP IE defined in Section 8.4.5.4.24.

Each RS on the N-hop relaying path from MR-BS to MS or vice versa, on a per-HARQ channel basis, should:

- buffer all received HARQ packets until it receives the explicit ACK indication to it
- forward either correctly decoded packets from its predecessor to its successor, and apply the erroneous packet handling procedure if the decoded packet is incorrect
- re-transmit correctly decoded packets to the successor and report the status of retransmission arrangement to the MR-BS if it is scheduled to retransmit
- report the ACK/NAK to the MR-BS according to the status of decoding the received packet
- relay the ACK/NAK to the next station
- stop forwarding packets and release buffer if it receives the explicit ACK

A DL HARQ status report channel, on a per-HARQ channel basis, is assigned to each RS to report the HARQ forwarding status to indicate the failure hop number and the ACK/NAC channel allocation to the RS(s) is not required. A UL HARQ status report channel, on a per-HARQ channel basis, is assigned each RS to report the HARQ forwarding status to indicate the failure hop number. Such a status report channel is signaled by a physical channel called as UL HARQ report channel. <u>6.3.17.5.1 HARQ report channel support for multi-hop HARQ in centralized scheduling</u>

For saving the radio resource, MR-BS may allocate one ACK report channel shared by the RSs along a relay path. A HARQ status report of relay link is created by an RS only when the RS fails in decoding the received HARQ packet. It needs report the hop number of failure link to MR-BS for indicating the retransmission requirement. The physical channel for 3-bit HARQ report channel is the same as fast-feedback channel subcarrier modulation defined in Table 298c in 8.4.5.4.10.5 and is called as 3-bit compact HARQ report channel. The physical channel for 6-bit HARQ report channel is the same as fast-feedback channel sub-carrier modulation defined in Table 298d in 8.4.5.4.10.5 and is called as 6-bit compact HARQ report channel. The basic configuration of compact HARQ report channel is listed in Table aaaa, the failure decoding of forward data packet a kth hop is encoded for the for specific hop number and the associated compact HARQ report channel is generated by the kth RS node, the intermediate relaying RS(s) should decode and forward the compact HARQ report channel without modification of the encoding.

Table aaa Basic Encoding of Compact HARO Report Channel

Tuble dad Busic Encoding of Compact In Int ( Report Chaine)								
Compact HARQ		<u>3-bit</u>		<u>6-bit</u>			<u>6-bit</u>	
Report Channel								
		HARQ CH#1		HARQ CH#	HARQ CH#	HARQ CH#	HARQ CH#	HARQ_CH#2
				<u>1</u>	<u>2</u>	<u>3</u>	<u>1</u>	_
Success		<u>x00</u>	000	<u>xxxx00</u>	<u>xx00xx</u>	<u>00xxxx</u>	<u>xxx000</u>	<u>000xxx</u>
Failure Hop Number	<u>1</u>	<u>x01</u>	<u>001</u>	<u>xxxx01</u>	<u>xx01xx</u>	<u>01xxxx</u>	<u>xxx001</u>	<u>001xxx</u>
	<u>2</u>	<u>x10</u>	<u>010</u>	<u>xxxx10</u>	<u>xx10xx</u>	<u>10xxxx</u>	<u>xxx010</u>	<u>010xxx</u>
	<u>3</u>	<u>x11</u>	<u>011</u>	<u>xxxx11</u>	<u>xx11xx</u>	<u>11xxxx</u>	<u>xxx011</u>	<u>011xxx</u>
	<u>4</u>		<u>100</u>				<u>xxx100</u>	<u>100xxx</u>
	<u>5</u>		<u>101</u>				<u>xxx101</u>	<u>101xxx</u>
	<u>6</u>		<u>110</u>				<u>xxx110</u>	<u>110xxx</u>
	7		<u>111</u>				<u>xxx111</u>	<u>111xxx</u>

#### 6.3.17.5.2 Multi-hop DL HARQ with centralized scheduling

MR-BS schedules the bandwidth for relaying a HARQ packet on all the multi-hop links along the relay path from MR-BS to MS. It also allocates the bandwidth for relaying ACK/NAK from RS and MS towards MR-BS.

If RS failed to decode the received HARQ-burst correctly, it generates HARQ report channel with an encoding of the hop number to its upstream station. For the last hop status report, a HARQ status report is created by an

access RS if the access RS forwarded a packet to MS and receives status report from MS. If status report is ACK, access RS reports the success code (all zero) to MR-BS; otherwise, access RS reports the hop number of access link to the MR-BS. Each HARQ status report shall be forwarded by intermediate RS to MR-BS. A RS forwards HARQ status report from its subordinate RS (if any) shall simply forward without modification. The station which creates MAP IEs modifies the SPID according to the received HARQ status report.

As a response to a successful reception of the HARQ sub-burst, RS shall forward the HARQ packet to the next hop and reply ACK to notify MR-BS to stop HARQ retransmission from its predecessor.

The event of ACK/NACK timeout for an MS or RS at MR-BS represents the reception of implicit NACK from related MS or RS. The ACK/NACK timeout is defined in the parameter HARQ\_ACK\_Delay\_for\_DL\_Burst broadcast by UCD message.

MR-BS identifies the multi-hop link(s) of DL transmission failure by checking the received NACK which is encoded as the hop number and then schedules the retransmission only for the affected link(s) that didn't transmit packet successfully in the last attempt. The station which creates MAP-IE modifies the SPID according to the HARQ status report received.

#### 6.3.17.5.2.1 DL Erroneous HARQ Decoding Packet Handling in RS

For each DL multi-hop HARQ channel, MR-BS may pre-allocate bandwidth for links on relay path. When HARQ burst is corrupted by interference or noise, for the DL non-transparent relay case, the RS may replace the pre-allocate MAP\_IE with Skip\_IE and do not transmit the erroneous packet with only pilot transmission to the subordinate station, or the RS may perform amplify and forward of the erroneous packet with dedicated pilot to the subordinate station and forward the pre-allocated MAP\_IE; for the DL transparent relay case; the RS should not transmit the erroneous packet to the subordinate station, but only transmit pilot.

### 6.3.17.5.3 Multi-hop UL HARQ with centralized scheduling

MR-BS schedules the bandwidth for relaying a HARQ packet on all the links along the relay path from MS to MR-BS. It also schedules the bandwidth for relaying upstream ACK/NAK on UL ACK channel from RS to MR-BS and the bandwidth for relaying individual downstream ACK/NAK from MR-BS to the subordinate RS, RS to the subordinate RS, and from access RS to MS.

For UL HARQ channel, the HARQ report channel is created only when a RS received an UL packet. If the decoding is success, the RS sends an ACK to the child RS (or MS) via HARQ\_ACK\_IE as in current 16e specification and at the same time, sends the UL HARQ status report (i.e. all 0s) to upstream station. If the decoding is not success, the RS sends a NAK to the child RS (or MS) via HARQ\_ACK\_IE as in current 16e specification, at the same time, sends the UL HARQ report channel with the hop number to upstream station. A RS only needs to forward a non-all-zero status report from its child (some error happens already in the path). The RS uses assigned compact HARQ report channel to carry its child's report. RS will try to decode the received HARQ data only when the status report from its child is zero. The station which creates MAP-IE modifies the SPID according to the HARQ status report received

Every ACK/NAK on UL ACK channel is forwarded by upstream RS(s) and finally to the MR-BS. Every ACK/NAK carried in HARQ\_ACK\_IE is forwarded by RS(s) and finally to the destination RS or MS.

The ACK/NAK timeout event for an MS or RS at MR-BS represents the reception of implicit NAK from related MS or RS. The ACK/NAK timeout is defined in the parameter HARQ AK Delay for UL Burst broadcast by DCD message.

MR-BS identifies the multi-hop link(s) of UL transmission failure by checking the received NAK which is encoded as the hop number and then schedules the retransmission only for the affected link(s) that didn't transmit packet successfully in the last attempt.

6.3.17.5.4.1 HARQ\_ACK\_IE support for multi-hop\_UL HARQ in centralized scheduling The HARQ\_ACK\_IE is defined in 8.4.5.3.22.

### 6.3.17.5.4.2 UL Erroneous HARO Decoding Packet Handling in RS

For the UL transparent and non-transparent relay cases; the RS should not transmit the erroneous packet to upstream stations, but only transmit pilot. The presence of the HARQ report channel in the child station will indicate the forwarding packet is in erroneous.

#### 6.3.17.5.5 Dedicated RS HARQ ACK/NAK channel

For each DL HARQ channel, MR-BS may allocate one dedicated HARQ report channel for the designated RS along relay path, such that MR-BS can speed up the re-transmission of HARQ packet instead of waiting for full round-trip delay. The dedicated HARQ report channel could be selectively assigned to an RS whose air link quality is below a threshold.

Upon the MR-BS detects the first NACK signal, the retransmission from MR-BS could be scheduled prior MR-BS collects all NAKs from MS and RS(s) on the path, This enables early fault detection at MR-BS. The time period required for MR-BS to collect all NAKs from MS and RS(s) depends on the packet processing delay at each RS and the ACK delay defined by the "HARQ ACK Delay for DL Burst" field in the UCD message. The retransmission scheduling at MR-BS will not rely on the pending NAK(s) from downstream RS(s), the bandwidth required for relaying such NAK could be further conserved by just skipping the bandwidth allocation(s) in ACK Region IE carried in the following UL-MAPs. Table bbb listed the HARQ Report Channel Encoding for Dedicated RS HARQ ACK/NAK.

Table bbb Compact HARQ Report Channel Encoding for Dedicated RS HARQ ACK/NAK

Compact HARQ Report Channel		<u>6-bit</u>						
	Success	000000	000000	000000	000000	000000	000000	
		<u>RS#1</u>		<u>RS#2</u>		<u>RS#3</u>		
		<u>ACK</u>	NAK	<u>ACK</u>	<u>NAK</u>	<u>ACK</u>	<u>NAK</u>	
Failure Hop Numbe	1	<u>xxx001</u>	<u>xxx101</u>	<u>xx0x01</u>	<u>xx1x01</u>	<u>x0xx01</u>	<u>x1xx01</u>	
	<u>2</u>	<u>xxx010</u>	<u>xxx110</u>	<u>xx0x10</u>	<u>xx1x10</u>	<u>x0xx10</u>	<u>x1xx10</u>	
	<u>3</u>	<u>xxx011</u>	<u>xxx111</u>	<u>xx0x11</u>	<u>xx1x11</u>	<u>x0xx11</u>	<u>x1xx11</u>	

### 6.3.17.5.6 Multicast HARQ for transparent RS

An efficient method of supporting UL/DL HARO in multi-hop relay system with transparent relays is making

multiple transparent RSs to involve in the HARQ process. With centralized control of MR-BS, bursts for transparent RSs could be easily assigned to multiple RSs with MAP\_IEs describing the same burst. Its behavior somewhat likes multicasting. For each hop, MR-BS virtually groups a number of transparent RSs, called MHARQ group which may be a subgroup of virtual RS group. Each UL/DL HARQ packet is sent to the MHARQ group and each RS in the MHARQ group may send an ACK to MR-BS if the received data is correct. Otherwise, the RS may send a NACK to MR-BS. Any RS shall forward the received ACK/NACK to the next hop. Forwarding data should be started from an RS, which has correctly received the HARQ packet, to the MHARQ group of next hop or to the destination station directly. RSs should free their HARQ buffers if no free command/message within timer is received, free command/message is received, or new data is received (by toggled AI\_SN).

With hop-by-hop scheduling, HARQ data is scheduled and forwarded to the next hop when MR-BS receives at least one ACK from RS in MHARQ group. If none of ACK is received by MR-BS, MR-BS shall retransmit a HARQ packet to the MHARQ group. On the other hand, if any ACK is received by MR-BS, MR-BS shall schedule one or more RSs which sent ACK to forward data to the next hop. In general, hop-by-hop scheduling will cause long end-to-end transfer latency.

With end-to-end prescheduling, MR-BS pre-schedules one or more designated RSs of the corresponding MHARQ group in each hop to forward data. If one designated RS failed to decode data correctly, then it shall send a NACK to MR-BS. In such case, the RS will not send data to next hop or send dummy pattern to next hop. If one designated RS in a hop has correctly received HARQ data, it could forward the received HARQ data to the next hop. On the other hand, if none of ACK is received by MR-BS in a MHARQ group, MR-BS shall retransmit a HARQ packet to the MHARQ group.

### 6.3.17.5.7 Recovery HARQ channel

The ACK/NAK sent from RS to MR-BS may be interfered by channel noise, if error occurs on ACK (i.e. ACK is decoded as NAK), it will cause unnecessary retransmissions but not cause system deadlock. However, if error occurs on NACK (i.e. NAK is decoded as ACK), it will cause inconsequent retransmission from the RS which does not have correct HARQ packet, and will cause system deadlock. To resolve the inconsequent retransmission problem, it is required to allocate a recovery ACK channel for the RS, which is arranged to retransmit HARQ packet, so that the inconsequent retransmission could be detected and eliminated at MR-BS by receiving a NAK from the RS. For saving resource requirement, the recovery channel may be embedded in the standard ACK channel or the compact HARQ report channel as shown in Table ccc

Table ccc Compact HARQ Report Channel Encoding for HARQ Channel Recovery

Compact HARQ		3-bit		6-bit				
Report Channel								
HARQ Channel		HARQ CH#1		HARQ CH#1		HARQ CH#2		
		Normal	Recovery	Normal	Recovery	Normal	Recovery	
	Success	000	<u>100</u>	<u>00xx00</u>	<u>10xx00</u>	<u>0000xx</u>	<u>1000xx</u>	
<u>Failure</u>	<u>1</u>	<u>001</u>	<u>101</u>	<u>00xx01</u>	<u>10xx01</u>	<u>0001xx</u>	<u>1001xx</u>	
<u>Hop</u>	<u>2</u>	<u>010</u>	<u>110</u>	<u>00xx10</u>	<u>10xx10</u>	<u>0010xx</u>	<u>1010xx</u>	
<u>Number</u>	<u>3</u>	<u>011</u>	<u>111</u>	<u>00xx11</u>	<u>10xx11</u>	<u>0011xx</u>	<u>1011xx</u>	