Throughput Improvement with Relay-augmented Cellular Architecture

IEEE 802.16 Presentation Submission Template (Rev. 8.3) Document Number: IEEE C80216mmr-05 008 Date Submitted: 2005-9-14 Source: I-Kang Fu, Wern-Ho Sheen, Ren-Jr Chen, Voice. +886-3-591-7921 Chang-Lung Hsiao, Shou-Sheu Lin. ITRI, Computer & Communications Research Labs +886-3-582-0044 Fax: 195 Sec. 4, Chung Hsing Rd. E-mail: apatch.cm91g@nctu.edu.tw Chutung, Hsinchu, Taiwan 310, R.O.C. Venue: IEEE 802.16 Session#39, Taipei, Taiwan **Base Document:** None Purpose:

Information

Notice:

This document has been prepared to assist IEEE 802.16. It is offered as a basis for discussion and is not binding on the contributing individual(s) or organization(s). The material in this document is subject to change in form and content after further study. The contributor(s) reserve(s) the right to add, amend or withdraw material contained herein.

Release:

The contributor grants a free, irrevocable license to the IEEE to incorporate material contained in this contribution, and any modifications thereof, in the creation of an IEEE Standards publication; to copyright in the IEEE's name any IEEE Standards publication even though it may include portions of this contribution; and at the IEEE's sole discretion to permit others to reproduce in whole or in part the resulting IEEE Standards publication. The contributor also acknowledges and accepts that this contribution may be made public by IEEE 802.16.

IEEE 802.16 Patent Policy:

The contributor is familiar with the IEEE 802.16 Patent Policy and Procedures <http://ieee802.org/16/ipr/patents/policy.html>, including the statement "IEEE standards may include the known use of patent(s), including patent applications, provided the IEEE receives assurance from the patent holder or applicant with respect to patents essential for compliance with both mandatory and optional portions of the standard." Early disclosure to the Working Group of patent information that might be relevant to the standard is essential to reduce the possibility for delays in the development process and increase the likelihood that the draft publication will be approved for publication. Please notify the Chair <mailto:chair@wirelessman.org> as early as possible, in written or electronic form, if patented technology (or technology under patent application) might be incorporated into a draft standard being developed within the IEEE 802.16 Working Group. The Chair will disclose this notification via the IEEE 802.16 web site <http://ieee802.org/16/ipr/patents/notices>.

Throughput Improvement with Relayaugmented Cellular Architecture

I-Kang Fu¹, Wern-Ho Sheen², Ren-Jr Chen², Chang-Lung Hsiao² and Shou-Sheu Lin²

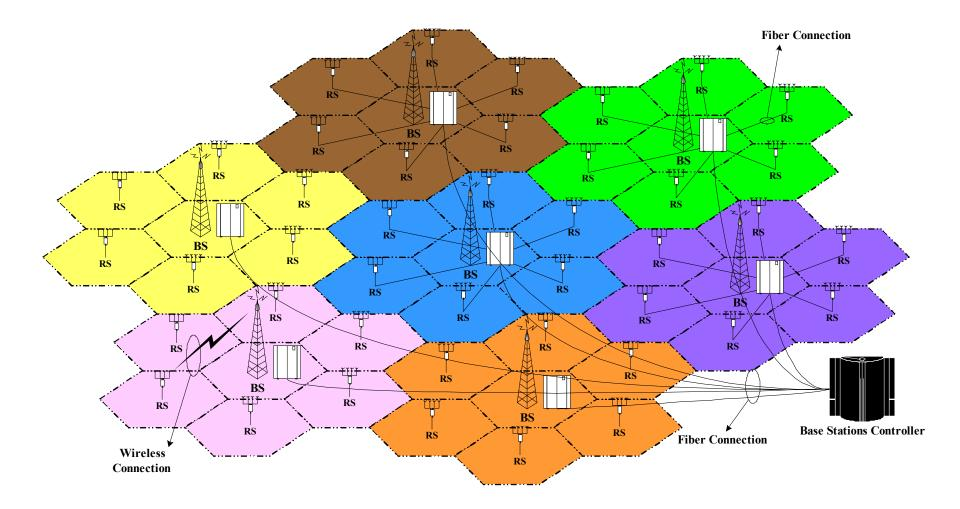
National Chiao Tung University¹ ITRI Computer & Communications Research Labs², Taiwan, R.O.C.

September, 2005

Outline

- Relay-augmented Cellular Architecture
- Classification of Relay Scenarios
- Simulation Results
- Summary

Relay-augmented Cellular Architectures



Classification of Relay Scenarios

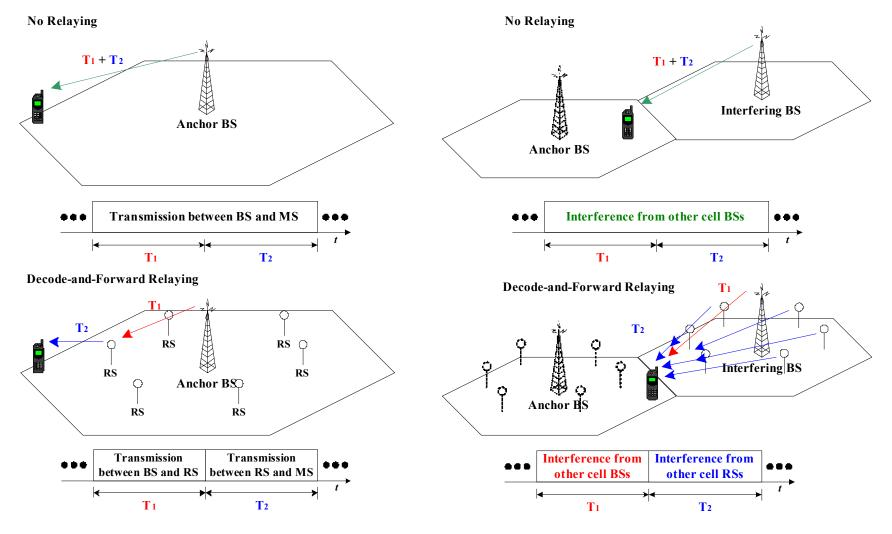
- Classified by function of relay station (RS)
 - Amplify-and-Forward
 - Analog repeater, less delay.
 - Decode-and-Forward
 - Digital repeater, more delay.
- Classified by interfaces of BS↔MS and RS↔MS transmission
 - Homogeneous
 - BS↔MS and RS↔MS transmissions are both in the same interface
 - Ex. Both interfaces are in IEEE 802.16 air-interface
 - Heterogeneous
 - BS↔MS and RS↔MS transmissions are in difference interfaces
 - Ex. BS↔MS in analog fiber interface, RS↔MS in IEEE 802.16 air-interface
- Classified by the mobility of relay station
 - Fixed relay (considered in following study cases)
 - Mobile relay

Classification of Relay Scenarios

Downlink Homogeneous Relaying

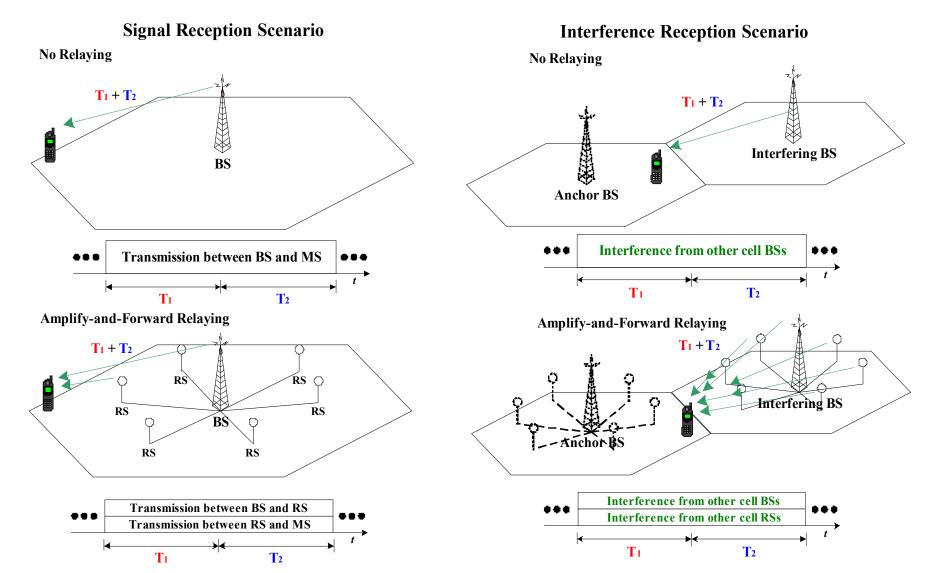
Signal Reception Scenario

Interference Reception Scenario



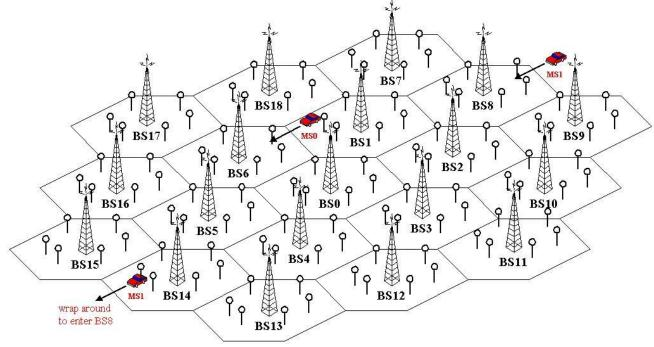
Classification of Relay Scenarios

Downlink Heterogeneous Relaying



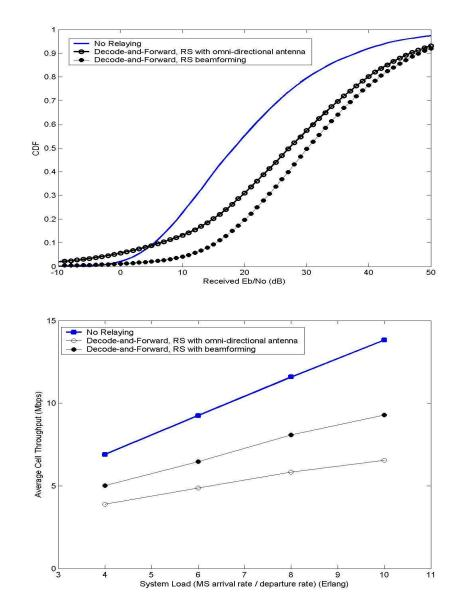
Simulation Results

- Relay-augmented cellular OFDMA system
 - Downlink transmission
 - 19 cells with universal frequency reuse and FUSC permutation
 - Each cell has with 6 sectors and 2km coverage
 - Each cell has 6 relay stations (RS) with half base station (BS) coverage
 - Radio bandwidth: 6MHz (2048 sub-carriers)
 - <u>Vehicular</u> test environment



Simulation Results

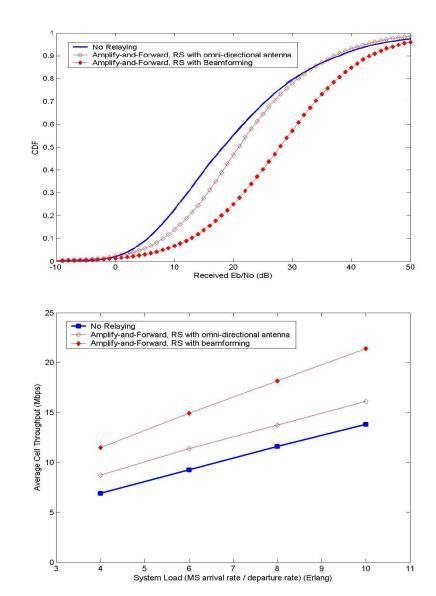
- Case I
 - <u>Homogeneous</u> <u>decode-and</u> <u>forward</u> relaying
- Observations
 - Data rate coverage becomes more uniform by increasing the percentage of high order modulation usage
 - Throughput is reduced by time division for BS↔MS and RS↔MS transmissions
 - Beamforming on RS can further improve performances by <u>increasing antenna gain</u> and <u>reducing interference</u>



Simulation Results

• Case II

- Heterogeneous amplify-andforward relay
- Observation
 - Data rate coverage becomes more uniform by increasing the percentage of high order modulation usage
 - Throughput is increased by higher percentage of high order modulation usage
 - Beamforming on RS can further improve performances by <u>increasing antenna gain</u> and <u>reducing interference</u>



Summary

- Different relay deployment scenarios may lead to various performances tradeoffs
 - Ex. Tradeoff between uniform data rate coverage enhancement and throughput incensement in previous study cases
 - Before choosing relay scenarios, design objective should be ensured first.
- **Interference avoidance** may achieve substantial performances improvement in relay-augmented cellular systems
 - Up to <u>36%</u> throughput improvement was achieved in simulation results by applying beamforming on RSs
 - For decode-and-forward relaying, cooperation on RSs transmission may be beneficial to reduce the interference from other cell RSs.