IEEE P802.3cg 10Mb/s Single Pair Ethernet: A guide

George Zimmerman (Chair)/CME Consulting Peter Jones (Ad Hoc Chair)/Cisco Systems Jon Lewis (Recording Secretary)/Dell EMC Piergiorgio Beruto/CanovaTech Steffen Graber/Pepperl+Fuchs Heath Stewart/Analog Devices

Long Beach, CA, USA January 16th 2019

Agenda

- Why 802.3cg
- What's in 802.3cg
- Multidrop and PLCA
- Concerns about PLCA
- Wrap-up and Q&A

Peter Jones

Jon Lewis

George Zimmerman

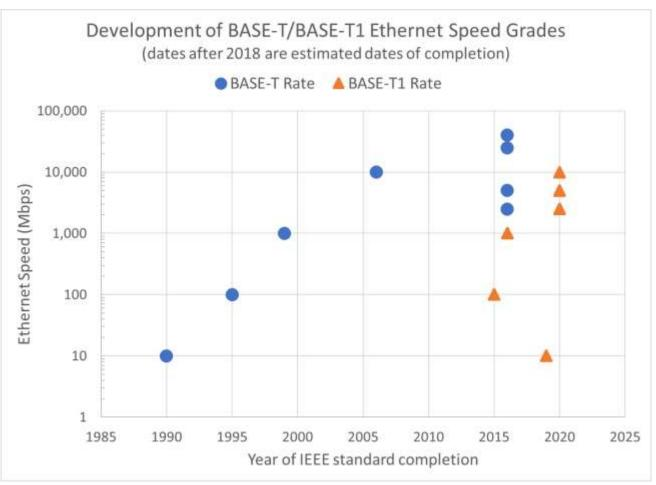
George Zimmerman

George, Heath, Jon,

Peter, Piergiorgio, Steffen

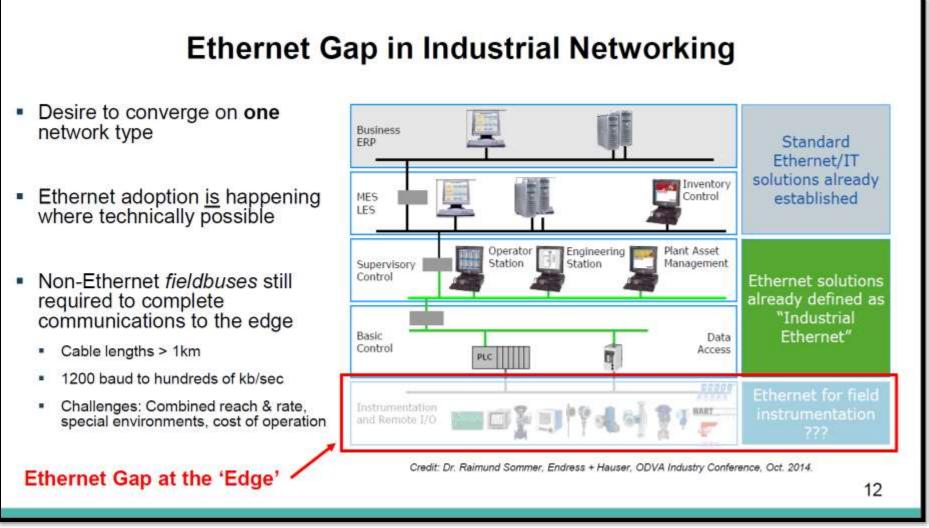
What is going on with rates?

- 802.3cg 10 Mb/s Single Pair(10SPE)
 - Point-to-point 1km full duplex PHY
 - Point-to-point 15m PHY
 - Optional full duplex (mandatory half duplex)
 - Option for half-duplex multidrop return to CSMA/CD shared-medium networking
 - Supports up to 25m single pair
 - Optional RS (PLCA) to improve performance under load.
 - Repeaters are not specified
- 802.3ch Multigig Single pair
 - Point-to-point, automotive-reach (15m)



WHY 802.3CG Peter Jones

Industrial Networking Ethernet Gap



IEEE 802.3 10SPE CFI, July 2016

IEEE P802.3cg 10Mb/s Single Pair Ethernet Task Force – Jan 2018 Interim, Long Beach, CA USA

Page 5

Target – Fieldbus Upgrades

Why Single Twisted Pair?

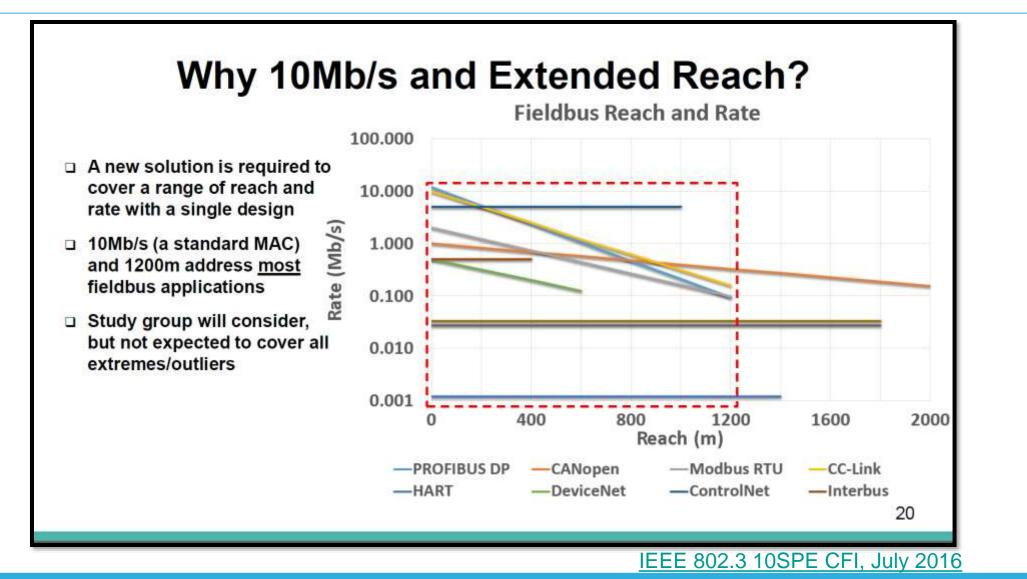
High Cable Reuse Value

- Enables cable reuse
 - Installed base of Single Twisted Pair, usually shielded
 - Certain cables are certified
 - Lengthy fieldbus cables are expensive to install (often in filled conduit)
 - End nodes are easier to replace
 - Similar value proposition to 2.5G/5GBASE-T Task Force
- Enables constrained form factor applications (sensors etc.)
 - Reduced size and cost

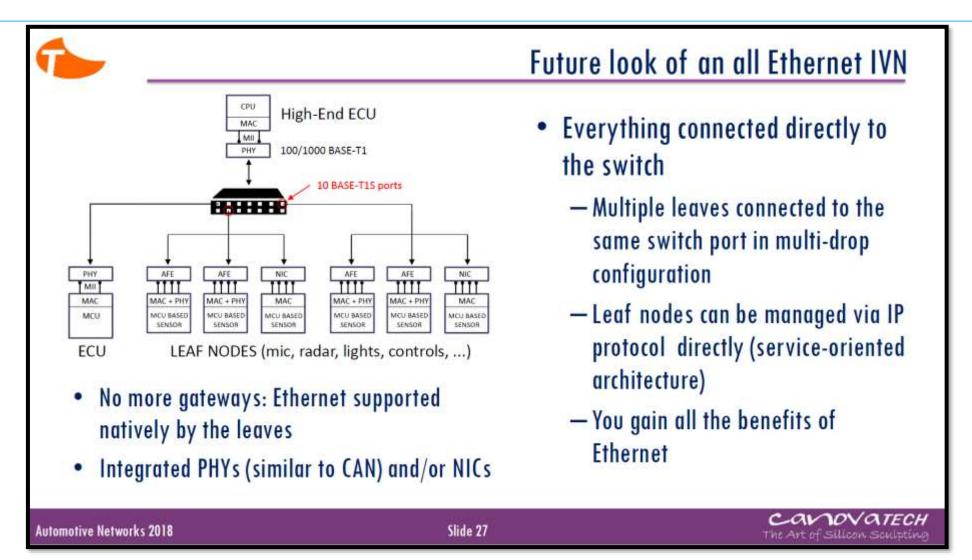
Fieldbus	Cable Type	Cable Power Yes Yes Yes Yes No	
FOUNDATION H1	FF-844 specified		
HART	Various		
PROFIBUS PA	IEC 61158 Type A		
4-20mA	SP-50 instrumentation cable		
CANopen	EIA-485		
Modbus RTU	EIA-485		
CC-Link	CC-Link, Ver.1.10 specified Shielded, 3- & 5-core	No	
DeviceNet	ODVA DeviceNet specified (5-core, various classes)	Yes	
ControlNet	RG-6/U Coaxial	No	
INTERBUS	3 / 6 no. twisted pairs, various	Yes	
PROFIBUS DP	IEC 61158 Type A (22AWG?)	No	
		2	

IEEE 802.3 10SPE CFI, July 2016

Target – Fieldbus Upgrades



Automotive Networking Ethernet Gap

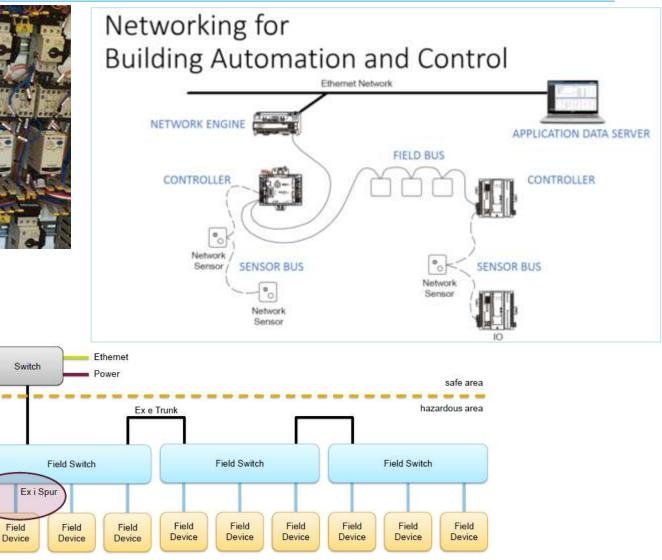


Source: Canovatech

Example use cases

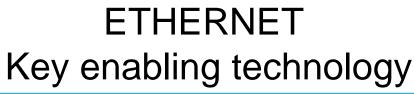
- Short:
 - In-cabinet, chassis
 - Vehicles
 - Multipoint topologies
- Medium:
 - Industrial pods (5-40m)
 - Building control networks (50-100m)
 - Process control "spurs" (200m)
- Long:
 - Process control trunks (1km)
 - Building automation trunks (500m)
- Application drives cabling (e.g., wire gauge)

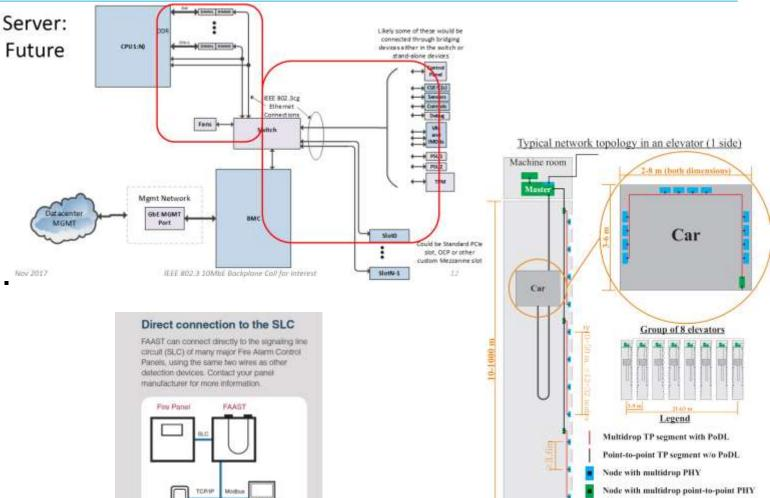




But wait, there's more...

- 10 Mb/s Backplane Ethernet (10BPE) CFI added intra-system use cases (e.g. servers, switches)
- Every time I turn around, someone has a new use....
 - Elevators
 - Fire alarm control (SLC)
 - HVAC control and monitor
 - <Next Application>





E-mail/Web

Michile Thinks

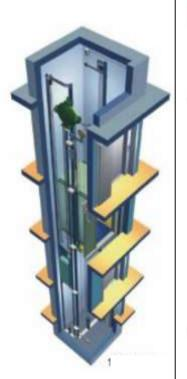
BMS

Redden Management Senters

Traveling cable (constant mechanical wear)


Hoistway

10SPE for Elevators



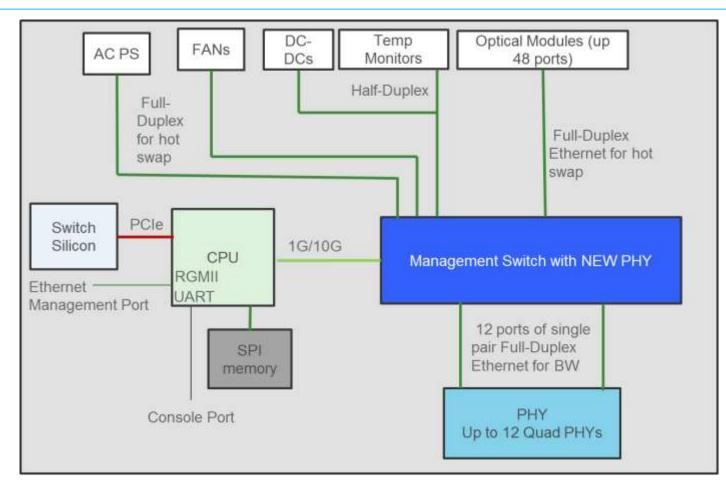
IEEE 802.3cg 10 Mb/s Single Pair Ethernet (10SPE)

- IEEE 802.3cg single pair Ethernet could be a driver to transform elevators and escalators into Ethernet World
 - 10SPE gives over two magnitudes better bandwidth than legacy systems
 - Multidrop included
 - Power over data line
 - Strong standardization support
- It can be estimate that half of the 20 million nodes per year market could be Ethernet-based in ten years' time



Source: Kone

Example: Control Plane in Servers and Switches



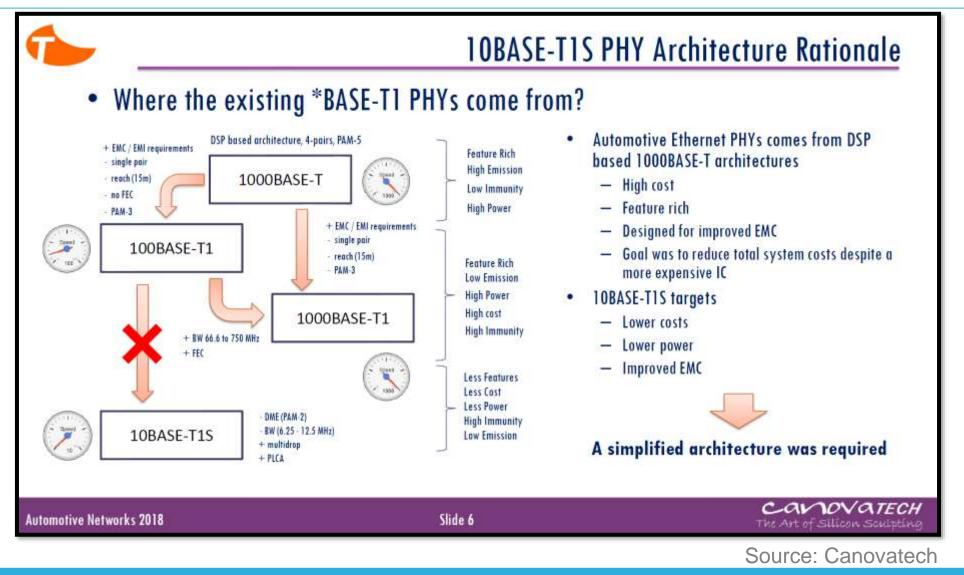
10BASE-T1S for control plane in Ethernet switches

10Mb/s Backplane Ethernet CFI

WHAT'S IN 802.3CG?

Jon Lewis

BASE-T1(short reach) Family



802.3cg key characteristics

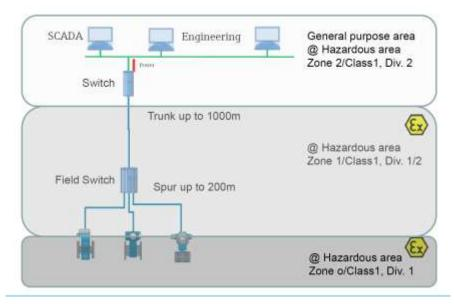
2 single balanced pair PHYs


- **10BASE-T1L**: Long reach (1km, 18AWG)
- 10BASE-T1S: Short reach (15-25m, 24-26AWG)
- Automotive and industrial conditions
- Energy efficiency
- Point to point power (PoDL)
- Half duplex multidrop (T1S)



This is Not an Office Environment







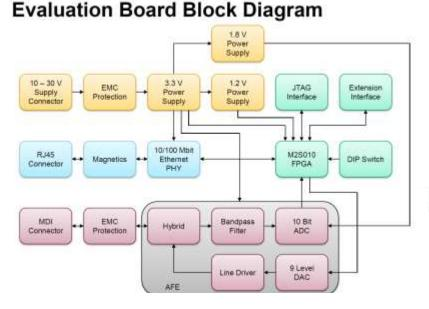
Two PHYs

- 10BASE-T1L: Clause 146, 1km reach
 - Full-duplex point-to-point
 - Optional increased transmit level (e.g., increased noise tolerance)
 - Optional Energy Efficient Ethernet (low power idle)
- 10BASE-T1S: Clause 147, 15m reach (25m for multidrop)
 - Half-duplex point-to-point base level for interoperability
 - Optional full-duplex point-to-point
 - Optional half-duplex shared-medium/multidrop using CSMA/CD
 - Optional PLCA RS improves performance under load
- Optional Clause 98 Auto-Negotiation


10BASE-T1L Basics

- Simple, echo cancelled, 7.5 MBd full-duplex PHY – No FEC, PAM-3 transmission
- 1Vpp, 4B3T encoded signal
 - PCS coding minimizes disparity, keeping signal within voltage bounds (important for industrial applications)
 - Optional 2.4Vpp transmit amplitude Auto-Negotiated
- 1000m reach (18AWG cable)
- "quiet/refresh" EEE (like other BASE-T/BASE-T1 PHYs)
- Example implementations have been demonstrated


10BASE-T1L Example



Evaluation Board Assembly



AWGN/Impulsive Noise Measurement Setup



10BASE-T1S basics

- Half-duplex or full-duplex point-to-point (15m)
 - Compatible with PoDL (Clause 104) powering
- Half-duplex multidrop (8 nodes, 25m)
 - Multidrop power not defined in 802.3cg
- 12.5 MBd, 1Vpp, 4B/5B encoded DME signal
 - DME coding enables low cost and multidropNo FEC
- Idle-less DME efficiency means EEE not required
- Example implementations have been demonstrated
 - See, e.g., http://www.ieee802.org/3/cg/public/adhoc/Widger_3cg_01_0918.pdf

BASE-T1 Auto-Negotiation

- As in BASE-T, Auto-Negotiation is key to broad adoption
- Enables multi-speed and multi-mode ports (like 10/100/1000BASE-T)
 - Negotiate link parameters (e.g., 10/100/1000, T1S vs. T1L, loop-timing, EEE)
 - Capabilities exchanged, use "highest common denominator"
 - Capabilities advertised may be restricted by "management"
- BASE-T1 Auto-Negotiation defined in (existing) Clause 98
 - Not compatible with Clause 28 used for BASE-T
 - Uses similar structure from Clause 28 (e.g., base pages/next pages)
 - 60ns clock-to-clock for existing PHYs and T1S
 - T1L adds slower signaling rate (1600ns clock-to-clock) due to link segment bandwidth

AUTO-NEGOTIATION ONLY DEFINED FOR POINT-TO-POINT

Auto-Negotiation signaling rate detection

- Detection of Auto-Negotiation signaling speed added to Clause 98
- Detects partner's DME rate
- Enables Auto-Negotiation between 10BASE-T1L and other BASE-T1 PHYs

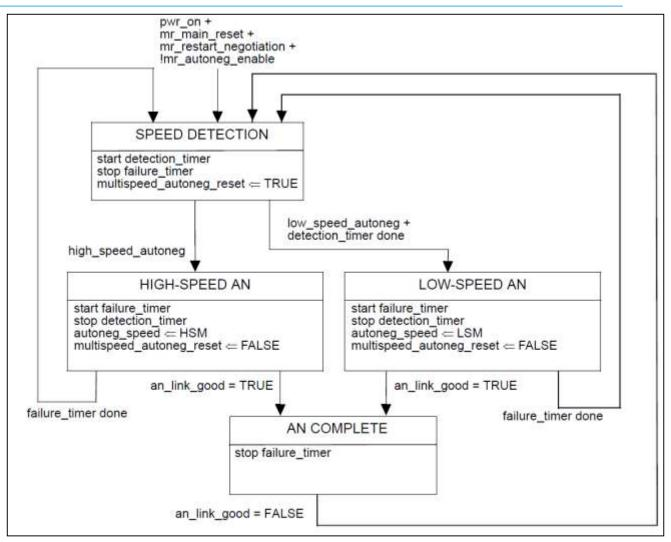


Figure 98-11

PoDL Power – Clause 104 extension

- Interoperable extension of PoDL (constant-power system)
 - Extends loop resistance beyond 6.5 ohms
 - Optimize delivered power using 'cable resistance measurement'

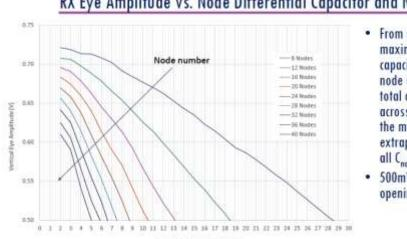
Class	10	11	12	13	14	15
Ppd (Watts at device)	1.43	2.16	2.35	8.89	13.53	14.24
Vpse (Volts at source)	36	36	36	60	60	60
Loop resistance (ohms)	59	39	36	59	39	36
Length (m)	1000	1000	300	1000	1000	300
Gauge at length	18 AWG	14 AWG	24 AWG	18 AWG	14 AWG	24 AWG


MULTIDROP AND PLCA RECONCILIATION SUBLAYER

George Zimmerman


Multidrop – the 'mixing segment'

- Linear topology w/stubs
 - Examples in http://www.ieee802.org/3/cg/public/Sept2017/kaindl_matheus_3cg_01c_09_2017.pdf
 - Data in <u>http://www.ieee802.org/3/cg/public/Jan2018/Caliskan_3cg_01a_0118.pdf</u>
- Capacitance limits node count
 http://www.ieee802.org/3/cg/public/May2018/beruto_3cg_02_0518.pdf
- Gauge limits reach
- Repeaters not specified





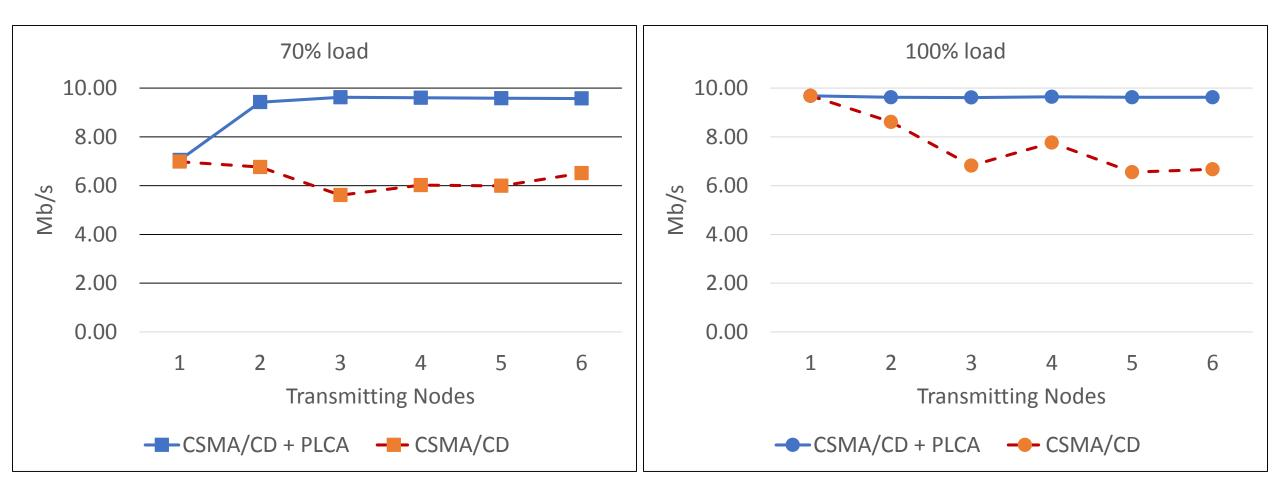
From such data the maximum capacitance for each node C_{node} and the total capacitance across all nodes C_{rot} the maximum can be extrapolated (sum of all C_{node})
 S00mV RX eye target opening considered



PLCA RS: notable properties

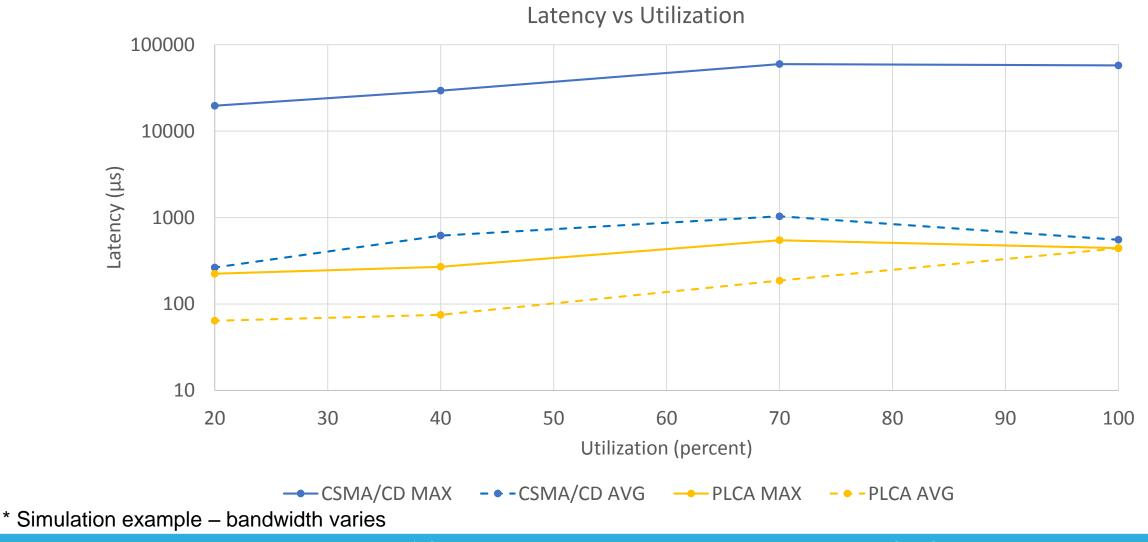
- Provides strict packet fairness
- Requires the half-duplex Clause 4 MAC using CSMA/CD
- Improves utilization and bounds access latency
 - Extends current MII definitions using reserved code points, ignored by existing PHYs
 - Unchanged Clause 4 MAC performs medium allocation and contention resolution
- Basics:
 - A single coordinating station regularly transmits a marker (the BEACON)
 - After each transmitted BEACON, each station is granted a transmit opportunity (TO)
 - Each station (including the coordinating station):
 - Monitors TOs
 - If it has data to send, a station starts transmission only during its TO

Bandwidth under Load*



* Simulation example – bandwidth varies

Access Latency under Load*



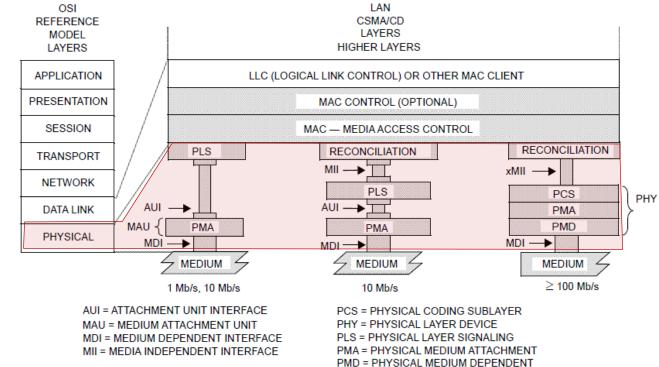
Project Scope

<u>Approved PAR</u>

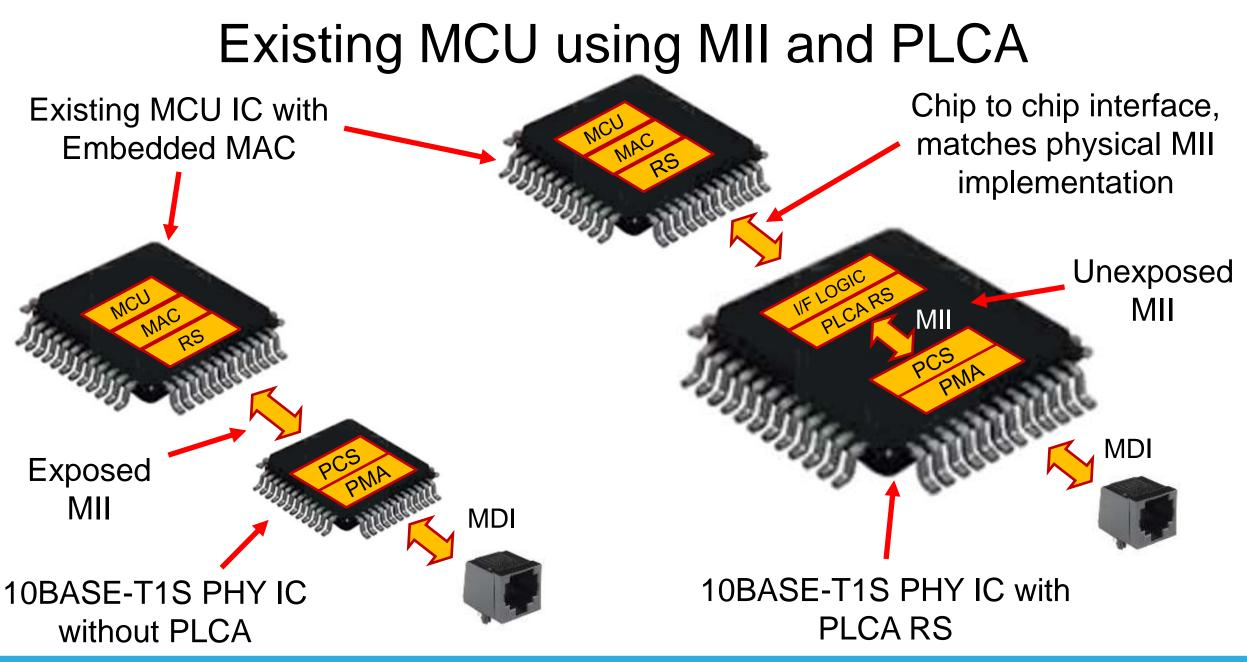
2.1 Title: Standard for Ethernet

Amendment: Physical Layer Specifications and Management Parameters for 10 Mb/s Operation and Associated Power Delivery over a Single Balanced Pair of Conductors

5.2.b. Scope of the project: Specify additions to and appropriate modifications of IEEE Std 802.3 to add 10 Mb/s Physical Layer (PHY) specifications and management parameters for operation, and associated optional provision of power, using a single balanced pair of conductors.



IEEE Std 802.3-2018, Figure 1-1



CONCERNS ABOUT PLCA

Concerns Expressed (two commenters)

- "PLCA is a MAC this is a Physical Layer project"
- "modifying MII breaks compatibility"
- "management is optional, it doesn't work without management configuration"

Is PLCA a new MAC?

Claim: PLCA is a new MAC

Response:

- PLCA does NOT interface at the MAC Service Access Point •
- PLCA does **NOT perform MAC functions**, only Physical Layer and Reconciliation Sublayer functions ٠
- IEEE Std. 802.3 Clause 4.1.1 Media Access Control functions: ٠
 - Data encapsulation (transmit and receive) PLCA doesn't do any of these
 - Framing (frame boundary delimitation, frame synchronization)
 - Addressing (handling of source and destination addresses)
 - Error detection (detection of physical medium transmission errors)
 - Media Access Management Medium allocation (collision avoidance)

Clause 4 MAC holds back frames based on CRS and COL

Contention resolution (collision handling)

- PLCA performs normal PHY functions of Collision Detect and Carrier Sense and sends these to the Clause 4 MAC
 - PLCA does these Physical Layer functions PLCA delays data to align for and enable collision detect
 - PLCA does this (normal RS function)
 - PLCA does not do this
 - PLCA does not do this

PLCA does not perform MAC functionality

http://www.ieee802.org/3/cg/public/adhoc/zimmerman 3cgah 01a 100318.pdf

Specified PLCA functions are currently defined as Physical Layer functions in 802.3

- PLCA functions of providing carrier sense and collision detect, and using a variable delay to align data, are already specified in 802.3-2018 Ethernet as Physical Layer functions
- Clause 4 is clear Carrier Sense and Collision Detect are provided by the **Physical Layer**
 - 4.1.2.1.1 Transmission without contention (under Normal Operation of CSMA/CD)
 - "In half duplex mode, Transmit Media Access Management attempts to avoid contention with other traffic on the medium by monitoring the carrier sense signal provided by <u>the Physical Layer Signaling (PLS)</u> component and deferring to passing traffic."
 - 4.2.3.2.4 Collision detection and enforcement
 - "Collisions are detected by monitoring the collisionDetect signal provided by the Physical Layer."
- XGMII-based implementations (and later xMII) already use variable delays for alignment between MAC and PHY timing
 - 46.3.1.4 Start control character alignment
 - "On transmit, it may be necessary for the RS to modify the length of the <inter-frame> in order to align the Start control character (first octet of preamble) on lane 0."
 - Subsequent RS's perform alignment similarly (CI 106 & CI 81)

These functions are within the <u>Physical Layer (including RS)!</u>

Detail: MII compatibility

- Claim: PLCA violates CSD requirements about MII (<u>http://www.ieee802.org/3/cg/public/Nov2018/Kim_3cg_01_1118.pdf</u> slides #4-6)
 - "As a PHY amendment to IEEE Std 802.3, the proposed project will use MII ..."
- Response:
 - PLCA has full MII compatibility
 - In PHY direction, PLCA RS adds signaling on top of MII in reserved code space (same as EEE did) - No impact on existing PHY specifications:
 - Existing text in 22.2.24: "For EEE capability, the RS shall use the combination of TX_EN deasserted, TX_ER asserted, and TXD<3:0> equal to 0001 as shown in Table 22–1 as a request to enter, or remain in a low power state. Other values of TXD<3:0> with this combination of TX_EN and TX_ER shall have no effect upon the PHY "
 - PHY implementations prior to PLCA introduction ignore the newly added combinations!
 - Backward compatibility is preserved, as happened when EEE was introduced.
 - In MAC direction, PLCA asserts Collision Detect and Carrier Sense defined in Clause 4 to be provided by the Physical Layer

Detail: CL4 MAC compatibility

- Claim: PLCA is not compatible with existing MAC (<u>http://www.ieee802.org/3/cg/public/Nov2018/Kim_3cg_01_1118.pdf</u>, slide 5)
- Response:
 - There are no modifications to the MAC (Clause 4) in 802.3cg draft.
 - Normative part of Clause 4 is specified in the form of Pascal code
 - The PLCA RS maps between PLS primitives and the MII (see 148.4.3)
 - PLCA implementations have been successfully tested against existing MAC implementations

(<u>http://www.ieee802.org/3/cg/public/July2018/PLCA%20overview.pdf</u>, slides #19-21)

What about Management?

Claim: PLCA is not interoperable because it relies on management configuration which (commenter claims) is optional

http://www.ieee802.org/3/cg/public/Nov2018/Kim_3cg_01_1118.pdf slides #10-12

Response:

- Is management optional?
 - MDIO as an electrical interface and register set is optional.
 - A ubiquitous management entity isn't optional in many cases 'equivalent functionality' needs to be provided if MDIO isn't present, or there are fall-back defaults.
- PLCA requires configuration to give enhanced performance, otherwise performance is normal half-duplex CSMA/CD
 - Interoperable, just not enhanced.

WRAP-UP AND Q&A

802.3cg in a Nutshell

- Industrial, Automotive, Building & Intra-system 10Mb/s Networking

 Optional power and multidrop
- 2 PHYs, 1 Reconciliation Sublayer, and PoDL extension
 - Long reach, full duplex 10BASE-T1L Clause 146
 - Clause 98 extension (slower speed Auto-Negotiation for 10BASE-T1L)
 - Short reach, half duplex 10BASE-T1S Clause 147
 - Options: full duplex point-to-point, half duplex multidrop
 - PLCA RS for enhanced multidrop performance Clause 148
 - Performs only Physical Layer functions already in 802.3
 - PoDL extension Clause 104
 - More power classes, greater loop resistance, and cable resistance measurement

PANEL & Q&A

Thank You!