

Coupling & shielding attenuation

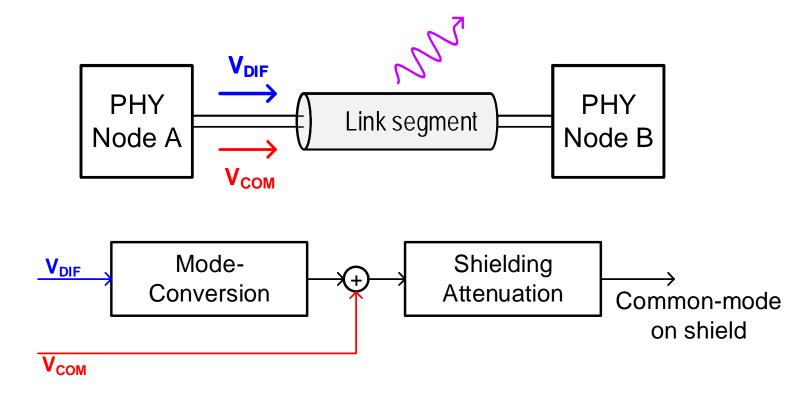
Gerrit W. den Besten NXP Semiconductors Spokane September 2018

Supporters

Ricky Vernickel (LEONI Kabel GmbH)



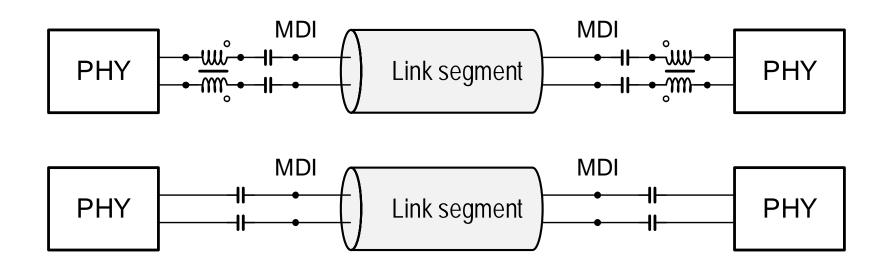
Problem statement



- Coupling-attenuation is about radiation caused by Vdif
- Vcom from transceiver module will not be zero
- We need to specify shielding attenuation separately



Common-mode handling



- Higher-speed PHYs produce more common-mode content
- A choke suppresses that, but a good choke might be hard to make for 5.6Gbaud
- Without choke it goes straight to the link segment and gets only suppressed by shielding attenuation

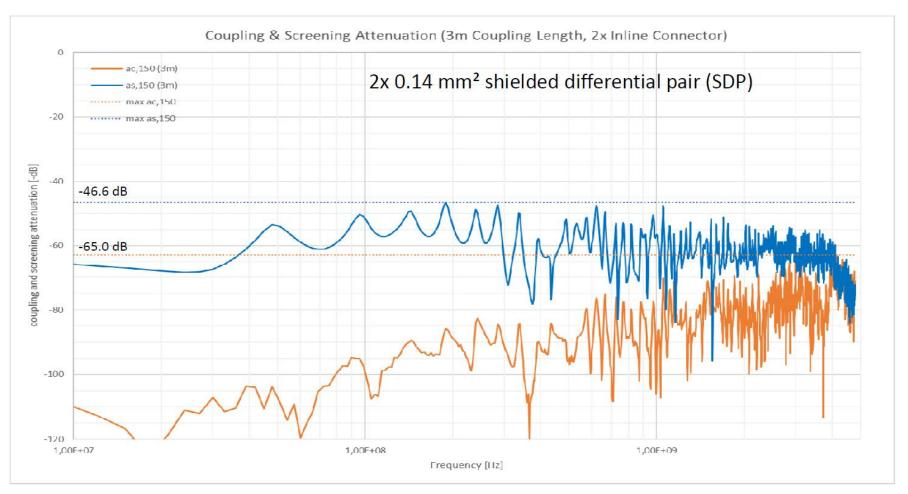


Other choke considerations

- Given the shielded cable, the choke might not really be necessary from immunity perspective
 - if shielding attenuation can be guaranteed to be sufficient



Previously measured results (I)

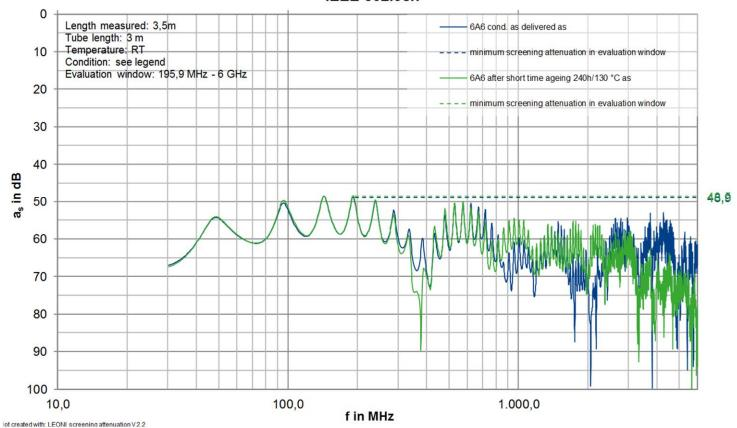


- DiBiaso_Bergner_3ch_01_1117.pdf
- Shielding attenuation > 45dB



Recently measured results






- Courtesy to Leoni for providing measurement data
- Shielding attenuation >45dB
 - Before and after aging



Consequences

- Common-mode attenuation of 45dB is very similar to midrange frequency common-mode suppression of 100BASE-T1 and 1000BASE-T1
- Shielding attenuation does provide attenuation over the whole spectrum
- This level of shielding attenuation may enable 10Gbps without chokes
- 2.5Gbps should be considered separately
 - want to enable reduced cost compared to 10Gbps link segments
- Propose to adopt >45dB shielding attenuation for 5/10Gbps





Motion

- Move to adopt a shielding attenuation requirement for 5/10Gbps operation of >45dB for f=5-5500MHz
- ▶ M:
- **S**:
- Technical >= 75%)
- Y: N: A:
- Motion ...



Motion

- Move to adopt ...
- ▶ M:
- **S**:
- ▶ Technical >= 75%)
- ▶ Y: N: A:
- Motion ...

