

# IEEE 802 Tutorial: Congestion Notification

17 July 2006 San Diego, CA





#### • Overview

- Presenter: Pat Thaler; Broadcom
  - Chair IEEE 802.1 Congestion management subgroup
- Market
  - Presenter: Manoj Wadekar; Intel
- Example mechanism description and simulation
  - Davide Bergamasco; Cisco
- Document structure
  - Presenter: Norm Finn; Cisco
- Summary and questions
  - Presenter: Pat Thaler





#### Pat Thaler



# **Congestion Notification**

- Congestion Notification (CN) provides a means for a bridge to notify a source of congestion allowing the source to reduce the flow rate.
- CN is targeted at networks with low bandwidth delay products: e.g. data center and backplane networks
- Benefits: avoid frame loss; reduce latency; improve performance
- Amendment to IEEE Std 802.1Q

### **PAR scope\***

- Specify protocols, procedures and managed objects for Congestion management of
  - Iong-lived data flows

EEE 802

- In network domains of limited bandwidth delay product
- Bridges signal congestion to end stations
- VLAN tag priority value segregates congestion controlled traffic
- Allows simultaneous support of congestion controlled and non-controlled domains

PAR scope, purpose and need are summarized on these slides. For full text see backup slides





#### Data center network and backplane fabrics that

> with applications that depend on

Lower latency

Lower probability of packet loss

Allowing these applications to share the network with traditional LAN applications

# **PAR Need**

Opportunity for Ethernet as a consolidated Layer 2 solution in high-speed, short-range networks to support

- Traffic that uses specialized layer 2 networks today:
  > data centers,
  - backplane fabrics,

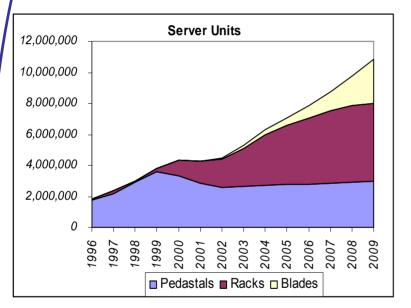
- single and multi-chassis interconnects,
- > computing clusters,
- storage networks.
- Network consolidation to provide operational and equipment cost benefits



# **Market Requirements**

#### Manoj Wadekar

#### **Datacenter : Blade Servers**



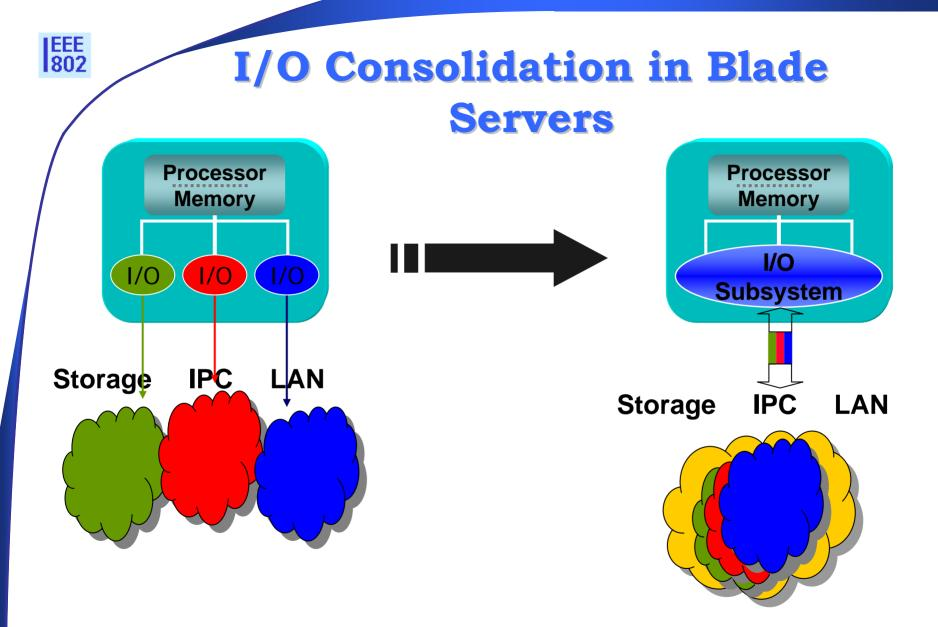
Source: IDC, 2005

EEE 802

> Blade Servers have three types of network traffic:

- LAN: Ethernet
- SAN: Fiber Channel
- IPC: Myrinet, Quadrics, Infiniband etc.
- Each traffic type may require dedicated interconnects:
  - Switches, IO Cards, cables and management
  - Different management tools
  - Significant future challenges:
    - > Cost, Power, Thermal etc.
    - Overall, high TCO

Scaling Multiple IO Fabrics within the blade system is a challenge!



I/O Consolidation reduces Capital Expense and Operational Expense



# **Storage Components Market**

- iSCSI adoption has been slow despite being more cost effective
- FC continues to be the dominant SAN technology
- F500 IT concerns include
  - Security

Performance -- Ethernet behaves poorly in congested environments, packet drops significant, adversely affects storage traffic

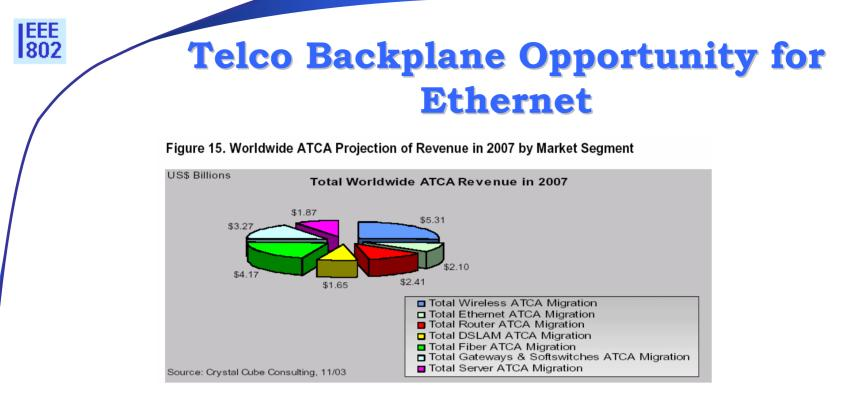
Improving Ethernet congestion management can accelerate iSCSI adoption – addresses IT perception & reality



# **Ethernet Opportunity for Clustering and IPC**

- Highest growth in the "Technical Capacity" Servers ~ 20% of High Performance Computing (HPC) market by 2007
  - Clusters built using low cost servers connected by a high performance, low latency fabric
- Users like the cost structure and availability of Ethernet
  - However latency and congestion management are key issues
- Myrinet and Quadrics based fabrics are being deployed to address this need
- Infiniband emerging as fabric of choice for clustering

Addressing latency and packet loss opens up the cluster market for Ethernet



- Ethernet is leading backplane choice for Telco
- However, Layer 2 enhancements are required to ensure no drop in the backplane
- Improving Ethernet congestion management capabilities can accelerate its adoption in the expanding ATCA (Advanced Telecom Computing Architecture) market



# **Datacenter Requirements**

> Address IT perceptions:

- "Ethernet not adequate for low latency apps"
- "Ethernet frame loss is inefficient for storage"

#### 802.3x does not help

- Reduces throughput
- Congestion spreading
- Increases latency jitter
- Improve Ethernet Congestion Management capabilities that will:
  - Reduce frame loss significantly
  - Reduce end-to-end latency and latency jitter
  - Achieve above without compromising throughput



# Backward Congestion Notification An Example of CM Mechanism

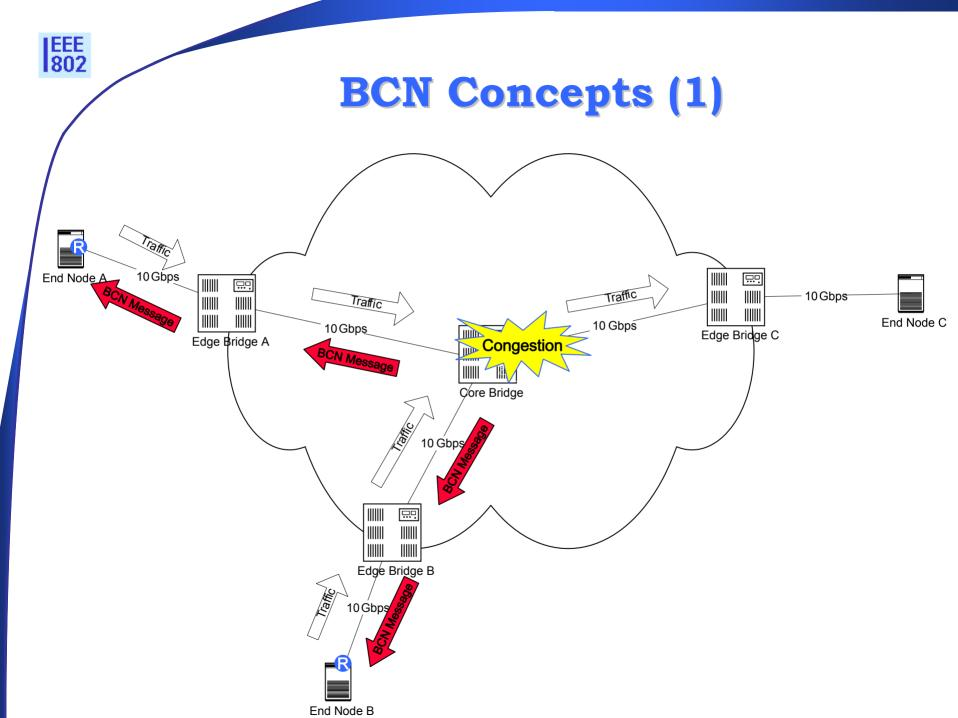
Davide Bergamasco (davide@cisco.com)

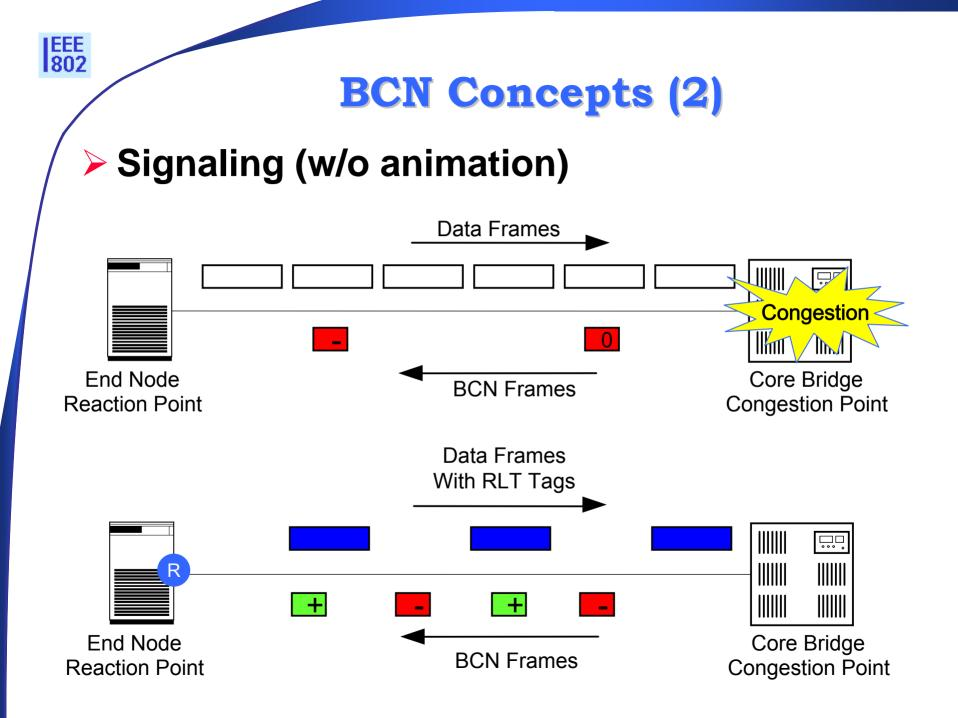
## What is BCN?

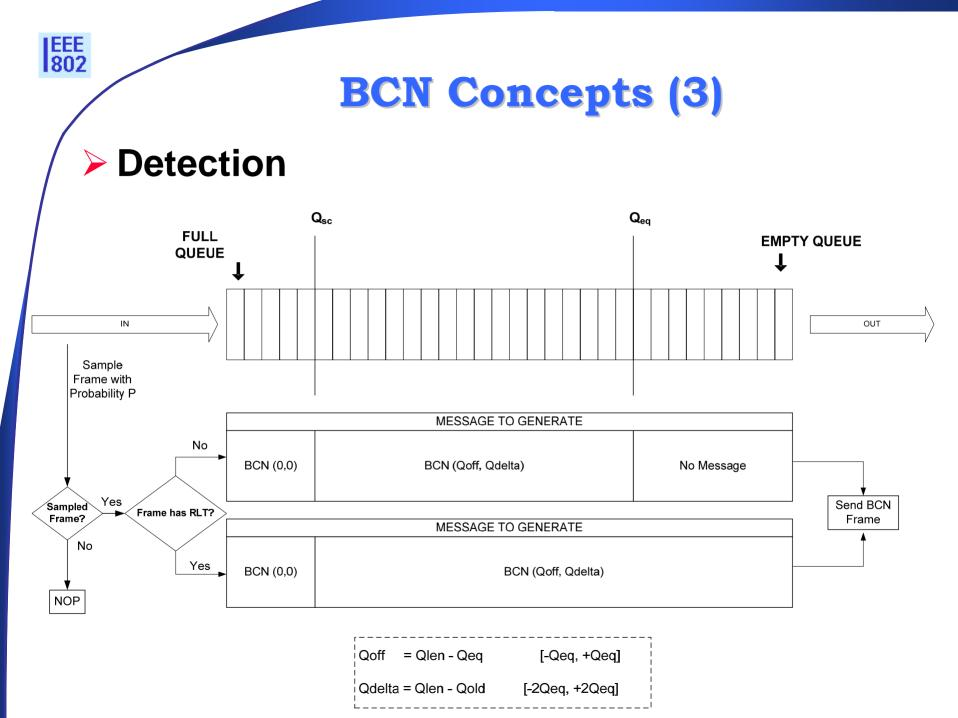
#### BCN is a Layer 2 Congestion Management Mechanism

Principles

- Push congestion from the core towards the edge of the network
- Use rate-limiters at the edge to "shape" flows causing congestion
- Control injection rate based on feedback coming from congestion points
- Inspired by TCP
  - AIMD rate control
    - TCP window increases linearly in absence of congestion
    - Decreases exponentially (gets halved) at every congestion indication (either implicit or explicit)
  - Self-Clocking Control loop (acknowledgements)







# **BCN Concepts (4)**

#### Detection

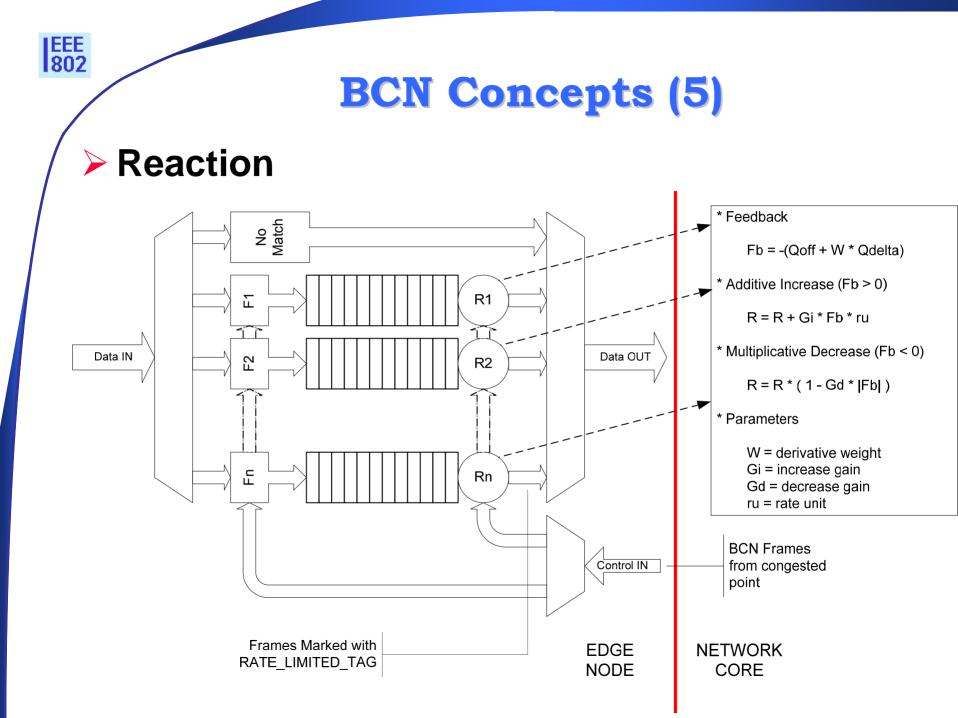
EEE 802

Performed by Congestion Points located in Bridges

Usually output [port, class] queues

#### Very simple

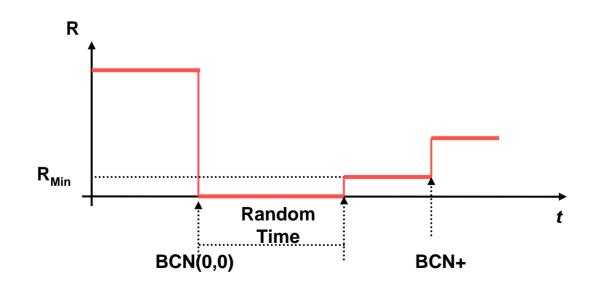
- Two thresholds
- Minimal state
- Machinery to generate BCN messages
- Parser to identify RLT tagged frames



# **BCN Concepts (6)**

#### Reaction

- BCN(0,0): Special feedback message
- Current rate R is set to 0
- Random timer [0, T<sub>Max</sub>]: when timer expires Current rate R is set to R<sub>Min</sub>



# **BCN Concepts (7)**

### Reaction

- Performed by Reaction Points located in End Nodes
- More complex
  - Traffic filters
  - Queues
  - Rate limiters
  - More state
- Arbitrary granularity
  - Example: SA/DA/PRI, DA/PRI, PRI, Entire link
- Automatic fall-back
  - ➢ When finer rate limiters are exhausted, aggregate flows in coarser rate limiters: Eg. SA/DA/PRI → DA/PRI



### Validation

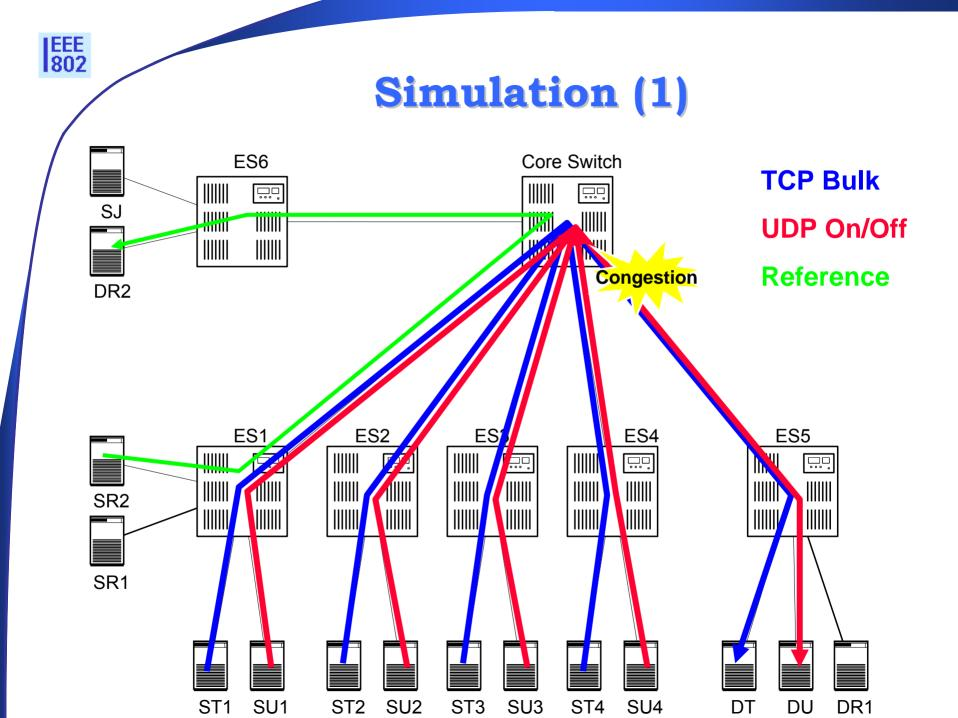
### BCN has been validated

#### Analytically

http://www.ieee802.org/1/files/public/docs2005/new-bergamasco-bcnseptember-interim-rev-final-0905.ppt

#### By Simulation

- <u>http://www.ieee802.org/1/files/public/docs2005/new-bergamascobackward-congestion-notification-0505.pdf</u>
- http://www.ieee802.org/1/files/public/docs2005/new-bergamasco-bcnjuly-plenary-0705.ppt
- http://www.ieee802.org/1/files/public/docs2006/new-cm-jain-bcn-v2simulation\_0306.pdf

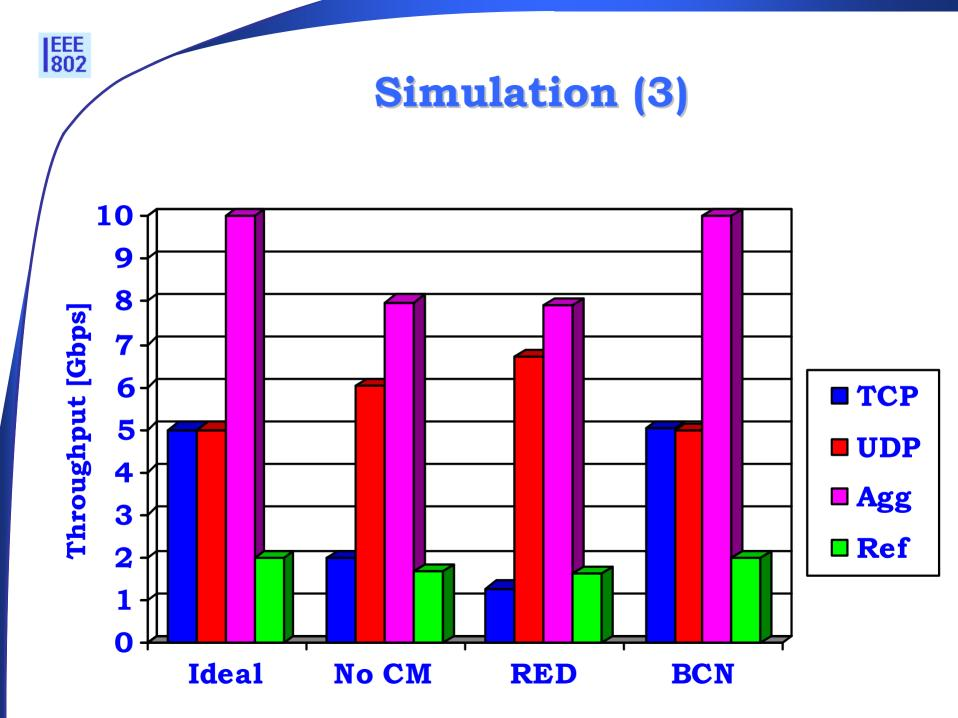


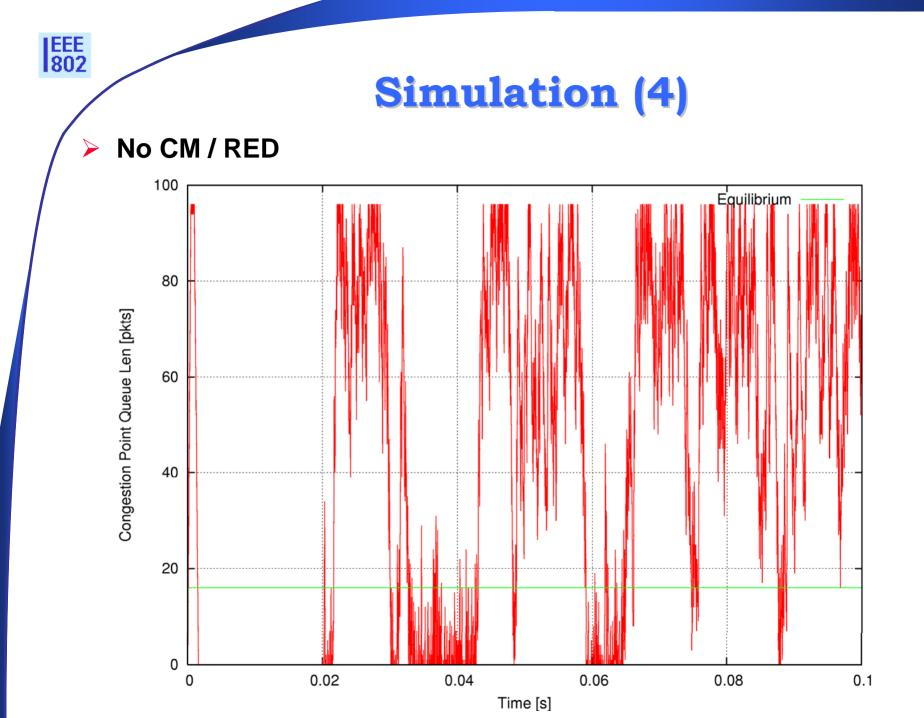
# Simulation (2)

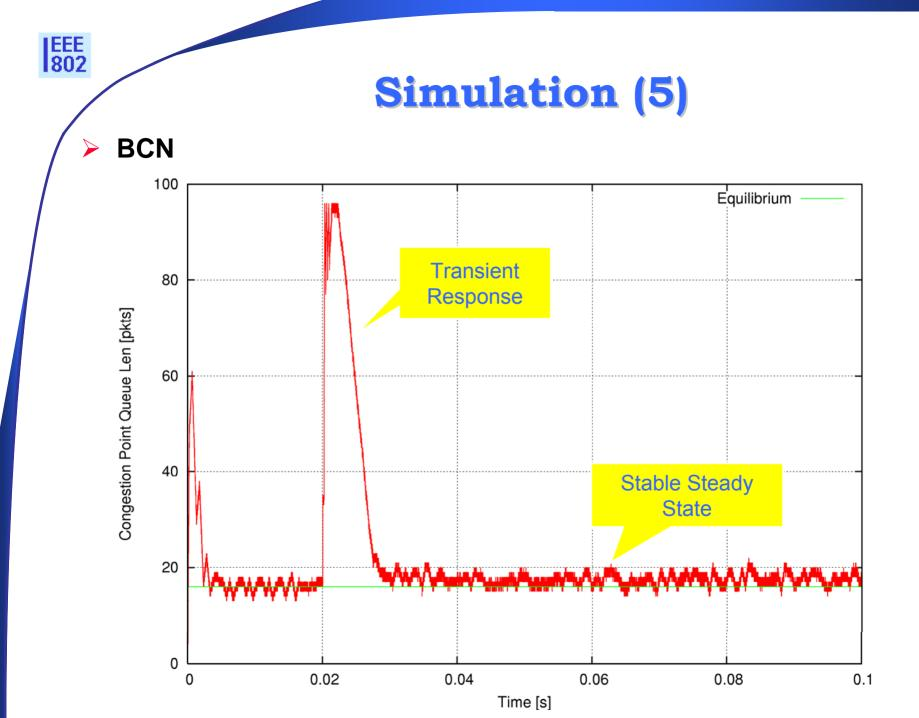
#### Short Range, High-Speed Datacenter-like Network

- Link Capacity = 10 Gbps
- Buffer Size = 150 KB
- > Switch latency = 1  $\mu$ s
- > Link Length = 100 m (.5  $\mu$  s propagation delay)
- Control loop

- Delay ~ 3 μs
- Parameters
  - ≻ W = 2
  - ≻ Gi = 16
  - ➤ Gd = 1/128
  - Ru = 1 Mbps
- Workload
  - 80% TCP + 20% UDP
    - ST1-ST4: 10 parallel connections transferring 1 MB each (t=0 ms)
    - SU1-SU4: variable length bursts with average offered load of 2 Gbps (t=10 ms)
    - SR2: same as above











#### BCN has a number of advantages ...

- Effectiveness
- L3/L4 Protocol Agnosticism
- Fairness
- Good protection of TCP flows in mixed TCP and UDP traffic scenarios
- Simple Detection Algorithm
  - Minimal per-queue state
  - No per-flow state
- ... and a some of disadvantages
  - Traffic overhead in reverse direction
  - Ideal behavior requires per-flow queuing
  - Flow duration >> network RTT

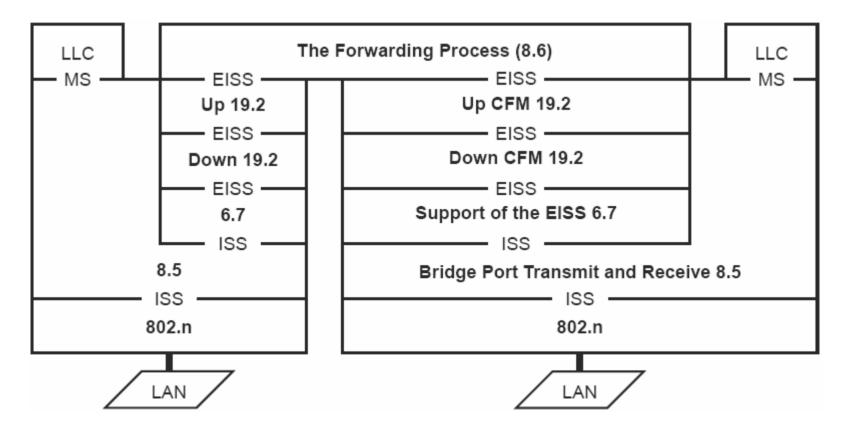


#### Norm Finn



# An 802.1Q VLAN-aware Bridge

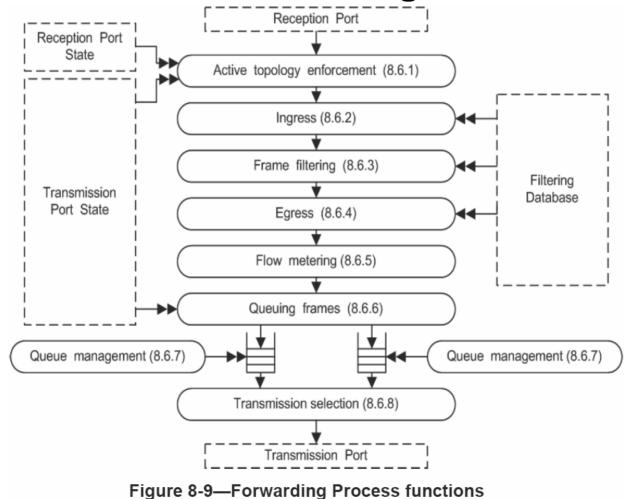
P802.1ag Connectivity Fault Management has affected the presentation, but not the meaning, of the 802.1Q Bridge "baggy pants".



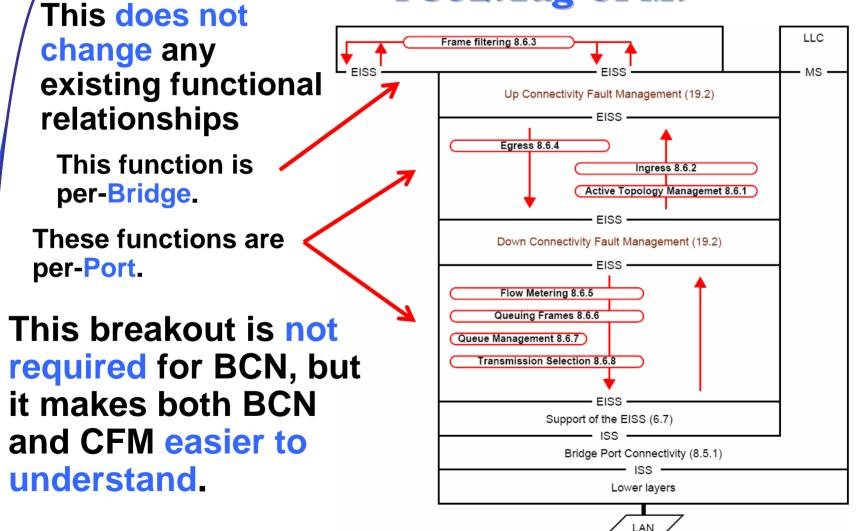


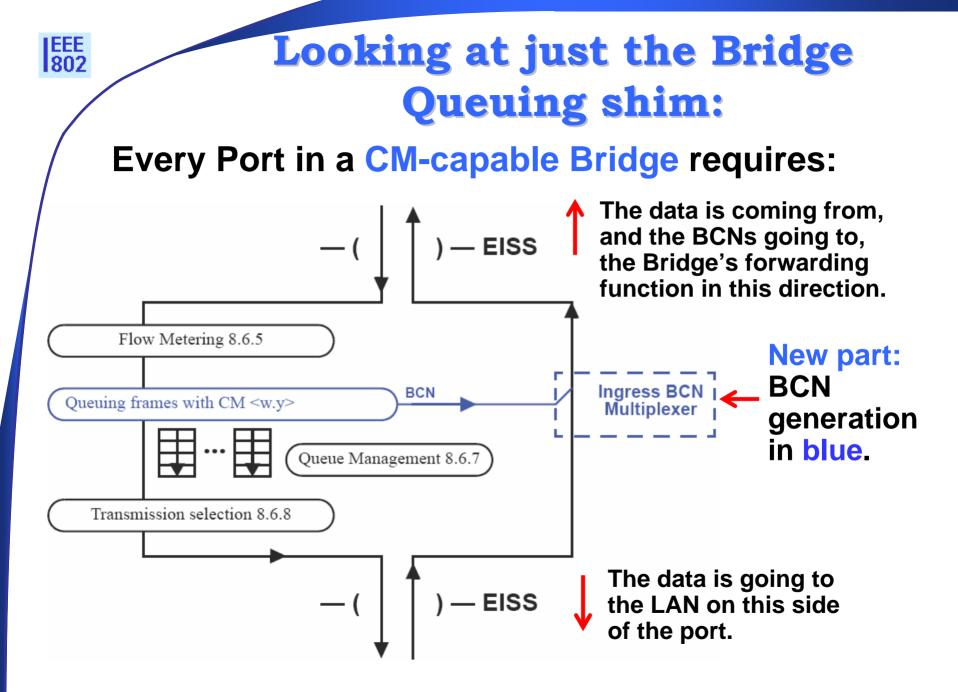
### IEEE Std. 802.1Q-2005

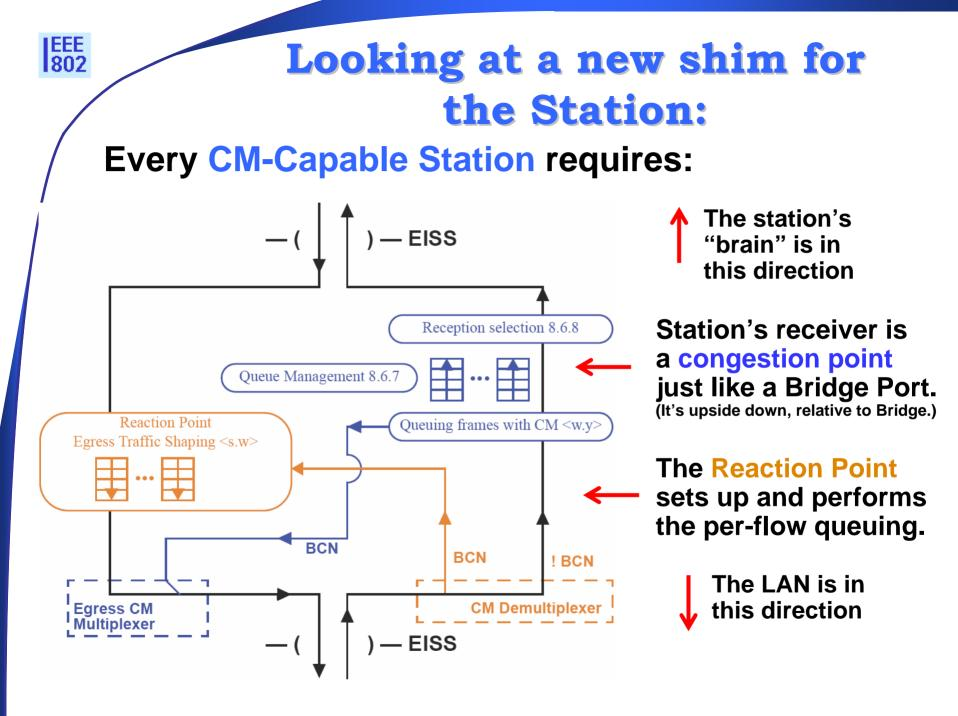
#### **Subclause 8.6 The Forwarding Process**



#### The Forwarding process has been exploded and shifted in Draft 6.1 of P802.1ag CFM.









# **Objectives under consideration**

Independent of upper layer protocol

- Compatible with TCP/IP based protocols
- Support bandwidth delay product of at least 1 Mbit, preferably 5 Mbit
- Coexistence of congestion managed and unmanaged traffic segregated by VLAN tag priority bits
- Full-duplex point-to-point links with a mix of link rates.

#### EEE 802

# **Objectives under consideration**

- Define messages, congestion point behavior, reaction point behavior and managed objects
- Confine protocol messages to domain of CN capable bridges and end stations
- Consider inclusion of discovery protocol (e.g. LLDP)
- Don't introduce new bridge transmission selection algorithms or rate controls
- Do not require per flow state or queuing in bridges



# **Additional references**

- Files
  - At http://www.ieee802.org/1/files/public/docs2006
  - > PAR
    - new-p802.1au-draft-par-0506-v1.pdf
  - 5 Criteria
    - New-p802.1au-draft-5c-0506-v1.doc
  - First draft of objectives
    - > New-cm-thaler-cn-objectives-draft-0506-01.pdf
  - Going forward, CN files will begin "au-"



# **Questions?**



# **Background slides**

### **PAR Scope**

EEE 802

> This standard specifies protocols, procedures and managed objects that support congestion management of long-lived data flows within network domains of limited bandwidth delay product. This is achieved by enabling bridges to signal congestion information to end stations capable of transmission rate limiting to avoid frame loss. This mechanism enables support for higher layer protocols that are highly loss or latency sensitive. VLAN tag encoded priority values are allocated to segregate frames subject to congestion control, allowing simultaneous support of both congestion controlled and other higher layer protocols. This standard does not specify communication or reception of congestion notification information to or from stations outside the congestion controlled domain or encapsulation of frames from those stations across the domain.



#### Purpose

Data center networks and backplane fabrics employ applications that depend on the delivery of data packets with a lower latency and much lower probability of packet loss than is typical of IEEE 802 VLAN bridged networks. This amendment will support the use of a single bridged local area network for these applications as well as traditional LAN applications.

#### **EEE** 802

### **Need and stakeholders**

- There is significant customer interest and market opportunity for Ethernet as a consolidated Layer 2 solution in high-speed short-range networks such as data centers, backplane fabrics, single and multichassis interconnects, computing clusters, and storage networks. These applications currently use Layer 2 networks that offer very low latency and controlled frame loss due to congestion. Use of a consolidated network will realize operational and equipment cost benefits.
- Developers and users of networking for data center and backplane Ethernet environments including networking IC developers, switch and NIC vendors, and users.